**PARTS TO YOUR DOOR®** 

# **REPAIR PARTS TRADE PRICE LIST**

#### **EFFECTIVE JUNE 1, 2023**





lex

Visit <u>www.PartsToYourDoor.com</u> for complete pricing for all products shown in PTYD Repair Parts Book R-23.

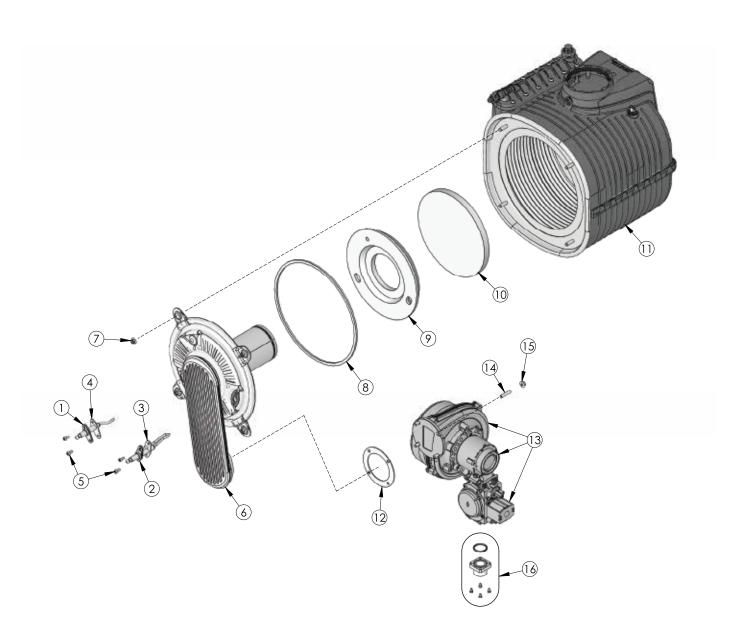
		Page No.
Miscellaneous:	Miscellaneous Parts & Boiler Accessories	3
Gas Boilers:	Peerless <sup>®</sup> Series PBC <sup>™</sup>	4 - 11
	Peerless <sup>®</sup> Pavilion <sup>®</sup>	
	Peerless <sup>®</sup> PureFire <sup>®</sup>	
		24 - 55
	Peerless <sup>®</sup> Series MI-e <sup>™</sup>	
	Peerless <sup>®</sup> Series PSCII <sup>™</sup>	62 - 65
	Peerless <sup>®</sup> Series 63 <sup>™</sup> / 64 <sup>™</sup> / 64-e <sup>™</sup>	
	Peerless <sup>®</sup> Series GM <sup>™</sup> /GM <sup>™</sup> -e-07	76 - 89
	Peerless <sup>®</sup> Series 211A <sup>™</sup>	90 - 95
Oil Boilers:	Peerless <sup>®</sup> Series WV-DV <sup>™</sup>	06 07
On Doners.	Peerless <sup>®</sup> Series WBV <sup>®</sup>	
	Peerless <sup>®</sup> Series EC <sup>™</sup>	
	Peerless <sup>®</sup> Series SC <sup>™</sup>	
	Peerless <sup>®</sup> Series CC <sup>™</sup>	
	Peerless <sup>®</sup> Series LC <sup>™</sup> / LCE <sup>™</sup>	
	Peerless <sup>®</sup> Series TCII <sup>™</sup>	
Domestic Water Units:	Peerless®PFW <sup>™</sup> Series	116 - 119
	Peerless <sup>®</sup> Partner <sup>®</sup> PV	120 - 121
	Peerless <sup>®</sup> Partner <sup>®</sup> PP	122 - 123
Abbreviation Key:	N/S – Not Shown; N/L – Not Listed;	
,	CF – Consult Factory; $\clubsuit$ - Optional	
Discontinued Models:	Please visit <u>www.PartsToYourDoor.com</u> for parts inforr discontinued Peerless <sup>®</sup> boiler models.	nation for

# Miscellaneous Parts & Boiler Accessories

	Description	Quantity Required	Stock Code
	Pyroseal 3# Tub	-	55726
	Rope Adhesive STA-PUT Spray	-	55485
	Nipple Sealer 1/2 Pt. 484 1/2 Pt. Can Thread Seal	-	7730
	Flue Collector Blanket Seal – 1/2 x 3/4 *** PRICE PER FOOT***	-	50866
	Silicone Tubing for Pressure Switch – 1/8" ID *** PRICE PER FOOT***	-	1053
	Silicone Tubing Tee Nylon Hose – 1/8" ID *** PRICE PER FOOT***	-	6176
	Tubing 1/4 OD (12 Foot Lengths, Sold by the Foot)	-	718
Standard	Safety Relief Valves (Water 30#)		
	3/4 (up to 535,000 BTU) – #SRV Conbraco 10-408-05	-	50501
	3/4 x 1 (up to 970,000 BTU) – #SRV Conbraco 10-614-05	-	51300
	1 x 1-1/4 (up to 1,570,000 BTU) – #SRV Conbraco 10-615-05	-	51301
	1-1/4 x 1-1/2 (up to 2,715,000 BTU) – #SRV Conbraco 10-616-05	-	51302
	1-1/2 x 2 (up to 3,696,000 BTU) – #SRV Conbraco 10-617-05	-	51303
	2 x 2-1/2 (up to 6,091,000 BTU) – #SRV Conbraco 10-618-05	-	51304
Standard	Safety Valves (Steam 1 5#)		
	3/4 (up to 407 lbsiHr.) – SV Conbraco-13-511-08	-	50510
	3/4 (up to 475 lbsiHr.) – SV Conbraco-13-211-08	-	50507
	1 (up to 643 lbs./Hr.) – SV Conbraco-1 3-202-08	-	50506
	1-1/4 x 1-1/2 (up to 1,200 lbsiHr.) – SV Conbraco-13-213-08	-	50508
	1-1/2 x 2 (up to 1,900 lbsiHr.) – SV Conbraco-13-214-08	-	50509
	2 (up to 2,500 lbsiHr.) – SV Conbraco-12-205-08	-	50503
	2-1/2 (up to 3,529 lbsiHr.) – SV Conbraco-12-206-08	-	50504
Temperat	ture Pressure Gage		
_	2-1/2 Round 0-75# – ENFM 16535 (1/4" npt.)	_	51324
	3-1/2 Round 0-75# – ENFM 41043 (1/4" npt.)	-	55737
	3-1/2 Round 0-150# – ENFM 144837 (1/4" npt.)	_	55846
Steam Ga	auge		
Ì	3-1/2 Round 30-30 – ENFM 144350	_	51769
	2-1/2 Round 30-30 (63/64)	_	51325
Gauge G	. ,		
	8-1/2 C-C – Conbraco-20-105-10	-	50513
Fiber Gla		I	
	1/4" Hi Temp Rope *** PRICE PER FOOT***		51209
	3/8" Hi Temp Rope *** PRICE PER FOOT***		51210
	1/2" Hi Temp Rope *** PRICE PER FOOT***		51211
	5/8" Hi Temp Rope *** PRICE PER FOOT***		55723







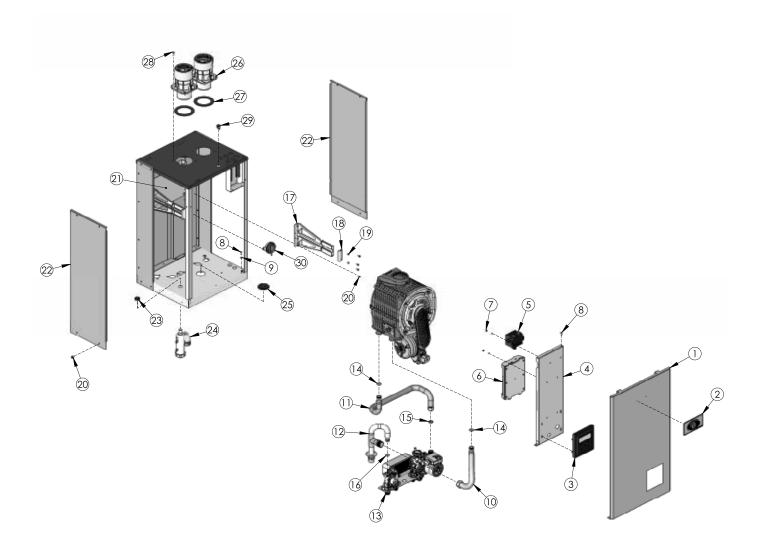


### Peerless<sup>®</sup> Series PBC<sup>™</sup> PBC-34, PBC-40, PBC-52

	Description	Quantity Required	Stock Code
1	Sensor Electrode KIT includes Gasket and Hardware	1	54836
2	Ignition Electrode KIT includes Gasket, Hardware, and Cable	1	54835
5	Screw M4 x 10MM For Electrodes Included in Items 1 and 2	2	-
6	Kit, Burner Door with Burner PBC-34/PBC-40, Consisting of Burner, Burner Door Ignitor,Flame Sensor , Hi Temp Limit	1	54795
7	M6 Flange Nut (Local Hardware Store)	4	-
8	Burner Door Gasket	1	54790
9	Burner Door Insulation	1	54791
10	Target Wall Insulation	1	54793
11	PBC-34/PBC-40 Isothermic Heat Exchanger, Consisting of Burner, Burner Door Ignitor, Flame Sensor, Thermal Fuse	1	98105
12	Blower Outlet Gasket	1	54122
	KIT NG NRV118 Blower, Gas Valve, Venturi w/ Harwdware PBC 34	1	54823
13	KIT LP NRV118 Blower, Gas Valve, Venturi w/ Hardware PBC 34 & 40	1	54824
	CTN Blower PBC-40 NG (Blower Only)	1	54857
N/S	HM 140 Mixer PBC-40 Natural Gas	1	54766
N/S	GB-ND 055 D01 Gas Valve PBC-40	1	54721
14	Set Screw M5 x 25MM (Local Hardware Store)	4	-
15	Nut M5 Flange (Local Hardware Store)	4	-
16	Flange 1/2" NPT with Hardware	1	54785
N/S	CONVERSION KIT LP PBC-34 - Other Sizes are not field convertible	-	54821
Harnes	ses		
N/S	All Sizes Safety Harness	1	PBC7004
N/S	All Sizes Water Sensors Harness	1	PBC7003
N/S	All Sizes Stepper Motor Harness	1	PBC7002
N/S	All Sizes Display Harness	1	PBC7009
N/S	All Sizes Blower Harness	1	PBC7008
N/S	PBC-34 Gas Valve Harness	1	PBC7007
N/S	PBC-40/52 Gas Valve Harness	1	PBC7001
N/S	All Sizes Ground Wire	1	PF7009
N/S	All Sizes Control & Sensor Harness	1	PBC7006
N/S	All Sizes Power Harness	1	PBC7005
N/S	All Sizes Ignition Cable	1	PBC7012







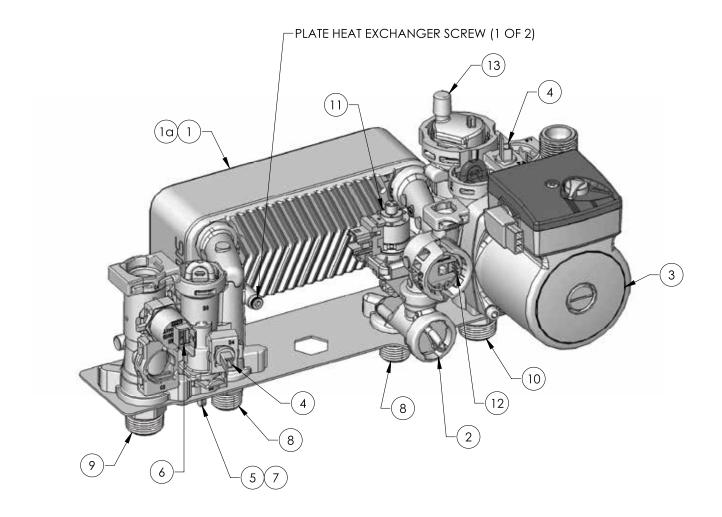


### Peerless<sup>®</sup> Series PBC<sup>™</sup> PBC-34, PBC-40, PBC-52

	Description	Quantity Required	Stock Code
1	PBC Front Panel	1	PBC6000
2	Logo Plate	1	9372
3	900LB Display Board	1	5954
4	Electrical Panel	1	PBC6004
5	Carlin 4180002F External Spark Generator	1	54758
6	975 MN Boiler Control PBC-34, PBC-40, PBC-52	1	54899
7	Nut #8-32 (Local Hardware Store)	6	-
8	Clevis Pin 3/16" x 1" (Local hardware store)	2	-
9	Retaining Pin Cotter 1" (Local hardware store)	2	-
10	1" Supply Flex line with HX Fitting	1	5957
11	PBC-34/40 Return Piping	1	54762
11	PBC-52 Return Piping	1	54763
12	Supply Manifold	1	54764
13	Combination Hydronic Block	1	54747
14	O-Ring 20 MM for Heat Exchanger	2	5525
15	O-Ring CHB Return - Square #116	3	5909
16	O-Ring CHB Supply	1	5910
47	Heat Exchanger Rail - PBC-34/PBC-40	2	54725
17	Heat Exchanger Rail - PBC-52	2	54726
18	Heat Exchanger Retention Clamp	2	54723
19	Screw M4 X 6MM (Local hardware Store)	6	_
20	Screw #10-24 x 1/2" Self Tapping (Local Hardware Store)	27	_
21	Heat Exchanger Mount PBC-34/PBC-40	1	PBC2010
	Side Panel - PBC34/PBC-40	2	PBC6001
22	Side Panel - PBC-52	2	PBC6001-1
23	Plastic Locknut 3/4"	1	5863
24	Condensate Trap 96	1	54753
25	Sealing Grommet 1/2" Pipe	1	5526
26	Vent Adapter 3-in-1	2	54751
27	EDPM Foam Vent Gasket	2	TBD
28	Screw #10 x 3/4" Sheet metal - Pan Head philips (Local Hardware Store)	8	_
29	Switch Round Rocker OSLO	1	6050
30	Pressure Switch Cleveland 3.5 W.C.	1	54765
N/S	Condensate Hose Assembly with Trap	1	5950
N/S	2" Vent Kit, Sidewall PVC	1	54837
N/S	2" Vent Kit, Vertical PVC	1	54838
N/S	KIT PBC LWCO Manual Reset	1	54839
N/S	Flue Sensor	1	54749
N/S	Supply Sensor	1	54750
N/S	Thermal Fuse, if Open Replace HX Assembly		
N/S	Conversition Kit to LP PBC-34 ONLY	-	54821







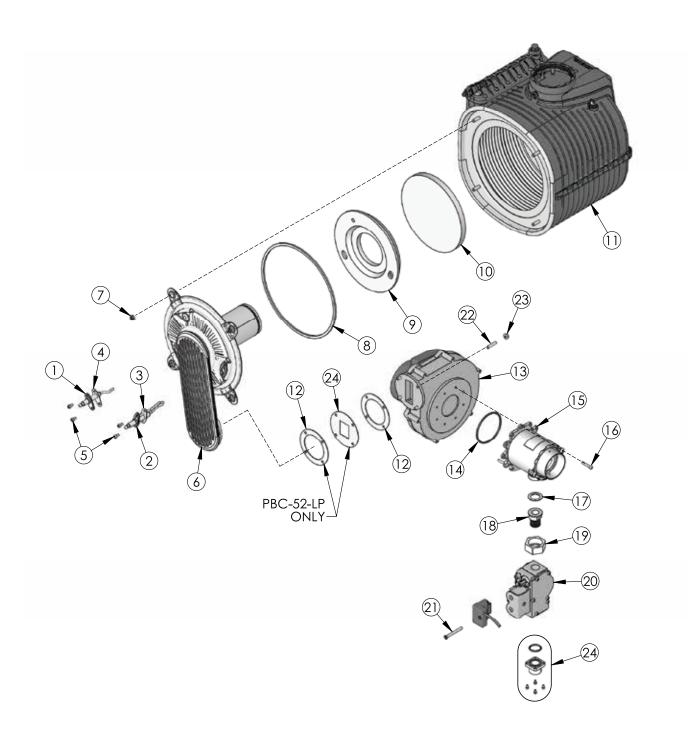


### Peerless<sup>®</sup> Series PBC<sup>™</sup> PBC-34, PBC-40, PBC-52

	Description	Quantity Required	Stock Code
1	Plate Heat Exchanger- 24 Plate (w/ Gaskets and Screws) ** Reference Only	1	54798
1a	Plate Heat Exhanger Gaskets	4	54799
2	Flow Restrictor 18L w/ Screen	1	54800
3	Basic Pump Cartridge UPS15-78, Motor & Cartridge	1	54801
4	Sensor, NTC 10 kΩ- Return And DHW Sensor (With Clip)	1	54802
5	Spare Fillling Valve Short (With Clip)	1	54803
6	Pressure Sensor With Clip	1	54804
7	Non Return Valve	1	54805
8	DHW Water Connection – 1/2" NPT (Inlet and Outlet) (w / O-Ring)	1	54806
9	Central Heat Supply Connection – 3/4" NPT (w / O-Ring) ** Reference Only	1	54807
10	Central Heat Return Connection – 3/4" NPT (w / O-Ring)	1	54808
11	3-Way Valve Stepper Motor ** Reference Only	1	54809
12	Spare Flow Sensor, Honeywell w/ Impeller	1	54810
13	Air Venter Complete	1	54812
N/S	Drain Screw w / O-Ring ** Reference Only	1	54813
N/S	Supply Manifold Clip & Oring Set ** Reference Only	1	54811
N/S	Outdoor Sensor	1	54112
CF	Consult Factory ** Reference Only	-	-









## Peerless<sup>®</sup> Series PBC<sup>™</sup> PBC-34, PBC-40, PBC-52

	Description	Quantity Required	Stock Code
1	Sensor Electrode KIT includes Gasket and Hardware	1	54836
2	Ignition Electrode KIT includes Gasket, Hardware, and Cable	1	54835
5	Screw M4 x 10MM For Electrodes Included in Item 1 and 2	2	-
	Burner Door with Burner PBC-34/40	1	54795
6	Burner Door with Burner PBC-52	1	54796
	Burner Door with Burner PBC-52-LP	1	54850
7	M6 Flange Nut (Local Hardware Store)	4	6505
8	Burner Door Gasket	1	54790
9	Burner Door Insulation	1	54791
10	Target Wall Insulation	1	54793
11	PBC-34/40 Isothermic Heat Exchanger, Consisting of Burner, Burner Door Ignitor, Flame Sensor, Thermal Fuse	1	98105
11	PBC-52 Isothermic Heat Exchanger, Consisting of Burner, Burner Door Ignitor, Flame Sensor, Thermal Fuse	1	98106
12	Blower Outlet Gasket (PBC 52-LP, Qty. 2)	1	54122
13	RG-148 Blower 130W PBC-52 NG & LP	1	54720
14	O-Ring Venturi to Blower	1	5911
	HM 140 Mixer PBC-40 Natural Gas	1	54766
15	HM 140 Mixer PBC-52 Natural Gas	1	54768
	HM 140 Mixer PBC-52 LP Gas	1	54844
16	Screw 4MM x 10MM Pan Head Phillips (Local Hardware Store)	3	54784
17	Gas Valve Adapter Gasket	1	54783
18	Gas Valve Adapter - Body	1	54770
19	Gas Valve Adapter Nut	1	54771
20	GB-ND 055 D01 Gas Valve PBC-52	1	54721
21	Screw M4X 30 MM Philips	1	54125
22	Set Screw M5 x 25 MM (Local Hardware Store)	4	54774
23	Nut M5 Flange (Local Hardware Store)	4	54775
24	Flange 1/2" NPT with Hardware	1	54785
24	Fan Restrictor plate (PBC-52 LP Only)	1	54843

**Blank Page** 



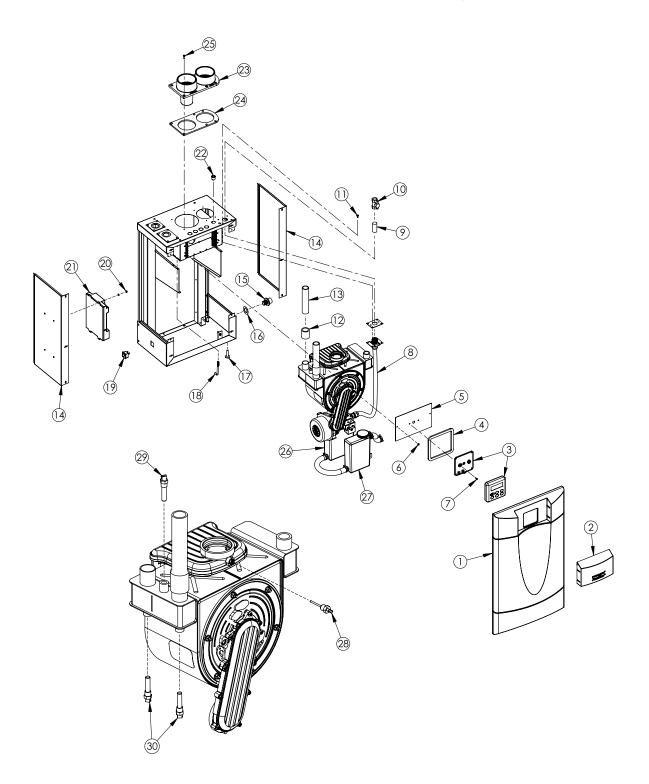
Peerless® PAVILION®



Please visit www.PartsToYourDoor.com for complete parts information for the Pavilion® Series, including the Series PR<sup>™</sup> and Series UT<sup>™</sup> Tankless Water Heaters and the Series PV<sup>™</sup> Residential Combination Boiler. PavilionTankless.com.







PF-50, PF-80, PF-110 & PF-140

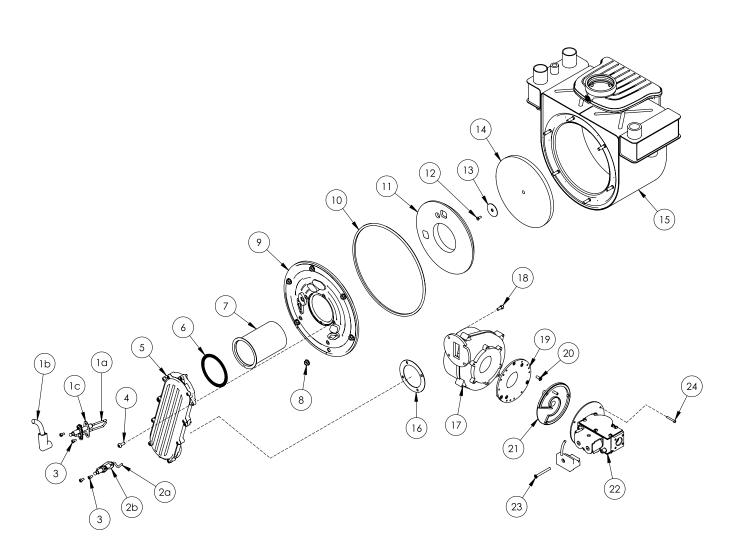


Peerless<sup>®</sup> PUREFIRE<sup>®</sup> PF-50, PF-80, PF-110 & PF-140

	Description	Quantity Required	Stock Code
1	Front Door Panel with Ball Studs	1	54168
2	Control Lens	1	54167
3	Display Module, 852RC 4 Wire, PF 50-399, See kit item 21	1	-
4	Display Bracket Gasket	1	54153
5	Bracket for Display Module	1	PF2007-1
6	Hex Nut, #6-32 with Lockwasher, (Local Hdwr Supply)	2	-
7	Screw, #6-32 x 1/2" LG Phillips Head, (Local Hdwr Supply)	2	-
8	Flexible Gas Line – 1/2" (includes gasket and hardware)	1	54203
N/L	Gasket for Gas Line (Obsolete)	-	-
9	Nipple, 1/2 " NPT x Close, (Local Hdwr Supply)	1	-
10	Manual Shut-off Valve, 1/2" NPT, (Local Hdwr Supply)	1	54130
11	Screw, #10 x 1/2" Long Hex. Hd., (Local Hdwr Supply)	2	-
12	Coupling, 1" NPT Brass (Local Hdwr Supply)	2	5534
13	Nipple, 1" NPT x 6" Long Brass, (Local Hdwr Supply)	2	-
14	Jacket Side Panels – PF-50, PF-80	1	54173
	Jacket Side Panels – PF-110, PF-140	1	54192
15	Bulk Head Fitting for Condensate Connection	1	54140
16	Gasket for Bulk Head Fitting	1	54134
17	Leg Leveler	4	5429
18	Hook Bolt	2	5451
19	Convenience Outlet, (Local Hdwr Supply)	1	54136
20	Hex. Nut, #8-32 with Lockwasher, (Local Hdwr Supply)	4	51573
	Display Module & Control Module Kit, 852MN – PF-50 Revision 1 & 2	1	54709
21	Display Module & Control Module Kit, 852MN – PF-80 Revision 1 & 2	1	54710
21	Display Module & Control Module Kit, 852MN – PF-110 Revision 1 & 2	1	54711
	Display Module & Control Module Kit, 852MN – PF-140 Revision 1 & 2	1	54712
22	Switch, Round Toggle, 120 VAC, On/Off Switch	1	6050
23	Vent / Air Inlet Adapter, 3"	1	54135
24	Gasket, Vent Adapter, 3"	1	54133
25	Screw, #10 x 5/8" Long Phil. Pan Head Type A Zinc, (Local Hdwr Supply)	6	-
26	Condensate Receiver Kit, w/ hardware & tubing	1	54205
27	Condensate Neutralizer Kit, w/ hardware & tubing	1	54204
28	Flue Sensor, 12kOhm Tasseron TSDZ0B1 (Stack Sensor)	1	54111
29, 30	Kit Supply Sensor/Switch, 12kOhm Tasseron, ( units Prior to 10/2010)	1	54299
29	Hi Limit Switch Tasseron TSDS950	1	54419
30	Supply/Return Sensor, 12kOhm Tasseron TSD00BS (Thermistor)	2	54418
N/S	Wiring Harness, Power (Right (10) Terminal Block) 120 Volt	1	PF7002
N/S	Wiring Harness, Control (Left (10) Terminal Block) - Obsolete, use PF7123 & PF7124	-	-
N/S	Wiring Harness Control	1	PF7123
N/S	Wiring Harness, Gas Valve, Flame Sensor, Limit	1	PF7124
N/S	Wiring Harness, Blower	1	PF7005
N/S	Wiring Harness, Ground Wire, Igniter	1	PF7009
N/S	Push-on Terminal Block (for Field Wiring Connections)	2	5450
N/S	30 Lbs. Relief Valve Standard	1	50664
N/S	50 Lbs. Relief Valve Optional,	1	51029
N/S	80 Lbs. Relief Valve Optional, (Local Hdwr Supply)	1	51030
N/S	125 Lbs. Relief Valve Optional, (Local Hdwr Supply)	1	54274
N/S	150 Lbs. Relief ValveOptional, (Local Hdwr Supply)	1	54471
N/S	Harness PF50/140 Split Sensor / Limit Adapter, PF-50 - 140	1	54420
N/S	Harness PF50/140 Split Sensor / Limit Adapter & Temp. Limit Sw. PF-200 - 399	1	54421
N/S	Outdoor Sensor, 12kOhm, Optional Tasseron TSA00B4	1	54112
N/S	DHW Sensor, Optional ( PP Partner) 12kOhm Tasseron TSK1 0BH	1	54157
N/S	DHW Sensor, Optional ( PT Partner) 12kOhm Tasseron TSK10B7	1	54478
N/S	DHW Sensor, Optional (Amtrol) 12kOhm Tasseron TSK10B7	1	54158
N/S	System Sensor, 12kOhm Tasseron TSA00BC	1	54156







PF-50, PF-80, PF-110 & PF-140



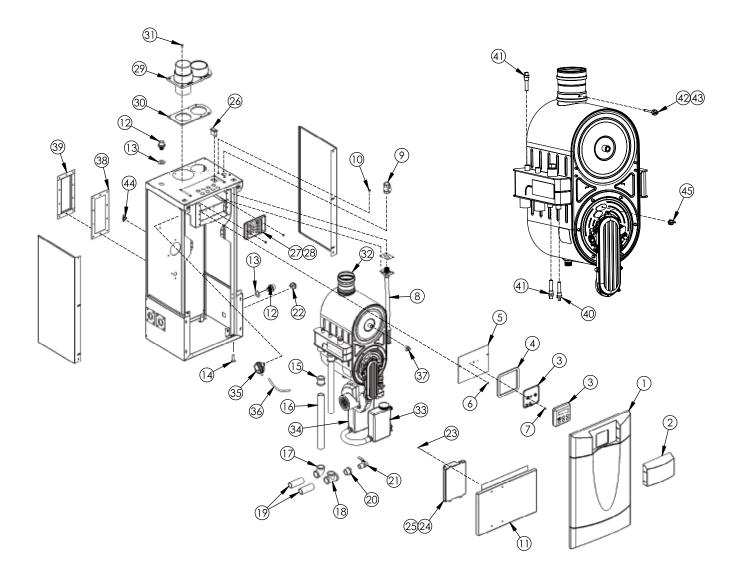
#### **Peerless® PUREFIRE®** PF-50, PF-80, PF-110 & PF-140

	Description	Quantity Required	Stock Code
1	Kit Igniter, Gasket and Cable w/ Hardware, PF50/80/110/140	1	54246
2	Flame Sensor w/ Gasket & Hardware, PF50/80/110/140	1	54247
3	Screw, M4 x 8mm, (Local Hew Supply)	4	-
4	Screw, M5.5 x 14mm, (Local Hew Supply)	5	-
5	Premix Channel, Air Inlet, PF 50, 80, 110, & 140	1	54182
6	Gasket, Chanell to Burner	1	54186
	Burner – PF50	1	54174
	Burner – PF80	1	54175
7	Burner – PF110	1	54176
	Burner – PF140	1	54177
8	Nut, M6, 10MM Hex, (Local Hdwr Supply)	6	_
9	Burner Mounting Plate only w/ Rope Seal	1	6508
9a	Burner Mounting Plate Kit PUREFIRE, Includes 8, 9, and 11	1	54183
10	Gasket, Rubber	1	54187
11	Insulation, Combustion Chamber Cover Plate	1	54255
N/A	Rope Seal, Must order item #9	1	-
12	M4 X 8 MM SS Screw Target Wall, (Local Hdwr Supply)	1	-
13	Washer, M4, (Local Hdwr Supply)	1	-
14	Insulation, Target Wall	1	54185
	Heat Exchanger – PF-50 (For Credit Referance Only)	1	5410
15	Heat Exchanger – PF-80 (For Credit Referance Only)	1	5411
	Heat Exchanger – PF-110 (For Credit Referance Only)	1	5412
	Heat Exchanger – PF-140 (For Credit Referance Only)	1	5413
16	Gasket, Blower to Channel	1	54122
	Blower - PF-50, PF-80 (Inducer)	1	54189
17	Blower – PF-110 (Inducer)	1	54190
	Blower – PF-140 (Inducer)	1	54191
18	M5-0.80 X 12MM Screw, (Local Hardware Supply)	4	_
19	Blower Adapter Plate	1	5421
20	M4 x 10mm Screw, (Local Hew Supply)	3	-
	Swirl Plate – PF-50, Blue	1	5515
24	Swirl Plate – PF-80, Black	1	5514
21	Swirl Plate – PF-1 10, White	1	5516
	Swirl Plate – PF-140, Red	1	5517

	Description	Quantity Required	Stock Code
	Gas Valve – PF-50, w/ Mtg. Flange, Swirl Plate & Screws	1	54178
22	Gas Valve – PF-80, w/ Mtg. Flange, Swirl Plate & Screws	1	54179
22	Gas Valve – PF-1 10, w/ Mtg. Flange, Swirl Plate & Screws	1	54180
	Gas Valve – PF-140, w/ Mtg. Flange, Swirl Plate & Screws	1	54181
23	Rectifier Cap Screw, M4 x 30mm, (Local Hew Supply)	1	_
24	Screw, M4 x 20mm, PF50/80/110 (Local Hew Supply)	4	_
24	Screw, M4 x 25mm,PF140 (Local Hew Supply)	4	_
V	ent Termination Kits		
N/S	3" Vent Per Stainless Steel Screen	1	54196
N/S	PVC 3" P400-030 Tee	1	54151
N/S	PVC 3" P100-030 Coupling	1	54152
Ρ	oly-Propylene Venting		
N/S	80/125mm White Concentric Sidewall Vent kit – Includes Concentric Vent Termination, Outer Wall Bracket, Inner Wall Bracket with Securing Tab and Screws	_	54396
N/S	100/150mm White Concentric Sidewall Vent kit – Includes Concentric Vent Termination, Outer Wall Bracket, Inner Wall Bracket with Securing Tab and Screws	_	54499
N/S	3", 80/125mm White, Black Concentric Vertical Termination	-	54500
N/S	4", 100/150mm White, Black Concentric Vertical Termination	_	54501
N/S	3", 80/1 00 White Concentric 90 Degree Elbow with Locking Band	_	54085
N/S	4", 100/150 White Concentric 90 Degree Elbow with Locking Band	-	54435
Μ	liscellaneous		
N/S	Large Clamp Hose	3	54276
N/S	Small Clamp Hose	3	54139
N/S	Condensate Neutralizer	1	54121
N/S	Control Board Fuse 5 X 20MM 3.15 AMP 250V	1	5650
N/S	Convenience Outlet, (Local Hdwr Supply)	1	54136
N/S	Switch Condensate Float w/ Cap Switch	1	54137
N/S	Condensate Collector	1	54120
N/S	Wall Mounting Kit, (inch PF-50 PF-140)	1	5636
N/S	Conversion Kit (Nat. to LP/LP to Nat.), Contained in Boiler Envelope Assembly	1	54194
N/S	Condensate Neutralizer 1 lb Bag	1	54159







PF-200, PF-210, PF-300 & PF-399

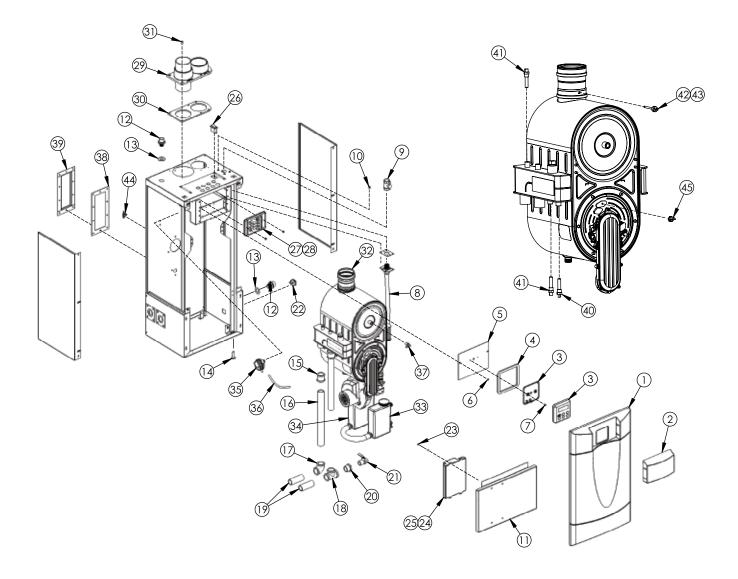




	Description	Quantity Required	Stock Code
1	Panel, Jacket Front Door, with Ball Studs	1	54256
2	Lens for Jacket Front Door	1	54167
2	Display Module, 852RC 4 Wire, PF-50-399, See Item 24	1	-
4	Gasket for Display Bracket	1	54153
5	Bracket for Display Module	1	PF2007-1
6	Hex Nut, #6-32 with Lock washer, (Local Hdwr Supply)	2	-
7	Screw, #6-32 x 1/2" LG Phillips Head, (Local Hdwr Supply)	2	-
8	Flexible Gas Line – 3/4" – PF-210 Low Pressure Kit	1	54497
0	Flexible Gas Line – 3/4" – PF-399	1	54262
N/L	Gasket for Gas Line	1	-
9	Manual Shut-off Valve, 3/4" NPT , Full Port	1	54142
10	Screw, #10 x 1/2" LG Hex. Hd., (Local Hdwr Supply)	1	51805
11	Jacket, Lower Front Panel	2	PF6051
12	Bulk Head Fitting for Condensate Hose	1	54140
N/L	Jacket Side Panel – PF-210	1	54244
IN/L	Jacket Side Panel – PF-399	1	54245
13	Gasket for Bulk Head Fitting	1	54134
14	Leg Leveler	4	93867
15	Coupling, 1" NPT Brass, (Local Hdwr Supply) – PF-200- 210	2	5534
15	Coupling, 1-1/2" NPT Brass, (Local Hdwr Supply) – PF-300-399	2	5551
16	Nipple, 1" NPT x 14" LG Brass , (Local Hdwr Supply) – PF-200- 210	2	5557
10	Nipple, 1-1/2" NPT x 14" LG Brass, (Local Hdwr Supply) – PF-300-399	2	5550
17	Elbow, 1" NPT Brass, (Local Hdwr Supply) – PF-200- 210	1	5558
17	Elbow, 1-1/2" NPT Brass, (Local Hdwr Supply) – PF-300-399	1	5553
18	Tee, 1" NPT Brass, (Local Hdwr Supply) – PF-200- 210	1	5537
10	Tee, 1-1/2" NPT Brass, (Local Hdwr Supply) – PF-300-399	1	5554
19	Nipple, 1" NPT x 3" Brass, (Local Hdwr Supply) – PF-200- 210	2	5559
19	Nipple, 1-1/2" NPT x 3" Brass, (Local Hdwr Supply) – PF-300-399	2	5552
20	Reducing Bushing, 1" x 3/4" NPT Brass, (Local Hdwr Supply) – PF-200- 210	1	-
20	Reducing Bushing, 1-1/2" x 3/4" NPT Brass, (Local Hdwr Supply) – PF-300-399	1	-
21	Shut-off Valve, 3/4" NPT Brass, (Local Hdwr Supply)	1	50764
N/L	Nipple, 3/4" NPT x 16" LG Brass, Replaced by 3/4 plug (BRS)	1	-
22	Convenience Outlet, (Local Hdwr Supply)	1	_
23	Hex. Nut, #8-32 with Lockwasher, (Local Hdwr Supply)	4	_
	Display Module & Control Module Kit, 852MN – PF-200	1	54713
24	Display Module & Control Module Kit, 852MN – PF-210	1	54714
24	Display Module & Control Module Kit, 852MN – PF-300	1	54715
	Display Module & Control Module Kit, 852MN – PF-399	1	54716
25	3.15A. 250V 5x20mm Slow-Blow Glass Fuse for Control Board	1	5650
26	Rocker Switch (20A, 120 VAC, On/Off Switch)	1	5701
27, 28	Pump Isolation Relay Module Kit , Includes harness	1	54610
N/S	10-Amp 125V 5x20mm Slow Blow Fuse, (Local Hdwr Supply)	4	-
N/S	Water Flow/Switch Sensor	1	29017







PF-200, PF-210, PF-300 & PF-399

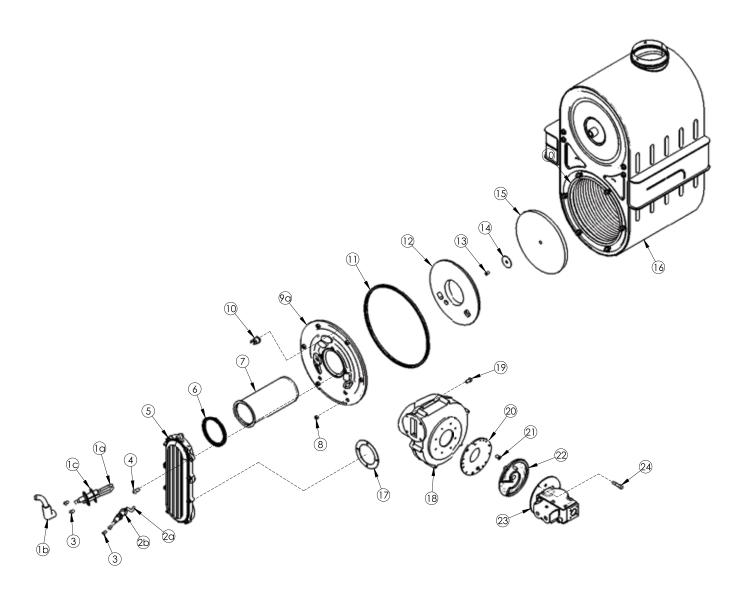




	Description	Quantity Required	Stock Code
29	Vent / Air Stub Adapter, 3" – PF-210	1	54293
29	Vent / Air Stub Adapter, 4" – PF-399	1	54294
20	Gasket, Vent Adapter, 3" – PF-50/210	1	54133
30	Gasket, Vent Adapter, 4" – PF-399	1	54217
31	Screw, #10 x 3/4" LG Phillips Pan Hd. Type A Zinc, (Local Hdwr Supply)	6	-
20	Heat Exchanger Outlet Collar, 3" – PF-210	1	5531
32	Heat Exchanger Outlet Collar, 4" – PF-399	1	5532
N/O	Vent Stub, 3" – PF-210, (Earlier Models, Obsolete, 7/11)	1	54221
N/S	Vent Stub, 4" – PF-399, (Earlier Modles, Obsolete, 7/11)	1	54220
33	Condensate Neutralizer Assembly	1	54204
34	Condensate Receiver Assembly	1	54259
35	Blocked Vent, Pressure Switch Kit includes items 36 & 37	1	54260
36	1/4" ID Tubing x 12" Long, (Local Hdwr Supply)	1	-
37	90° Barbed Elbow Polyethylene Adapter Fitting,1/4 NPT X 1/4 Barb	1	5698
38	Gasket for Thermal Temperature	1	-
39	Cover Plate for Thermal Temperature Limit	1	PF2021
N/S	Revised Kit Supply Sensor/Switch, 12kOhm Tasseron Kit, (units prior to 10/2010)	1	54350
40	Hi Limit Switch Tasseron TSDS950	1	54419
41	Supply/Return Sensor, 12kOhm Tasseron TSD00BS	2	54418
42	Grommet for Flue Sensor	1	54291
43	Flue Sensor, 12kOhm Tasseron TSDZ0B0	1	54209
44	Thermal Temperature Limit, 605 F	1	54475
45	Thermal Door Temperature Limit, TK32-14	1	50045
N/S	Wiring Harness, Power (Right Terminal Block) used w/ 4 pole relay 120 Volt	1	54629
N/S	Wiring Harness, Control (Left Terminal Block) 24 Volt	1	PF7021
N/S	Wining Harness, Gas Valve & Flame Sensor	1	PF7023
N/S	Wiring Harness, limit curcuit, Pink Wires	1	PF7125
N/S	Wiring Harness, Ground Wire	1	PF7024
N/S	Push-on Terminal Block (Field Wiring) 10-pole	2	5450
N/S	Push-on Terminal Block (Field Wiring) 6-pole	2	5547
N/S	30 Lbs. Relief Valve Standard, (Local Hdwr Supply)	1	50664
N/S	50 Lbs. Relief Valve Optional, (Local Hdwr Supply)	1	51029
N/S	80 Lbs. Relief Valve Optional, (Local Hdwr Supply)	1	51029
N/S	125 Lbs. Relief Valve Optional, (Local Hdwr Supply)	1	54274
N/S	150 Lbs. Relief Valve Optional, (Local Hdwr Supply)	1	54471
N/S		1	54421
N/S	Harness PF210/399 Split Sensor / Limit Adapter DHW Sensor, Optional (PP Partner) 12kOhm Tasseron TSK1 0BH	1	54421
N/S	DHW Sensor, Optional (PF Partner) 12kOhm Tasseron TSK10BH	1	54478
N/S	DHW Sensor, Optional (Amtrol) 12kOhm Tasseron TSK10B7	1	54158
N/S		1	
N/S	System Sensor, 12kOhm Tasseron TSA00BC Outdoor Sensor, 12kOhm Tasseron TSA00B4	1	54156
	,	I	54112
Optiona		4	E4074
N/S	PFA-1 Interface Board Kit Consisting of the below items: Adapter Interface Board PFA-1 ARGUS 852IF-3R-0	1	54271
N/S	· · ·	1	54270
N/S	Low Voltage Stub Harness	1	PF7027
N/S	Line Voltage Stub Harness	1	PF7028
N/S	Analog Input Stub Harness (Rev 0 & 1) Obs 4/10	1	PF7031
N/S	ModBus Stub Harness	1	PF7030
Miscella			<b>54040</b>
N/S	4" 304 Stainless Steel Vent Screen	2	54213
N/S	320°F 0-75# 2-1/2 Round Gauge, Howe	1	51324
N/S	Stand (PureFire)	1	91400
N/S	Conversion Kit PF-200 to PFW-200 (Domestic)	1	91177
N/S	Conversion Kit PF-300 to PFW-300 (Domestic)	1	91178
N/S	Conversion Kit (Nat. to LP/LP to Nat.) Contained in Boiler Envelope Assembly	1	54194







PF-200, PF-210, PF-300 & PF-399

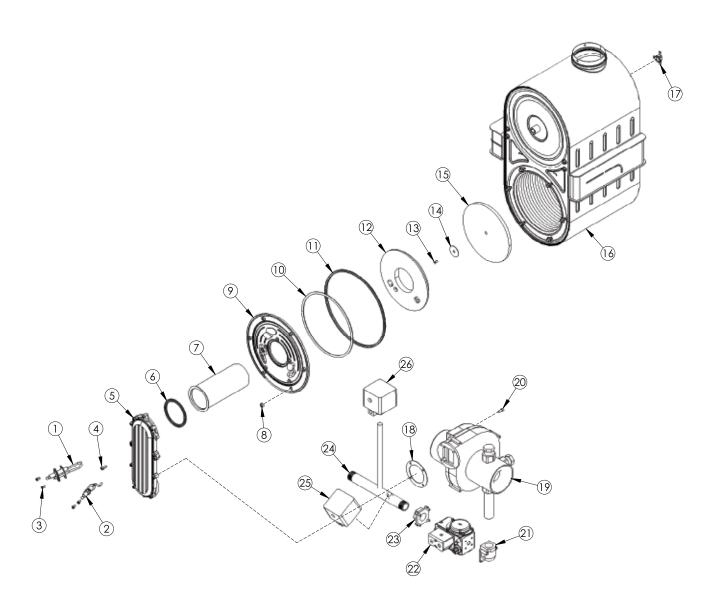




	Description	Quantity Required	Stock Code
1	Ignition Electrode KIT includes Gasket, Hardware, and Cable	1	54246
2	Sensor Electrode KIT includes Gasket and Hardware	1	54247
3	Screw, M4 x8mm, (Local Hew Supply)	4	-
4	Screw, M5.5 x 14mm, (Local Hew Supply)	5	-
5	Premix Channel, Air Inlet, PF200 - 210	1	5545
5	Premix Channel, Air Inlet, PF300 - 399	1	5546
6	Gasket, Channel to Burner	1	54186
7	Burner – PF-200/210	1	54263
	Burner – PF-300, 399, and 460	1	54264
8	Nut, M6, 10MM Hex, (Local Hdwr Supply)	6	51614
NVC	200 / 210 Combustion Chamber Cover Plate Kit, Current, includes items #8, 9a, 12	1	54206
N/S	300 / 399 Combustion Chamber Cover Plate Kit, Current, includes items #8, 9a, 12	1	54207
9a	200 / 210 Combustion Chamber Cover Plate	1	54183
10	Thermal Tempeture Limit, 435F – Burner Plate	1	50045
N/L	Gasket, Glass Rope, (Must use order #9a)	1	_
11	Gasket for Burner, Rubber	1	54187
12	Insulation, Combustion Chamber Cover Plate	1	54255
13	M4 X 8 MM SS Screw Target Wall, (Local Hdwr Supply)	1	_
14	Washer, M4, (Local Hdwr Supply)	1	_
15	Insulation, Target Wall	1	54185
40	Heat Exchanger – PF-200 - 210 (For Credit Referance Only)	1	5529
16	Heat Exchanger – PF-300 - PF-399 (For Credit Referance Only)	1	5530
17	Gasket, Blower to Channel	1	54122
40	Blower/Inducer Kit, PF-200 - 210 w/ Restrictor	1	54258
18	Blower/Inducer Kit, PF-300 - 399 w/ Restrictor	1	54257
19	M5-0.80 X 12MM Screw, (Local Hdwr Supply)	4	_
	Blower Adapter Plate – PF-200/210	1	5421
20	Blower Adapter Plate – PF-300/399	1	5610
21	M4 x 10mm Screw, (Local Hdwr Supply)	3	_
	Swirl Plate – PF-200/210, Grey	1	5616
22	Swirl Plate – PF-300/399, Black	1	5620
	Gas Valve – PF-200/210, includes item #22	1	54253
23	Gas Valve – PF-300/399, includes item #22	1	54254
0.4	Screw, M4 x 25mm,T20 Torx, PF-200 - 210 (Local Hdwr Supply)	3	-
24	Screw, M4 x 30mm, T20 Torx, PF-300, 399 (Local Hdwr Supply)	3	-
N/S	System Sensor 12KOHM TSA00BC	1	54156







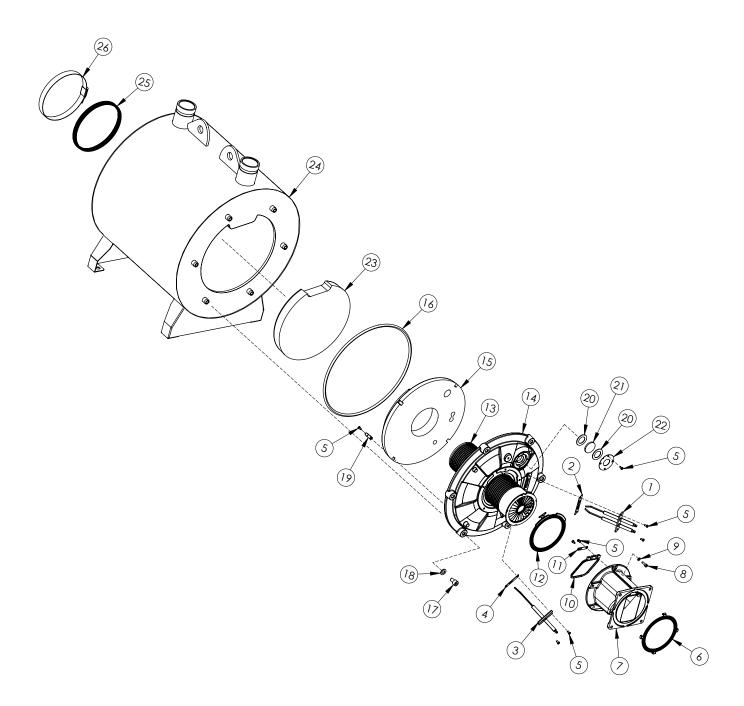




	Description	Quantity Required	Stock Code
1	Ignition Electrode KIT includes Gasket, Hardware, and Cable	1	54246
2	Sensor Electrode KIT includes Gasket and Hardware	1	54247
3	Screw, M4 x 8mm, (Local Hdwr Supply)	4	-
4	Screw, M5.5 x 14mm (Local Hdrwr Supply)	5	6506
5	Premix Channel – PFC-460	1	5546
6	Gasket, Chanell to Burner	1	54186
7	Burner – PF-460	1	54264
8	Nut, M6, 10MM Hex, (Local Hdwr Supply)	6	-
9	460 Combustion Chamber Cover Plate Kit, Current, includes items # 8,10, 11 & 12 w/Hardware	1	54207
N/S	Combustion Chamber Cover	1	54183
N/S	Thermal Tempeture Limit, 435F – Burner Plate	1	50045
10	Gasket, Glass Rope, (Must use Cover Plate Kit)	1	-
11	Gasket, Rubber	1	54187
12	Insulation, Combustion Chamber Cover Plate	1	54255
13	M4 X 8 MM SS Screw Target Wall, (Local Hdwr Supply)	1	-
14	Washer, M4, (Local Hdwr Supply)	1	-
15	Insulation, Target Wall	1	54185
16	Heat Exchanger – PFC-460 (For Credit Referance Only)	1	5530
17	Thermal Tempeture Limit, 605 F	1	54466
18	Gasket, Blower to Channel	1	54122
19	Blower- PFC-460	1	54428
20	M5-0.80 X 12MM Screw, (Local Hdwr Supply)	4	-
21	90° Flange Connection	1	5543
22	Dungs 057 Gas Valve	1	54429
23	Straight Flange Connection	1	5855
24	Gas Manifold- PF-460	1	54681
25	High Gas Pressure Switch- Honeywell C6097B1028	1	50844
26	Low Gas Pressure Switch- Honeywell C6097A1012	1	50845
N/S	Control Module, 852MN – PFC-460	1	54730
N/S	Display Module, Argus 852RC (PFC460)	1	54735
N/S	KIT PFC460 852IF Interface Board (PF460 Only)	1	54737
N/S	Wiring Harness, Power (Right Terminal Block) used w/ 4 pole relay; 120 Volt	1	54629
N/S	Wiring Harness, Control (Left Terminal Block) w/ GV Plug 24 Volt	1	PF7112







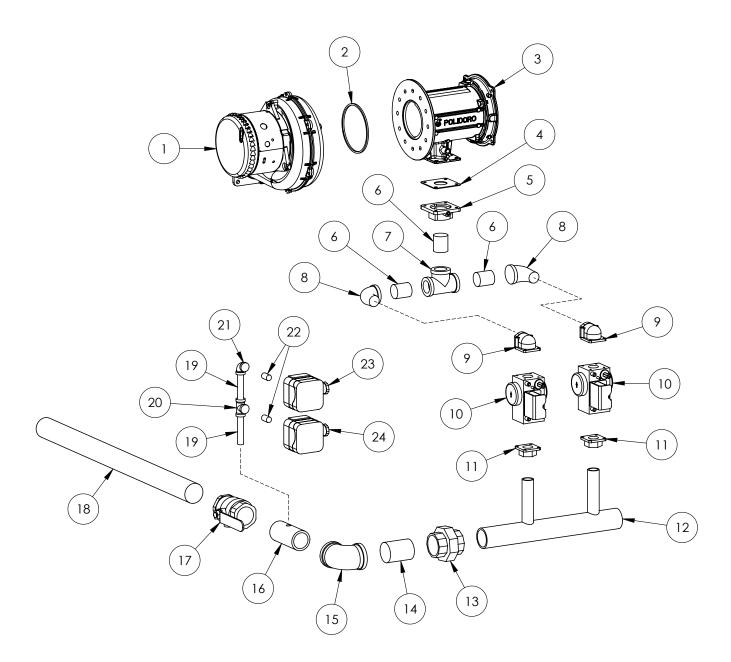




	Description	Quantity Required	Stock Code
1	Igniter Electrode	1	54883
2	Gasket, Igniter Electrode	1	54882
3	Flame Sensor	1	54891
4	Gasket, Flame Sensor	1	54890
5	Screw, M4 x 8 (Local Hdwr Supply)	14	-
6	Gasket, Intake Manifold	1	54889
7	Intake Manifold, GM10-20-141	1	5940
8	Screw, M5 x 16 (Local Hdwr Supply)	5	-
9	Washer, M5 (Local Hdwr Supply)	5	-
10	Flap	1	54886
11	Flap Retaining Bracket	1	54885
12	Gasket, Intake Manifold to Burner	1	54884
13	Burner, Bluejet - PFC-625	1	54870
13	Burner, Bluejet - PFC-750	1	54871
14	Combustion Chamber Cover Plate	1	54869
15	Insulation, Combustion Chamber Cover Plate	1	54877
16	Gasket, Siliconized Fiberglas Braid	1	54876
17	Screw, M10 x 20 (Local Hdwr Supply)	6	-
18	Washer, M10 (Local Hdwr Supply)	6	-
19	Burner Door Insulation Clip	4	54879
20	Gasket, Sight Glass	2	54880
21	Sight Glass Lens	1	54881
22	Sight Glass Plate, GM10-15-3169	1	5941
23	Insulation, Target Wall	1	54875
24	Heat Exchanger, PFC-625	1	98109
24	Heat Exchanger, PFC-750	1	98110
25	Gasket, Exhaust Outlet	1	54872
26	Exhaust Outlet Band Clamp, GM10-35-572	1	5942







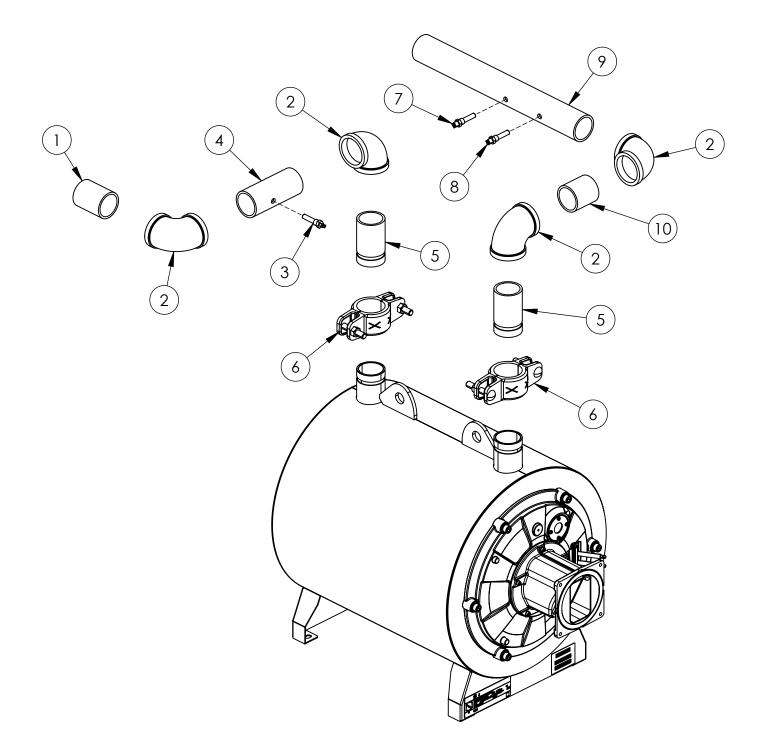




	Description	Quantity Required	Stock Code
N/S	Screw (Blower to Heat Exchanger), M8 x 55mm Hex Zinc (Local Hdwr Supply)	4	-
N/S	Nut Flange (Blower to Heat Exchanger), M8-1.25 Zinc (Local Hdwr Supply)	4	-
1	Blower, Ametek Naut 8.9	1	54635
N/S	Screw (Blower to Venturi), M8-1.25 x 20mm Hex (Local Hdwr Supply)	6	-
2	Gasket (Blower to Venturi)	14"	5939
	Venturi, HM500, Injectors 9.0/10.0	1	5966
2	Venturi, HM500, Injectors 8.0/8.6	1	5967
3	Venturi, HM500, Injectors 10.0/11.0	1	5968
	Venturi, HM500, Injectors 9.0/9.2	1	5969
N/S	Screw (Venturi to Airbox), 1/4"-20 x 3/4" Hex Washer HD (Local Hdwr Supply)	4	-
4	Gasket (Venturi to Gas Manifold)	1	PFC4003
N/S	Set Screw (Venturi to Upper Manifold), M5 x 20mm (Local Hdwr Supply)	4	-
N/C	Nut Flange (Venturi to Upper Manifold), M5 (Local Hdwr Supply)	8	-
N/S	Straight Flange, 1"	1	5926
6	Nipple, 1 x 1-1/2" (Close) SCH40 Black (Local Hdwr Supply)	3	-
7	Tee, 1" (Local Hdwr Supply)	1	-
8	Street Elbow, 1 x 3/4" Black (Local Hdwr Supply)	2	7064
9	90° Flange Kit, 3/4" NPT	2	5543
N/S	Screw (Gas Valve to Flange), M5 x 30 Hex Skt HD (Local Hdwr Supply)	4	-
N/S	Screw (Gas Valve to Flange), M5 x 12 Hex Skt HD (Local Hdwr Supply)	4	-
N/S	O-Ring (90° Flange)	2	-
10	Gas Valve, GB-WND-057	2	54429
11	Straight Flange Kit, 3/4" NPT	2	5855
N/S	Screw (Gas Valve to Flange), M5 x 12 Hex Skt HD (Local Hdwr Supply)	8	-
NIC	O-Ring (Straight Flange)	2	-
N/S	Gas Manifold Header (or Iron Fitting Assembly)	1	PFC4001
13	Union Ground Joint, 1-1/2" (Local Hdwr Supply)	1	-
14	Nipple, 1-1/2 x 2-1/2 (Short) SCH40 (Local Hdwr Supply)	1	-
15	Elbow, 1-1/2" (Local Hdwr Supply)	1	-
16	Nipple, Pressure Switch, 1/4" tap	1	PFC4000
17	Manual Gas Valve, 50-GB7-A1	1	51705
18	Nipple, 1-1/2 x 30 STD Black (PFC-625) (Local Hdwr Supply)	1	-
10	Nipple, 1-1/2 x 27 STD Black (PFC-750) (Local Hdwr Supply)	1	-
19	Nipple, 1/4 x 3 SCH40 Black (Local Hdwr Supply)	2	-
20	Tee, 1/4" (Local Hdwr Supply)	1	-
21	Elbow, 1/4" (Local Hdwr Supply)	1	-
22	Nipple, 1/4 x Close SCH40 Black (Local Hdwr Supply)	2	-
23	High Gas Pressure Switch, GMH-A4-4-4	1	50844
24	Low Gas Pressure Switch, GML-A4-4-4	1	50845







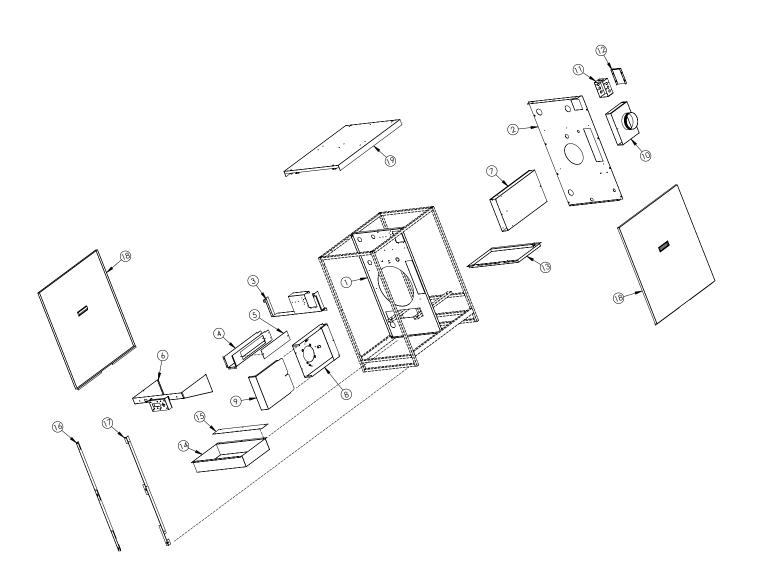




	Description	Quantity Required	Stock Code
1	Nipple, 2 x 3" SCH40 BLK	1	99263
2	Elbow, 2" BLK	4	443
3	Return Sensor, TSD00BS	1	54418
4	Nipple, 2 x 5.5" NPT with 1/4" NPT Hot Tap	1	PFC1001
5	Adapter, NPT x GRV	2	PFC1000
6	Coupling, Slidelok 2" Rigid	2	5921
7	LWCO Probe, 35mm	1	54834
8	Dual Supply Sensor, TSD01AS	1	54634
9	Nipple, 2 x 19" NPT with (2) 1/4" NPT Tap	1	PFC1002
10	Nipple, 2 x 2-1/2"	1	99262







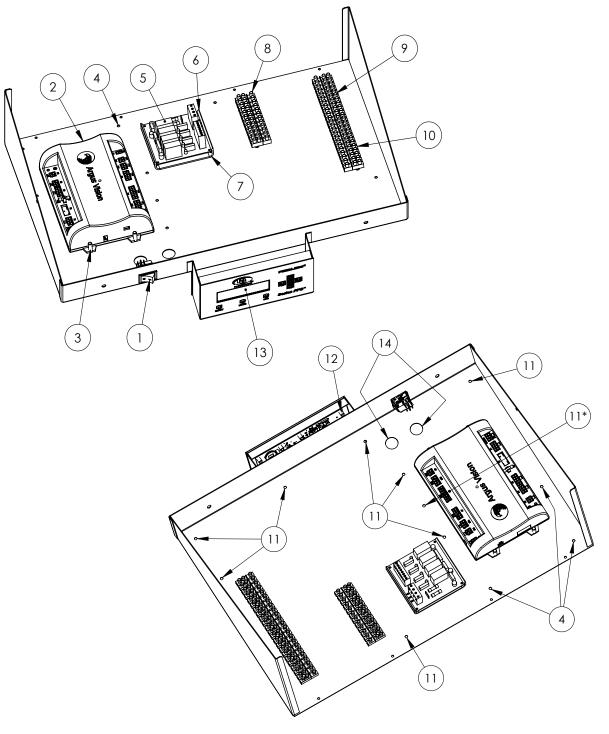




	Description	Quantity Required	Stock Code
1	Inner Panel	1	PFC2001
2	Rear Panel	1	PFC2002
3	Electrical Tray Mounting Bracket - PFC-625	1	PFC2006
5	Electrical Tray Mounting Bracket - PFC-750	1	N/A
4	Electrical Chase	1	PFC2010
5	Electrical Chase Cover	1	PFC2011
6	Electrical Tray	1	PFC2005
7	Air Box - Heat Exchanger Cabinet	1	PFC5001
8	Air Box - Venturi Cabinet	1	PFC5000
9	Air Box - Venturi Cabinet Cover	1	PFC5002
10	Air Inlet Box	1	PFC5003
11	Rear Electrical Box	1	PFC2012
12	Rear Electrical Box Cover	1	PFC2013
13	Condensate Pan	1	PFC2009
14	Blower Cabinet Pan	1	PFC2007
15	Blower Cabinet Pan Support - PFC-625	1	PFC2008
15	Blower Cabinet Pan Support - PFC-750	1	N/A
16	Front Panel Mounting Bracket - Left Hand	1	PFC2003
17	Front Panel Mounting Bracket - Right Hand	1	PFC2004
18	Side Panel	2	PFC6004
19	Top Panel	1	PFC6005







\* THIS WIRE LATCH GATE GOES IN FROM THE BOTTOM SIDE; THE REMAINING LATCHES GO IN FROM THE TOPSIDE.

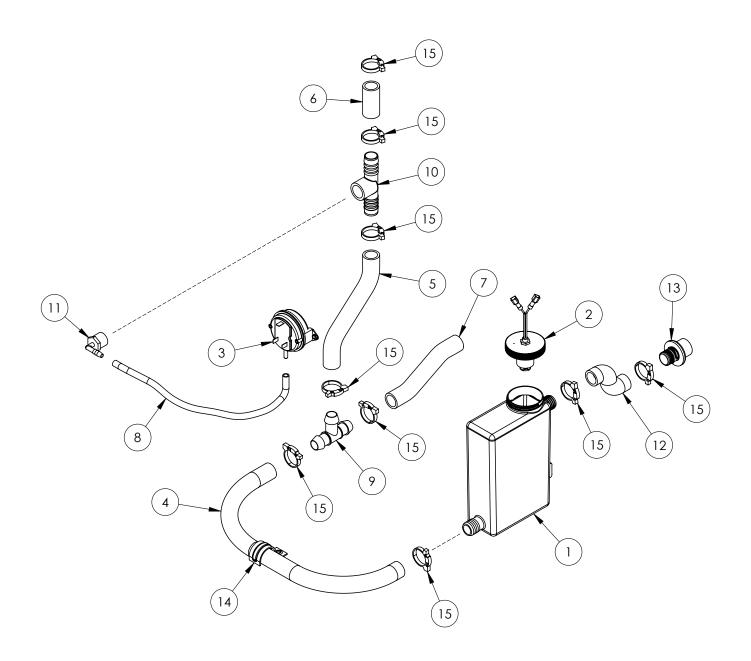




	Description	Quantity Required	Stock Code
1	Switch, DPST (20A, 125V)	1	5918
2	Control Module, PFC-625/750	1	54867
3	Nut, Hex (#8-32) (Local Hdwr Supply)	4	-
4	Wire Holder, Top Entry	3	5917
5	Pump Relay Module, 10A	1	54556
6	Track, Pump Relay Module	1	54551
7	Screw, #6-32 X 1/2 PHIL (Local Hdwr Supply)	2	-
8	Terminal Block, 6 Pole	6	5547
9	Spacer, Nylon (.25"OD X .141"ID X .281"L)	9	5448
10	Nut, Hex (#6-32) (Local Hdwr Supply)	9	-
11	Wire Holder, Latching Side Entry	9	5916
12	Spacer, Nylon (.217"OD X .147"ID X .230"L)	7	5931
13	User Interface Display, PFC-625/750	1	54868
14	Bushing, Snap (7/8")	2	5438







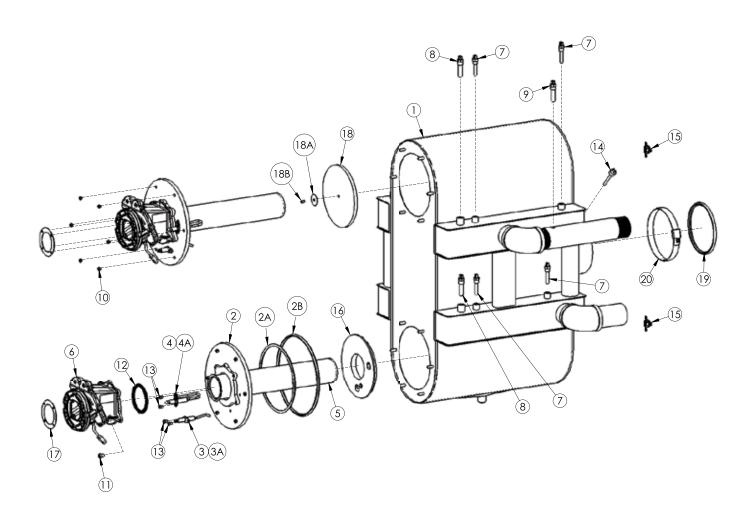




	Description	Quantity Required	Stock Code
1	Condensate Collector Container	1	54120
2	Condensate Blocked Drain Switch w/ Cap	1	54137
3	Blocked Vent Pressure Switch, 3.5" W.C.	1	54208
4	Tubing, 1" OD x 3/4" ID (Local Hdwr Supply)	22"	-
5	Tubing, 1" OD x 3/4" ID (Local Hdwr Supply)	3"	-
6	Tubing, 1" OD x 3/4" ID (Local Hdwr Supply)	3"	-
7	Tubing, 7/8" OD x 5/8" ID (Local Hdwr Supply)	26"	-
8	Tubing, 5/16" OD x 3/16" ID (Local Hdwr Supply)	18"	-
9	Hose Barb Tee, 3/4" x 3/4" x 3/4" (Local Hdwr Supply)	1	-
10	Hose Barb Tee, 3/4" x 3/4" x 1/2" NPT (Local Hdwr Supply)	1	-
11	90 degree Hose Barb, 1/4" x 1/2" NPT (Local Hdwr Supply)	1	-
12	Condensate Drain Tube	1	5420
13	Bulk Head Fitting	1	54140
14	Clamp, Stainless Steel, 8897T23	1	5938
15	Hose Clamp	9	54276









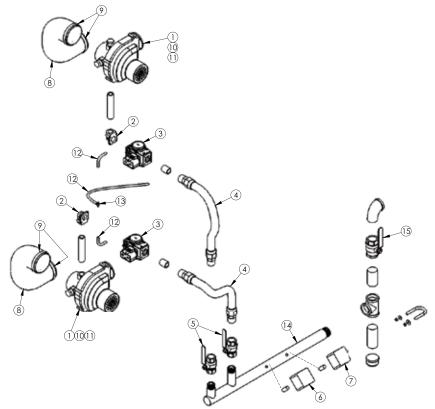


PFC-850, PFC-1000 & PFC-1500

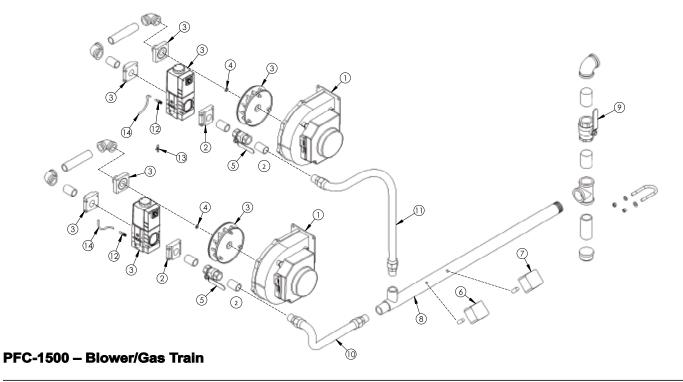
	Description	Quantity Required	Stock Code
	Heat Exchanger – PF-850, for Price Reference Only	1	5651
1	Heat Exchanger – PF-1 000, for Price Reference Only	1	5652
	Heat Exchanger – PF-1 500, for Price Reference Only	1	5703
2	Burner Mounting Plate , includes items 2A & 2B	2	54430
2A	Burner Mounting Plate 1/4" Hi Temp Rope, included with item 2	2	_
2B	Burner Mounting Plate Rubber Gasket, included with item 2	2	54655
3	Kit Replacement Gianonni Flame Sensor	2	54699
4	Kit Replacement Gianonni Igniter	2	54698
	Burner Element (Blue Jet) - PFC-850	2	54656
5	Burner Element (Blue Jet) - PFC-100	2	54679
	Burner Element (Blue Jet) - PFC-1500	2	54657
0	Flapper Valve Assembly - PFC-850/1000	2	54434
6	Flapper Valve Assembly - PFC-1500	2	54625
7	Supply / Return Sensor - 1/8" NPT 12 kΩ	4	54438
8	High Limit Switch – 1/4" NPT	2	54419
9	Header Supply Sensor – 1/4" NPT	1	54418
10	Hex. Flange Nut M6 Fine Thread, (Local Hdwr Supply)	12	51614
11	Screw M5-0.80 x 16 mm Zinc Plated,Flapper Valve Screw, (Local Hdwr Supply)	10	_
12	Burner Gasket	2	54467
13	Screw M4 x 8 mm Zinc Plated,Ignitor/Flame Sensor Screw, (Local Hdwr Supply)	4	6507
14	Flue Temperature Sensor - 1/4" BSP 12 kΩ	1	54111
15	Thermal Fuse - 318 C, 605 F	2	54466
40	Burner Mounting Plate Insulation - PF-850/1000	2	54653
16	Burner Mounting Plate Insulation - PF-1500	2	54654
47	Blower Gasket - PFC-850/1000	2	54504
17	Blower Gasket - PFC-1500	2	54505
18	Target Insulation	2	54185
18A	Target Insulation Washer M4 SS Fender, (Local Hdwr Supply)	2	_
18B	Target Insulation Screw M4 x 16 SS, (Local Hdwr Supply)	2	_
10	Exhaust Vent Gasket - 6" PF-850/1000	2	54658
19	Exhaust Vent Gasket - 7" PF-1500	2	54659
00	Exhaust Vent Clamp - 6" PF-850/1000	2	54660
20	Exhaust Vent Clamp - 7" PF-1500	2	54661
N/S	2" X 1", w/ 1/4" Tap, Relief Valve and Gauge, Brass Tee (PF-850 & 1000)	1	5773
N/S	2 1/2" X 1 1/4", w/ 1/4" Tap, Relief Valve and Gauge, Brass Tee (PF-1500)	1	5854
N/S	Thermal Temperature Limit (PFC 850/1000/1500)	1	50045







PFC-850/1000 - Blower/Gas Train







## PFC-850, PFC-1000 - Blower/Gas Train

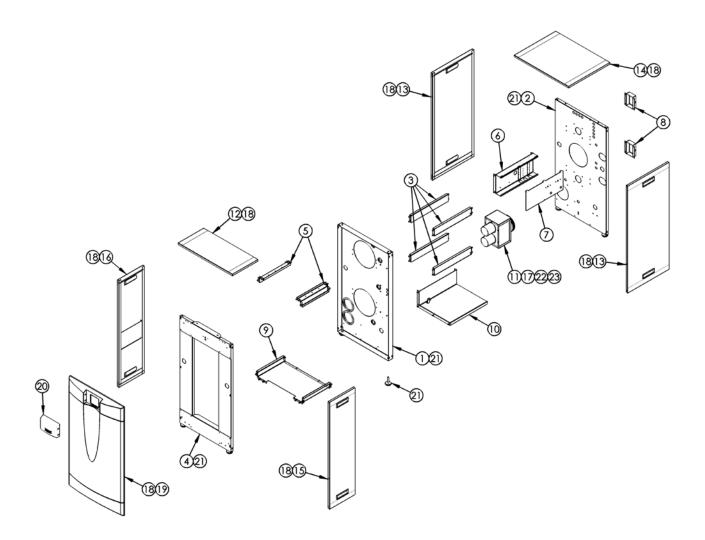
	Description	Quantity Required	Stock Code
1	Blower - PF-850/1000	2	54428
2	3/4" NPT Flanged Elbow	2	5543
3	Gas Valve GB-057	2	54429
4	1" NPT x 18" Flexible Gas Hose	2	54439
5	1" NPT Gas Shutoff Valve	2	51703
6	Low Gas Pressure Switch, (Local Supply)	1	50700
7	High Gas Pressure Switch, (Local Supply)	1	50701
8	3" Flexible Air Inlet Hose	7.5 ft	54444
9	4" Hose Clamp	4	54443
10	Socket Head Cap Screw M5-0.80 x 12 mm, (Local Hdwr Supply)	6	5415
11	Hex Head Cap Screw M5-0.80 x 12 mm, (Local Hdwr Supply)	2	5688
12	1/8" ID Reference Tube,	5 ft	1052
13	1/8" Hose Tee, (Local Hdwr Supply)	-	6159
14	1-1/4" Gas Inlet Header, PFC-850	1	54473
14	1-1/4" Gas Inlet Header, PFC-1000	1	54474
N/S	1-1/4" Ball Valve	1	
N/S	1-1/4" Gas Regulator, (When Used)	1	50647

## PFC-1500 - Blower/Gas Train

	Description	Quantity Required	Stock Code
1	Combustion Air Blower - PFC-1500	2	54595
2	Gas Valve Inlet Flange 1" NPT	2	54601
3	Gas Valve w/Shutter, Swirl Plate & Adapter	2	54598
4	Gas Valve Nozzle 12 MM	2	54602
5	1" NPT Gas Shutoff Valve	2	51703
6	Low Gas Pressure Switch, (Local Supply)	1	50700
7	High Gas Pressure Switch, (Local Supply)	1	50701
8	1-1/2" Gas Inlet Header, PFC1500	1	54608
9	1-1/2" Ball Valve	2	51705
10	1" NPT x 16" Flexible Gas Line	2	54439
11	1" NPT x 36" Flexible Gas Line	2	54612
12	1/8" BSP x 1/8" Tube Adapter	2	5766
13	1/8" x 1/8" x 1/4" Barb Tee, (Local Hdwr Supply)	1	6164
14	1/8" ID Reference Tube	2 ft	1052
N/S	1-1/2" Gas Regulator, (When Used)	1	50646
N/S	2" Gas Regulator, (When Used)	1	50648







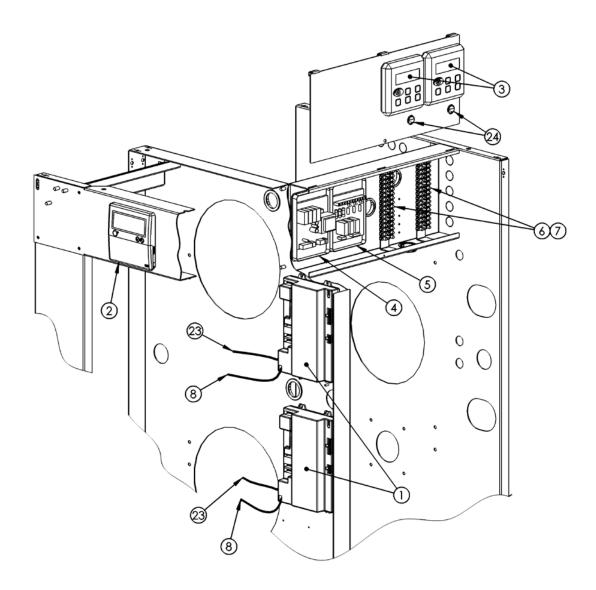




	Description	Quantity Required	Stock Code
1	Heat Exchanger Support Panel – Front	1	PF2016
I		1	PF2037
2	Heat Exchanger Support Panel – Rear – PF-850, PF-1000	1	PF2017
2	Heat Exchanger Support Panel – Rear – PF-1500	1	PF2038
	Heat Exchanger Support Rails – PF-850	4	PF2018
3	Heat Exchanger Support Rails – PF-1000	4	PF2018-1
	Heat Exchanger Support Rails – PF-1500	4	PF2018-2
4	Blower Cabinet Frame Assembly – PF-850, PF-1000	1	PF2027
-	Blower Cabinet Frame Assembly – PF-1500	1	PF2027-1
5	Blower Cabinet Support Rails – PF-850, PF-1000	2	PF2026
0	Blower Cabinet Support Rails – PF-1500	2	PF2027
	Electrical Terminal Enclosure – PF-850	1	PF2029
6	Electrical Terminal Enclosure – PF-1000	1	PF2029-1
	Electrical Terminal Enclosure – PF-1500	1	PF2029-2
	Terminal Enclosure Cover – PF-850	1	PF2030
7	Terminal Enclosure Cover – PF-1000	1	PF2030-1
	Terminal Enclosure Cover – PF-1500	1	PF2030-2
8	Thermal Fuse Cover	2	PF2031
9	Blower Cabinet Floor Pan – PF-850, PF-1000	1	PF2033
9	Blower Cabinet Floor Pan – PF-1 500	1	PF2039
	Condensate System Tray – PF-850	1	PF5027
10	Condensate System Tray – PF-1000	1	PF5027-1
	Condensate System Tray – PF-1500	1	PF5027-2
11	Air Inlet Plenum Assembly - PF-850/1000	1	PF5044
11	Air Inlet Plenum Base - PF-1500	1	PF5051
11A	Air Inlet Plenum Cover - PF-1500	1	PF5052
12	Blower Cabinet Top Panel - PF-850/1000	1	PF6069
12	Blower Cabinet Top Panel - PF-1500	1	PF6069-1
	Side Heat Exchanger Access Panel - PF-850	4	PF6064
13	Side Heat Exchanger Access Panel - PF-1000	4	PF6064-1
	Side Heat Exchanger Access Panel - PF-1500	4	PF6064-2
	Top Heat Exchanger Access Panel - PF-850	1	PF6066
14	Top Heat Exchanger Access Panel - PF-1000	1	PF6066-1
	Top Heat Exchanger Access Panel - PF-1500	1	PF6066-2
45	Blower Cabinet Right Side Panel - PF-850/1000	1	PF6067
15	Blower Cabinet Right Side Panel - PF-1500	1	PF6067-2
40	Blower Cabinet Left Side Panel - PF-850/1000	1	PF6067-1
16	Blower Cabinet Left Side Panel - PF-1500	1	PF6067-3
17	Air Inlet Screen - PF-850/1000	1	54447
18	Ball Studs	38	5433
19	Front Cover Panel	2	54292
20	Control Lens	1	54127
21	Leveling Legs	1	5659
22	1/4" Rubber Grommet	1	6158









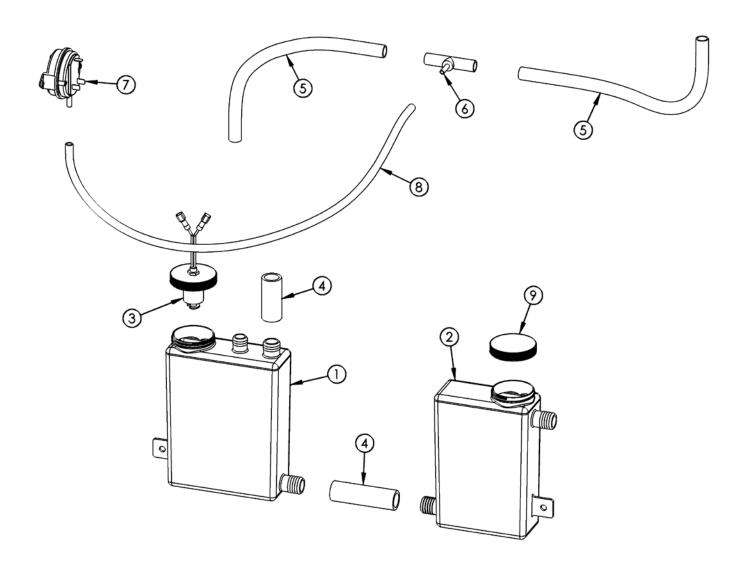


PFC-850, PFC-1000 & PFC-1500

	Description	Quantity Required	Stock Code
	Primary Burner Safety Control - PFC-850	2	54731
1	Primary Burner Safety Control - PFC-1000	2	54732
	Primary Burner Safety Control - PFC-1500	2	54733
2	User Interface Pixel Display	1	54738
3	Installer Interface LED Display	2	54734
4	Adapter Interface Module 852IF	1	54737
5	Pump Relay Module 10 Amp 4 module Relay w/ 2 Fuses,	1	54609
N/S	10-Amp 125V 5x20mm Slow Blow Fuse, Radio Shack-270-152	-	-
6	Terminal Block - 10 Pole	2	5450
7	Terminal Block - 6 Pole	2	5547
8	Ignition Cable with 1KΩ Resistor	2	54298
	Harness J5M Managing Control Sensors PFC-850/1000*	1	54740
9	Harness J5M Managing Control Sensors PFC-1500*	1	54746
	Harness J5D Dependent Control Sensors PFC-850/1000*	1	54449
10	Harness J5D Dependent Control Sensors PFC-1500*	1	54615
	Harness J16M Managing Flapper/Limits PFC-850/1000*	1	54750
11	Harness J16M Managing Flapper/Limits PFC-1500*	1	54745
12	Harness J16D Dependent Flapper/Limits*	1	54451
	Harness J2M Managing Control/Blower Power PFC-850/1000*	1	54742
13	Harness J2M Managing Control/Blower Power PFC-1500*	1	54744
	Harness J2D Dependent Control/Blower Power PFC-850/1000*	1	54453
14	Harness J2D Dependent Control/Blower Power PFC-1500*	1	54618
	Harness J13M Managing Gas Valve/Flame Sensor/Limit PFC-850/1000*	1	54454
15	Harness J13M Managing Gas Valve/Flame Sensor/Limit PFC-1500*	1	54619
	Harness J13D Dependent Gas Valve/Flame Sensor/Limit PFC-850/1000*	1	54455
16	Harness J13D Dependent Gas Valve/Flame Sensor/Limit PFC-1500*	1	54620
	Harness J7 General Circulator PFC-850/1000*	1	54456
17	Harness J7 General Circulator PFC-1500*	1	54621
18	Harness J6M Managing CH/DHW Circulator*	2	54457
	Harness Line Voltage Terminal Strip/Power Switch PFC-850/1000*	1	54587
19	Harness Line Voltage Terminal Strip/Power Switch PFC-1500*	1	54622
	Harness J9 Blower Control PFC-850/1000*	2	54459
20	Harness J9 Blower Control PFC-1500*	2	54623
21	Harness Managing Thermal Fuse w/Conduit*	1	54460
22	Harness Dependent Thermal Fuse w/Conduit*	1	54461
23	Harness Ground	2	54465
24	Rocker Switch, (Local Hdwr Supply)	2	6050
	Harness J2RM Terminal Strip/Relay Module PFC-850/100	1	54741
25	Harness J2RM Terminal Strip/Relay Module PFC-1500	1	54743











### **Condensate System**

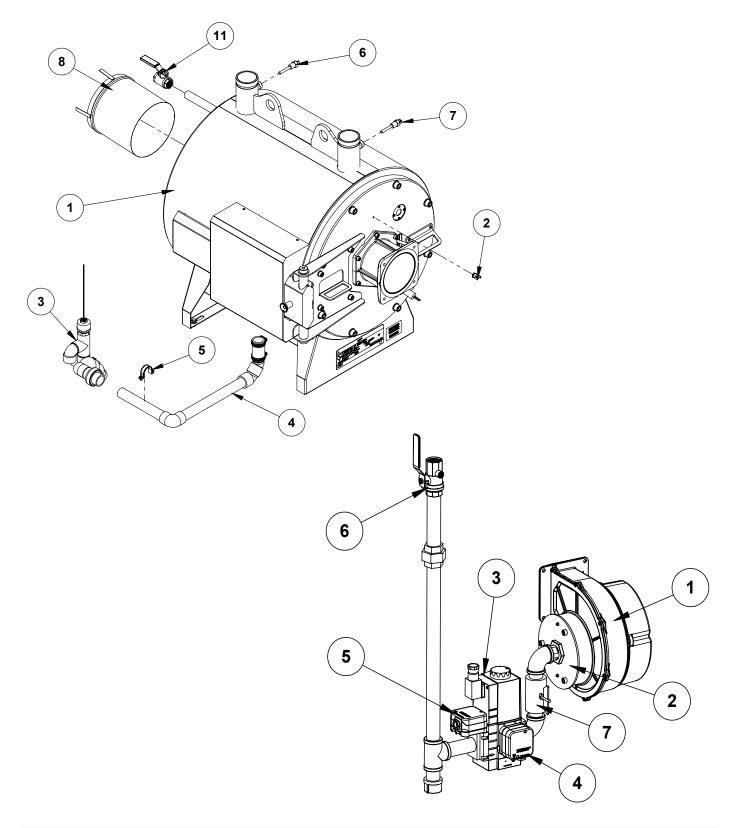
	Description	Quantity Required	Stock Code
1	Condensate Receiver Container	1	54120
2	Condensate Neutralizer Container	1	54121
3	Condensate Blocked Drain Switch	1	54137
4	1" OD x 3/4" ID PVC Condensate Hose	3 in	5417
5	5/8" OD x 1/2" ID PVC Condensate Hose	4 ft	5416
6	5/8" x 5/8" x 1/4" Hose Barb Tee	1	5665
7	Blocked Vent Pressure Switch	1	54208
8	1/4" ID PVC Tubing	2 ft	5563

## **Miscellaneous Part - Loose**

	Description	Quantity Required	Stock Code
1	Relief Valve - PFC-850	1	51300
1	Relief Valve - PFC-1000/1500	1	51301
2	Temperature/Pressure Gauge	1	51324
3	6" Stainless Steel Boot Tee with Test Port	1	5680
3	7" Stainless Steel Boot Tee with Test Port	1	5747
4	6" Stainless Steel Drain Fitting	1	5681
4	7" Stainless Steel Drain Fitting	1	5748
5	6" Stainless Steel x 6" PVC Adapter	1	5682
5	7" Stainless Steel x 8" PVC Adapter	1	5749
6	6" Diameter Exhaust/Air Intake Screen	1	54446
7	Stacking Spacer	6	1457
8	Outdoor Sensor	1	54112
9	DHW Sensor, Optional 12kOhm Tasseron TSK1 0BH	1	54157
10	Condensate Neutralizing Media (1 lb bag)	2	54159











## **Heat Exchanger Assembly Parts**

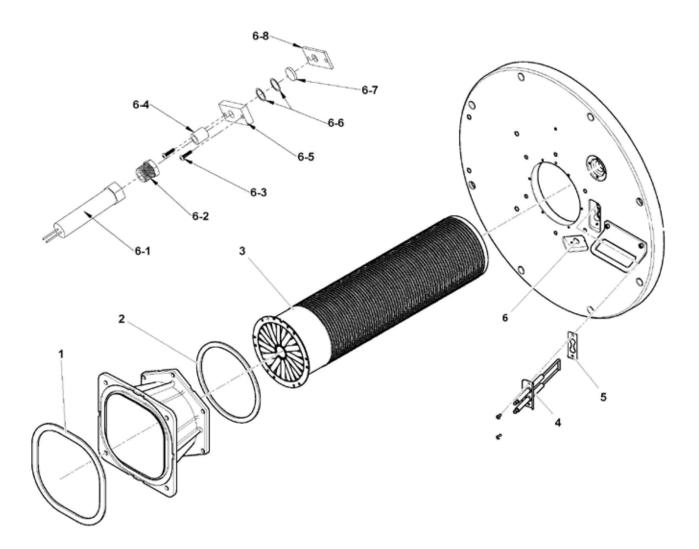
	Description	Quantity Required	Stock Code
	Heat Exchanger - PFC-2000, for Price Reference Only	1	92102
1	Heat Exchanger - PFC-2500/3000, for Price Reference Only	1	92103
	Heat Exchanger - PFC-3500/4000, for Price Reference Only	1	92104
2	Thermal Fuse	1	92106
3	Condensate Trap	1	92107
4	Condensate Drain line - PFC-2000	1	92109
	Condensate Drain line - PFC-2500/3000/3500/4000	1	92110
5	Condensate Clamp	1	92111
6	Inlet Temp. Sensor	1	92112
7	Outlet Temp. Sensor	1	92113
	Vent Adapter - PFC-2000	1	92114
8	Vent Adapter - PFC-2500/3000	1	92115
	Vent Adapter - PFC-3500/4000	1	92116
9	Stack Temp Sensor	1	92117
10	Air Pressure Line Connector - Lock Nut/Brass	1	92118
10	Air Pressure Line Connector - Male Companion	1	92119
11	Drain Valve	1	92120

### **Gas Train Parts**

	Description	Quantity Required	Stock Code
	Combustion Blower (Standard) 120-240V 1ph, PFC-2000/2500	1	92122
1	Combustion Blower (Standard) 208-240V 1/3ph (as 3ph), PFC-3000	1	92123
	Combustion Blower (Standard) 380-480V 3ph, PFC-3500/4000	1	92124
2	Swirl Plate Kit, PFC-2000/2500/3000	1	92125
2	Swirl Plate Kit, PFC-3500/4000	1	92126
3	Gas Valve (Natural or LP)	1	92127
4	High Gas Pressure Switch	1	92130
5	Low Gas Pressure Switch	1	92131
	Main Shutoff Valve, PFC-2000	1	92132
6	Main Shutoff Valve, PFC-2500/3000	1	92133
	Main Shutoff Valve, PFC-3500/4000	1	92134
7	Secondary Shutoff, PFC-2000/2500/3000	1	92135
	Secondary Shutoff, PFC-3500/4000	1	92136
N/S	Air Proving Switch Tubing Line	1	92139











## **Burner Door Assembly Parts**

	Description	Quantity Required	Stock Code
1	Fan Gasket	1	92143
2	Burner Gasket	1	92144
3	Burner, PFC-2000	1	92146
	Burner, PFC-2500/3000/3500/4000	1	92147
4	Ignition Electrode	1	92148
5	Ignition Gasket	1	92149
6	UV Scanner Assembly	1	92150
N/S	Observation Port Glass	1	92151
N/S	Observation Port Gasket	1	92152

# **Electronic and Controls Parts**

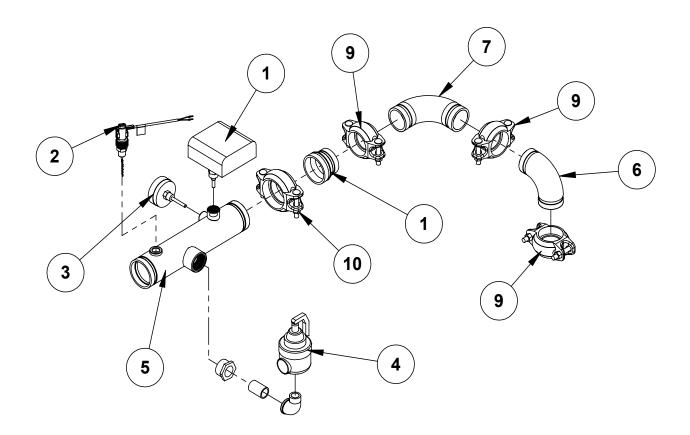
	Description	Quantity Required	Stock Code
N/S	Main Boiler Control	1	92168
N/S	On/Off switch	1	92169
N/S	Power Supply, 24VDC	1	92170
N/S	24 VAC Transformer	1	92171
N/S	Line Voltage PCB-01	1	92172
N/S	Field Device PCB-02	1	92175
N/S	Limits PCB-03	1	92176
N/S	Sensors PCB-04	1	92178
N/S	EMS PCB-05	1	92179
N/S	Comm. PCB-06	1	92180
N/S	Ignition Transformer	1	92142
N/S	Ignition Cable Assy.	1	92153
N/S	Air Proving SW	1	92138
N/S	Blocked Vent SW	1	92140
N/S	Blocked Vent SW Line	1	92141
N/S	Header Sensor with Well Kit, Well-Immersion	1	92305
N/S	Outdoor Air Sensor	1	92303
N/S	DHW tank sensor kit, w/ well	1	92306
N/S	High Limit Manual Reset w/ Well	1	50536

# Wire Harness

	Description	Quantity Required	Stock Code
N/S	Display, Low Voltage	1	92128
N/S	Wire Harness Set	1	92129





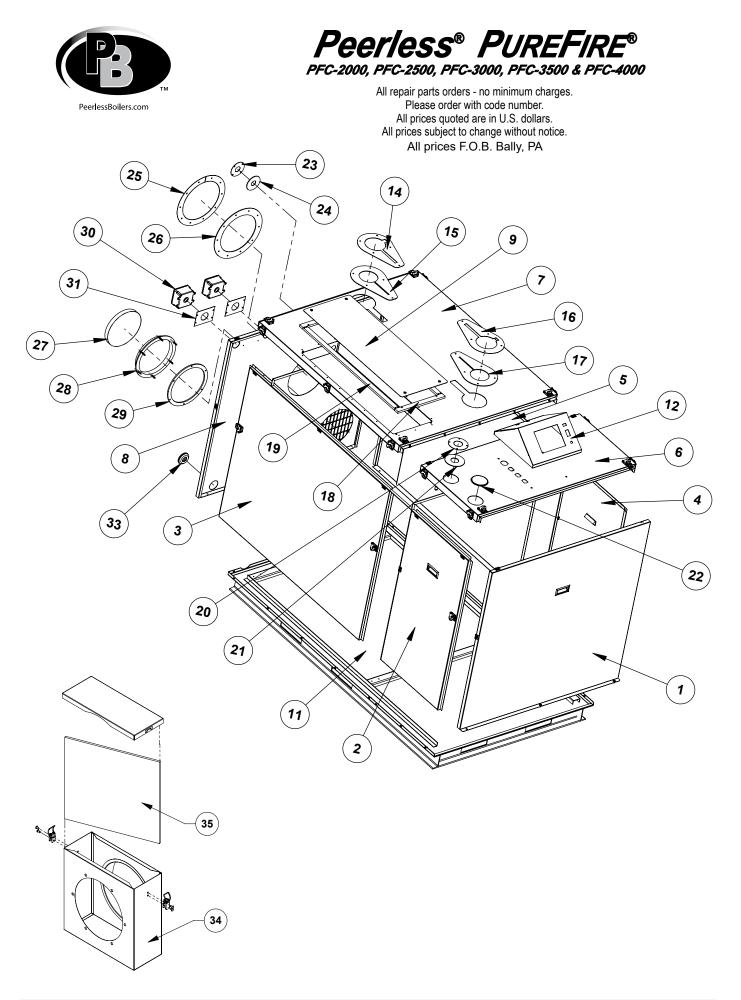






# Heating Boiler Outlet Manifold Parts

	Description	Quantity Required	Stock Code
1	Low Water Cut-Off (LWCO) Local Supplier	1	-
2	Water Flow Switch, Includes 1" and 1/2" Adapters	1	92121
	Temperature Pressure Gauge:		-
3	For Relief Valves of 30, 50, or 60 psi	1	1774
3	For Relief Valves of 75, 100, or 125 psi (Standard)	1	92191
	For 150 psi Relief Valve	1	55846
	Relief Valve - 30 psi, PFC-2000/2500	1	51302
	Relief Valve - 30 psi, PFC-3000/3500	1	51303
	Relief Valve - 30 psi, PFC-4000	1	51304
	Relief Valve - 50 psi, PFC-2000	1	51306
	Relief Valve - 50 psi, PFC-2500/3000/3500/4000	1	51307
	Relief Valve - 60 psi, PFC-2000/2500	1	92286
4	Relief Valve - 60 psi, PFC-3000/3500/4000	1	50190
4	Relief Valve - 75 psi, PFC-2000/2500	1	92287
	Relief Valve - 100 psi, PFC-2000/2500 (Standard)	1	92288
	Relief Valve - 100 psi, PFC-3000/3500/4000 (Standard)	1	92289
	Relief Valve - 125 psi, PFC-2000/2500/3000	1	92290
	Relief Valve - 125 psi, PFC-3500/4000	1	92291
	Relief Valve - 150 psi, PFC-2000/2500/3000/3500	1	92292
	Relief Valve - 150 psi, PFC-4000	1	92293
-	Water Manifold, PFC-2000	1	92192
5	Water Manifold, PFC-2500/3000/3500/4000	1	92193
0	Short Radius Elbow - PFC-2000	1	92194
6	Short Radius Elbow - PFC-2500/3000/3500/4000	1	92195
7	Long Radius Elbow - PFC-2500	1	92196
0	Support Bracket - PFC-2000	1	92197
8	Support Bracket - PFC-2500/3000/3500/4000	1	92198
9	Coupling 2-1/2", PFC-2000	1	92199
10	Coupling 4", PFC-2500/3000/3500/4000	1	92200
11	Concetric Reducer - PFC-2000	1	92204







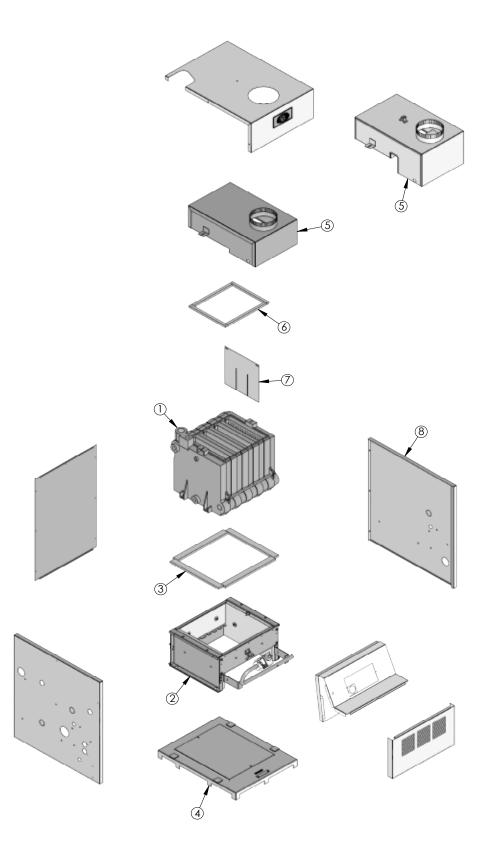
# **Jacket and Gasket Parts**

	Description	Quantity Required	Stock Code
1	Front Jacket Panel, PFC-2000	1	92207
	Front Jacket Panel, PFC-2500 thru 4000	1	92208
	Front Left Jacket Panel, PFC-2000	1	92209
2	Front Left Jacket Panel, PFC-2500/3000	1	92210
	Front Left Jacket Panel, PFC-3500/4000	1	92211
	Back Left Jacket Panel, PFC-2000	1	92212
3	Back Left Jacket Panel, PFC-2500/3000	1	92216
	Back Left Jacket Panel, PFC-3500/4000	1	92217
	Front Right Jacket Panel, PFC-2000	1	92218
4	Front Right Jacket Panel, PFC-2500/3000	1	92219
	Front Right Jacket Panel, PFC-3500/4000	1	92220
	Back Right Jacket Panel, PFC-2000	1	92221
5	Back Right Jacket Panel, PFC-2500/3000	1	92222
	Back Right Jacket Panel, PFC-3500/4000	1	92223
	Front Top Panel, PFC-2000	1	92224
6	Front Top Panel, PFC-2500/3000	1	92225
	Front Top Panel, PFC-3500/4000	1	92226
	Back Top Panel, PFC-2000	1	92227
7	Back Top Panel, PFC-2500/3000	1	92228
	Back Top Panel, PFC-3500/4000	1	92229
	Rear Panel, PFC-2000	1	92230
8	Rear Panel, PFC-2500/3000	1	92231
	Rear Panel, PFC-3500/4000	1	92232
9	Control Box Cover	1	92233
	Base Assembly, PFC-2000	1	92234
11	Base Assembly, PFC-2500/3000	1	92235
	Base Assembly, PFC-3500/4000	1	92236
12	Display Box	1	92237
	Inlet Trim Plate, PFC-2000	1	92240
14	Inlet Trim Plate, PFC-2500 thru 4000	1	92241
	Inlet Gasket, PFC-2000	1	92242
15	Inlet Gasket, PFC-2500 thru 4000	1	92243
	Outlet Trim Plate, PFC-2000	1	92244
16	Outlet Trim Plate, PFC-2500 thru 4000	1	92245
	Outlet Gasket, PFC-2000	1	92105
17 -	Outlet Gasket, PFC-2500 thru 4000	1	92246

	Description	Quantity Required	Stock Code
18	Short Control Box Gasket	1	92247
19	Long Control Box Gasket	1	92248
	Gas Inlet Gasket, PFC-2000	1	92252
20	Gas Inlet Gasket, PFC-2500/3000	1	92253
	Gas Inlet Gasket, PFC-3500/4000	1	92254
22	Gasket Inlet Plug, PFC-2000	1	92255
22 -	Gasket Inlet Plug, PFC-2500 thru 4000	1	92256
24	Drain Trim Gasket	1	92258
	Stack Trim Gasket, PFC-2000	1	92263
26	Stack Trim Gasket, PFC-2500/3000	1	92264
	Stack Trim Gasket, PFC-3500/4000	1	92265
	Air Inlet Ring Gasket, PFC-2000	1	92275
29	Air Inlet Ring Gasket, PFC-2500/3000	1	92276
	Air Inlet Ring Gasket, PFC-3500/4000	1	92277
30	Junction Box	1	92281
31	Junction Box Gasket	1	92282
33	Condensate Grommet	1	92285
	Air Box and Lid Assembly, PFC-2000	1	92278
34†	Air Box and Lid Assembly, PFC-2500/3000	1	92279
	Air Box and Lid Assembly, PFC-3500/4000	1	92280
254	Washable Air Filter, PFC-2000/2500/3000	1	92269
35†-	Washable Air Filter, PFC-3500/4000	1	92270
	Items 34 and 35 replaced items 27 and	28 in draw	ring
N/S	Latch Assembly - Butterfly Clip/Latch	1	92238
N/S	Latch Assembly - Keeper	1	92239
N/S	208V + Junction Box (1 ph)	1	92269
N/S	208V + Junction Box (3 ph)	1	92270

PeerlessBoilers.com

Peerless<sup>®</sup> Series MI-e<sup>®</sup>



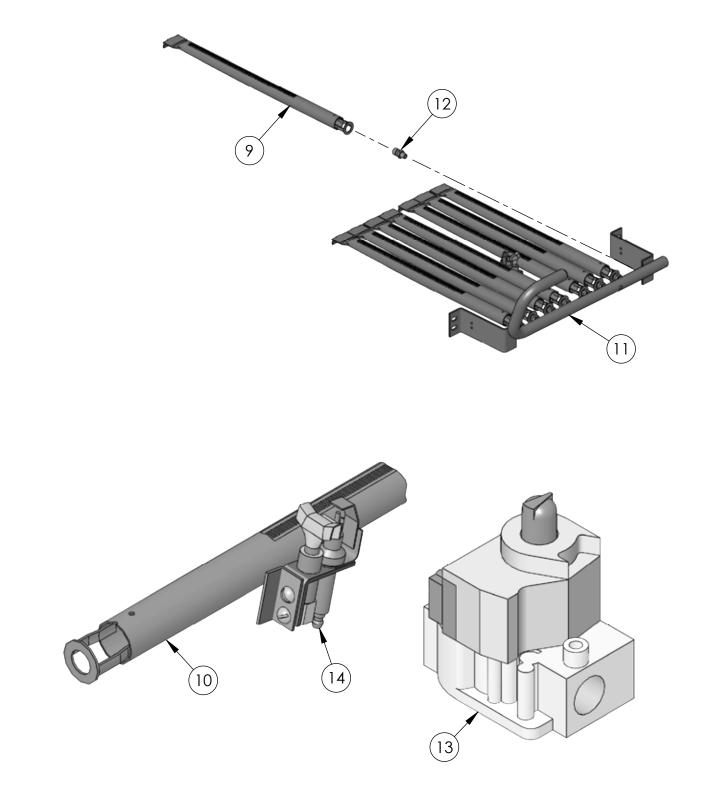


Peerless<sup>®</sup> Series MI-e<sup>®</sup>

	Description	Quantity Required	Stock Code
	Block Assembly – MI-e-03	1	90419
	Block Assembly – MI-e-04	1	90420
	Block Assembly – MI-e-05	1	90421
1	Block Assembly – MI-e-06	1	90422
	Block Assembly – MI-e-07	1	90423
	Block Assembly – MI-e-08	1	90424
	Block Assembly – MI-e-09	1	90425
	Base Assembly – MI-e-03	1	7800
	Base Assembly – MI-e-04	1	7801
	Base Assembly – MI-e-05	1	7802
2	Base Assembly – MI-e-06	1	6600
	Base Assembly – MI-e-07	1	6601
	Base Assembly – MI-e-08	1	6602
	Base Assembly – MI-e-09	1	6603
3	Base Blanket Seal, (4' to 7')	7ft.	50867
	Combustible Floor Pan Assembly – MI-e-03	☆	90700
	Combustible Floor Pan Assembly – MI-e-04	Ċ.	90701
	Combustible Floor Pan Assembly – MI-e-05	Ċ.	90702
4	Combustible Floor Pan Assembly – MI-e-06	¢.	90703
	Combustible Floor Pan Assembly – MI-e-07	¢.	90704
	Combustible Floor Pan Assembly – MI-e-08	¢.	90705
	Combustible Floor Pan Assembly – MI-e-09	¢.	90706
	Flue Collector/Draft Hood – MI-e-03	1	90510
	Flue Collector/Draft Hood – MI-e-04	1	90511
	Flue Collector/Draft Hood – MI-e-05	1	90512
5	Flue Collector/Draft Hood – MI-e-06	1	90513
	Flue Collector/Draft Hood – MI-e-07	1	90514
	Flue Collector/Draft Hood – MI-e-08	1	90515
	Flue Collector/Draft Hood – MI-e-09	1	90516
6	Flue Collector Blanket Seal (Flue Collector Blanket Seal 1/2 X 3/4) 4' to 7'	7.ft	50866
-	Flue Baffle - 8" – MI-e-03	2	51608
	Flue Baffle - 8" – MI-e-04	3	51608
	Flue Baffle - 8" – MI-e-05	4	51608
7	Flue Baffle - 8" – MI-e-06	5	51608
	Flue Baffle - 8" – MI-e-07	6	51608
	Flue Baffle - 8" – MI-e-08	7	51608
	Flue Baffle - 8" – MI-e-09	8	51608
	Jacket Assembly (Complete Jacket*) –MI-e-03	1	90630
	Jacket Assembly (Complete Jacket*) –MI-e-04	1	90631
	Jacket Assembly (Complete Jacket*) –MI-e-05	1	90632
8	Jacket Assembly (Complete Jacket*) –MI-e-06	1	90633
-	Jacket Assembly (Complete Jacket*) –MI-e-07	1	90634
	Jacket Assembly (Complete Jacket*) –MI-e-08	1	90635
	Jacket Assembly (Complete Jacket*) –MI-e-09	1	90636
16A	*Complete Jacket Consists of:		
16B 16C	Left Side Panel Right Side Panel		
16D 16E-16G	Rear Panel Top Upper Front Panel, Inner Front Baffle Panel, Removable Front Panel		







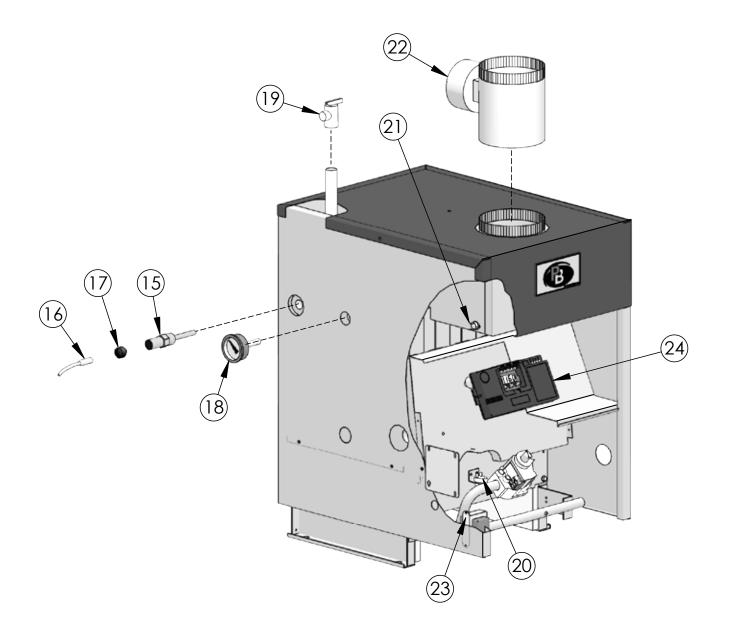




	Description	Quantity Required	Stock Code
	Steel Burners – MI-e-03	3	51537
	Steel Burners – MI-e-04	5	51537
	Steel Burners – MI-e-05	7	51537
9	Steel Burners – MI-e-06	9	51537
	Steel Burners – MI-e-07	11	51537
	Steel Burners – MI-e-08	13	51537
	Steel Burners – MI-e-09	15	51537
10	Steel Burner w/ Spark Pilot Bracket	1	51539
N/S	KIT Air Shutters w/Screws (when used), qty. 16	1	90487
	Gas Manifold – MI-e-03	1	50978
	Gas Manifold – MI-e-04	1	50979
	Gas Manifold – MI-e-05	1	50980
11	Gas Manifold – MI-e-06	1	50981
	Gas Manifold – MI-e-07	1	50954
	Gas Manifold – MI-e-08	1	50955
	Gas Manifold – MI-e-09	1	50956
	Orifice Spud, #48 Natural Gas – MI-e-03	4	
	Orifice Spud, #48 Natural Gas – MI-e-04	6	
	Orifice Spud, #48 Natural Gas – MI-e-05	8	
	Orifice Spud, #48 Natural Gas – MI-e-06	10	50894
	Orifice Spud, #48 Natural Gas – MI-e-07	12	
	Orifice Spud, #48 Natural Gas – MI-e-08	14	
12	Orifice Spud, #48 Natural Gas – MI-e-09	16	
12	Orifice Spud, #56 Lp Gas – MI-e-03	4	
	Orifice Spud, #56 Lp Gas – MI-e-04	6	
	Orifice Spud, #56 Lp Gas – MI-e-05	8	
	Orifice Spud, #56 Lp Gas – MI-e-06	10	50899
	Orifice Spud, #56 Lp Gas – MI-e-07	12	
	Orifice Spud, #56 Lp Gas – MI-e-08	14	
	Orifice Spud, #56 Lp Gas – MI-e-09	16	
	Gas Valve Spark – Natural Gas MI-03 thru MI-05, Honeywell VR8204A-2001	1	50583
	Gas Valve Spark – Natural Gas MI-03 thru MI-05, White Rodgers 36g33-530 1/2"	1	50797
13	Gas Valve Spark – Natural Gas MI-06 thru MI-09, Honeywell VR8304M-4002	1	50847
13	Gas Valve Spark – LP Gas MI-03 thru MI-05, Honeywell VR8204A-2103	1	50584
	Gas Valve Spark - LP Gas MI-03 thru MI-05, White Rodgers 36G33-531 1/2"	1	50799
	Gas Valve Spark – LP Gas MI-06 thru MI-09, Honeywell VR8304P-4314	1	50724
14	Pilot Assembly for Natural Gas, Q3481B1644	1	50996
14	Pilot Assembly for LP Gas, 3481B-1529	1	50997







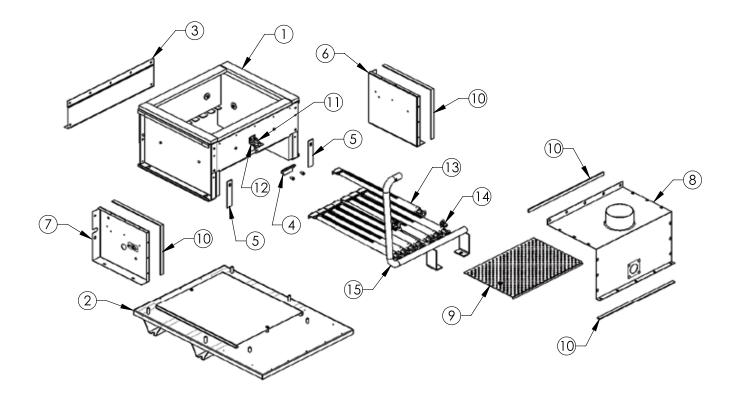


Peerless<sup>®</sup> Series MI-e<sup>®</sup>

	Description	Quantity Required	Stock Code
15	WELL 3/4" NPT Well Std Length All Sizes	1	50723
16	SENSOR HYDROLEVEL 48" All Sizes	1	50361
17	GROMMET HYDROSTAT 4200 All Sizes	1	50362
18	Temperature-Pressure Gauge All Sizes	1	51324
19	Safety Relief Valve, 30 PSI, Conbraco 10-408-05	1	50501
19	Safety Relief Valve, 50 PSI, Watts #350	¢	51028
20	Flame Roll-Out Safety Shut-Off Switch MI-e All Sizes	1	51587
21	Blocked Vent Shut-Off (Spill) Switch – MI-e All Sizes	1	90593
	5" Vent Damper – MI-e-03/04	1	90612
	6' Vent Damper – MI-e-05/06	1	90613
22	7" Vent Damper – MI-e-07	1	90614
	8' Vent Damper – MI-e-08/09	1	90615
	Harness Vent Damper MI/MIHII/MI85	1	X7132
23	Transformer, 40VA	1	50359
24	LIMIT HYDROLEVEL 4200 LWCO	1	50360
MI-E Ha	rness		
N/S	Wire Harness, Vent Damper, 4 pin to 6 pin	1	X7132
N/S	Wire Harness, Low Voltage, 9 pin	1	X7138
N/S	Wire Harness, Line Voltage, 5 pin	1	X7137
N/S	Conversion Kit, MI-e 06-09 SPRK, LP to Nat	1	X7141
MI-E Fu	el Conversion Kits	·	
N/S	Conversion Kit, MI-e-03-05 Natural Gas to LP	-	50902
N/S	Conversion Kit, MI-e-03-05 LP to Natural Gas	-	50903
N/S	Conversion Kit, MI-e 06-09 SPRK, Natural Gas to LP	-	50904
N/S	Conversion Kit, MI-e 06-09 SPRK, LP to Natural Gas	-	50905







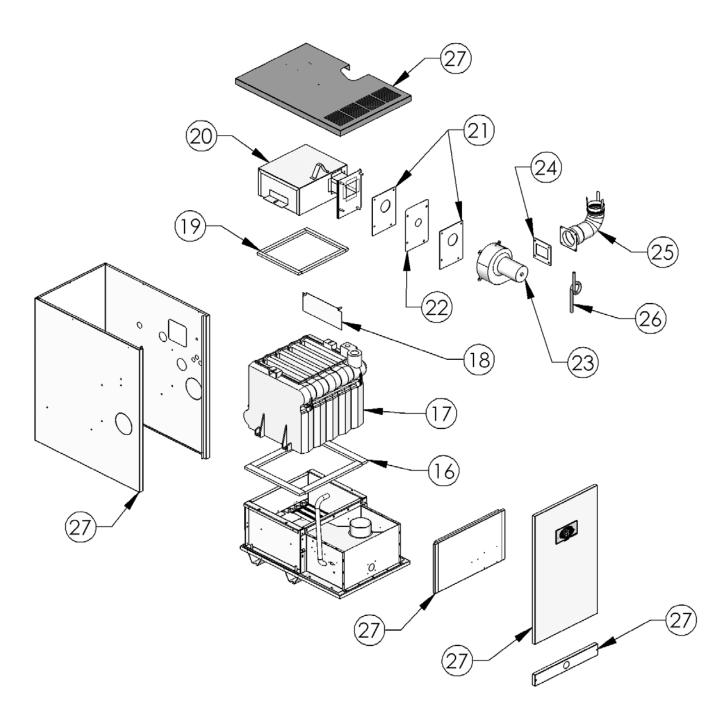


# Peerless<sup>®</sup> Series PSC//™

	Description	Quantity Required	Stock Code
	Base Assembly – PSCII-03	1	7800
1	Base Assembly – PSCII-04	1	7801
	Base Assembly – PSCII-05	1	7802
	Base Assembly – PSCII-06	1	7803
	Floor Pan – PSCII-03	1	50100
2	Floor Pan – PSCII-04	1	50101
2	Floor Pan – PSCII-05	1	50102
	Floor Pan – PSCII-06	1	50103
	Base Rear Panel Assembly – PSCII-03	1	PSC2000
2	Base Rear Panel Assembly – PSCII-04	1	PSC2000-1
3	Base Rear Panel Assembly – PSCII-05	1	PSC2000-2
	Base Rear Panel Assembly – PSCII-06	1	PSC2000-3
4	Base Observation Port Cover	1	51771
5	Base/Air Box Spacer – 92 ** Price Per 1 **	2	50152
6	Air Box Right Side	1	PSC2023
7	Air Box Left Side	1	PSC2024
	Air Box Top/Front Cover – PSCII-03	1	50143
	Air Box Top/Front Cover – PSCII-04	1	50144
8	Air Box Top/Front Cover – PSCII-05	1	50145
	Air Box Top/Front Cover – PSCII-06	1	50146
	Air Box Diffuser Screen – PSCII-03	1	PSC2025
	Air Box Diffuser Screen – PSCII-04	1	PSC2025-1
9	Air Box Diffuser Screen – PSCII-05	1	PSC2025-2
	Air Box Diffuser Screen – PSCII-06	1	PSC2025-3
10	Tape Seal Gasket, 12" x 18" , Air Box, 7ft.	7	50718
11	Flame Rollout Switch, Therm-O-Disc G4AM00_167C	1	51587
12	Flame Rollout Switch Bracket	1	50136
	Steel Burner – PSCII-03	3	51536
13	Steel Burner – PSCII-04	5	51536
13	Steel Burner – PSCII-05	7	51536
	Steel Burner – PSCII-06	9	51536
-	Burner with Pilot Bracket	1	51535
	Orifice, #48, Normal Altitude Natural Gas Only – PSCII-03	4	50894
	Orifice, #48, Normal Altitude Natural Gas Only – PSCII-04	6	50894
	Orifice, #48, Normal Altitude Natural Gas Only – PSCII-05	8	50894
14	Orifice, #48, Normal Altitude Natural Gas Only – PSCII-06	10	50894
14	Orifice, #56, Normal Altitude LP Gas Only – PSCII-03	4	50899
	Orifice, #56, Normal Altitude LP Gas Only – PSCII-04	6	50899
	Orifice, #56, Normal Altitude LP Gas Only – PSCII-05	8	50899
	Orifice, #56, Normal Altitude LP Gas Only – PSCII-06	10	50899
	Gas Manifold – PSCII-03	1	50121
45	Gas Manifold – PSCII-04	1	50122
15	Gas Manifold – PSCII-05	1	50123
	Gas Manifold – PSCII-06	1	50124



Peerless<sup>®</sup> Series PSC//™



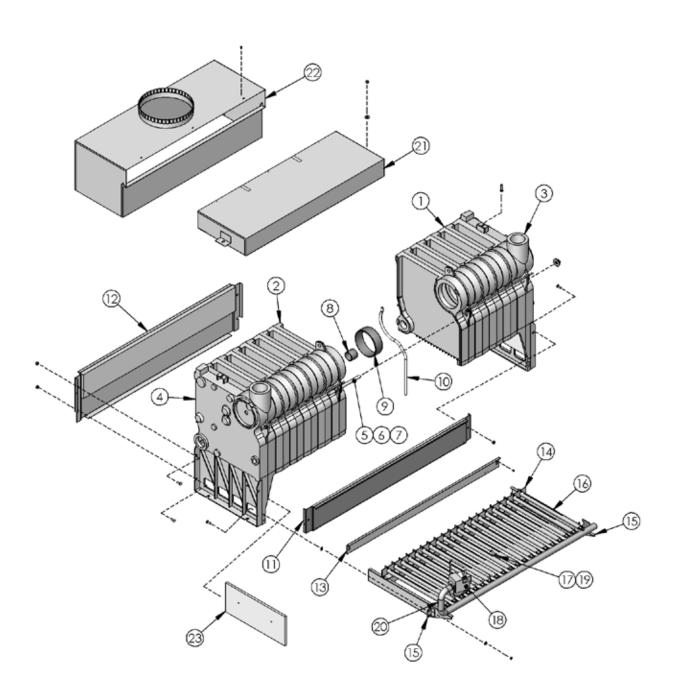


# Peerless<sup>®</sup> Series PSC//™

	Description	Quantity Required	Stock Code
16	Base Blanket Seal, (4' to 7') *Sold by the foot	7.ft	50867
	Block – PSCII-03	1	90419
17	Block – PSCII-04	1	90420
17	Block – PSCII-05	1	90421
	Block – PSCII-06	1	90422
	Flue Baffle – PSCII-03	2	51598
18	Flue Baffle – PSCII-04	3	51598
10	Flue Baffle – PSCII-05	4	51598
	Flue Baffle – PSCII-06	5	51598
19	Flue Collector Blanket Seal (, Flue Collector Blanket Seal 1/2 X 3/4) 4' to 7'	7	50866
	Flue Collector – PSCII-03	1	50171
20	Flue Collector – PSCII-04	1	50172
20	Flue Collector – PSCII-05	1	50173
	Flue Collector – PSCII-06	1	50174
21	Gasket, Orifice Plate	2	50135
	Orifice Plate, Normal Altitude Natural Gas Models Only – PSCII-03	1	PSC5017
	Orifice Plate, Normal Altitude Natural Gas Models Only – PSCII-04	1	PSC5017-1
	Orifice Plate, Normal Altitude Natural Gas Models Only – PSCII-05	1	PSC5017-2
22	Orifice Plate, Normal Altitude Natural Gas Models Only – PSCII-06	1	PSC5017-3
~~~	Orifice Plate, Normal Altitude LP Gas Models Only – PSCII-03	1	PSC5018
	Orifice Plate, Normal Altitude LP Gas Models Only – PSCII-04	1	PSC5018-1
	Orifice Plate, Normal Altitude LP Gas Models Only – PSCII-05	1	PSC5018-2
	Orifice Plate, Normal Altitude LP Gas Models Only – PSCII-06	1	PSC5018-3
23	Fan, PSCII	1	50773
24	Gasket Fan outlet, PSCII	1	PSC5019
25	3" Condensate Ell w/ Drain, PSCII, HEAT-FAB 9PSC-51185	1	51185
25a	Vent Clamp	1	51900
26	5/8 OD X 3/8 ID Silicone Tubing, 2 Ft.	2	3797
	Jacket – PSCII-03	1	90729
27	Jacket – PSCII-04	1	90730
21	Jacket – PSCII-05	1	90731
	Jacket – PSCII-06	1	90732
N/S	Ignition Control -HW, S8610M-3009, NAT	1	50672
-	Gas Valve, SV9501 M2700, Natural Gas Models Only (Smart Valve)	1	51682
-	Gas Valve, SV9501 M2064, LP Gas Models Only (Smart Valve)	1	51691
-	Honeywell VR8204A-2001 Spark Gas Valve – Natural Gas – PSCII-03-05	1	50583
-	Honeywell VR8204A2183 1/2 Spark Gas Valve - LP Gas - PSCII-03-05	1	50584
-	Honeywell VR8304M-002 Spark Gas Valve – Natural Gas – PSCII-06	1	50589
N/S	Pilot Assembly, Q3480B1644/B, NG Spark Ignition	1	50996
N/S	Pilot Assembly, Q3481B1529/B LP Spark Ignition	1	50997
N/S	Pilot Assembly, Q3480B1041, NG SV Ignition	1	51295
N/S	Pilot Assembly, Q3480B1058, LP SV Ignition	1	50205
N/S	Ignition Cable 30" SPRK, HW 394800-30, OBS	1	50640
N/S	PSCII Nat to LP Conversion Kit, SV or SPRK	1	90734
N/S	PSCII LP to Nat Conversion Kit, SV or SPRK	1	90733
-	Limit Control, L4080B1 253 (less well) (Earlier Models Only)	1	50210
N/S	LIMIT HYDROLEVEL 3200 RESET W/ LWCO	1	50334
N/S	Bracket / Sensor Assy, Hydrostat Surface Mt. 12"	1	54522
N/S	WELL 3/4" NPT Well Std Length	1	50723
N/S	Zettler ZC90113-177 Transformer & 24V Relay (Earlier Models Only)	1	50786
N/S	PRESSURE SWITCH Cleveland NS2-1104-10 .46 SET PT PSCII-03	1	50026
N/S	PRESSURE SWITCH Cleveland NS2-1104-09 .50 SET PT PSCII-04/05	1	50025
N/S	PRESSURE SWITCH Cleveland NS2-1104-08 .42 SET PT PSCII-06	1	50024
N/S	120V, Zettler Relay ZC90341, (Earlier Models Only)	1	50790
N/S	24V White Rodgers Relay 90-340 (Current Models Only)	1	50726
N/S	Safety Relief Valve 30 PSI Conbraco 10-408-05	1	50501
N/S	Safety Relief Valve 50 PSI Watts #350	×.	51028
N/S	Temperature Pressure Gauge	1	51324



Peerless<sup>®</sup> Series 63/64<sup>™</sup>





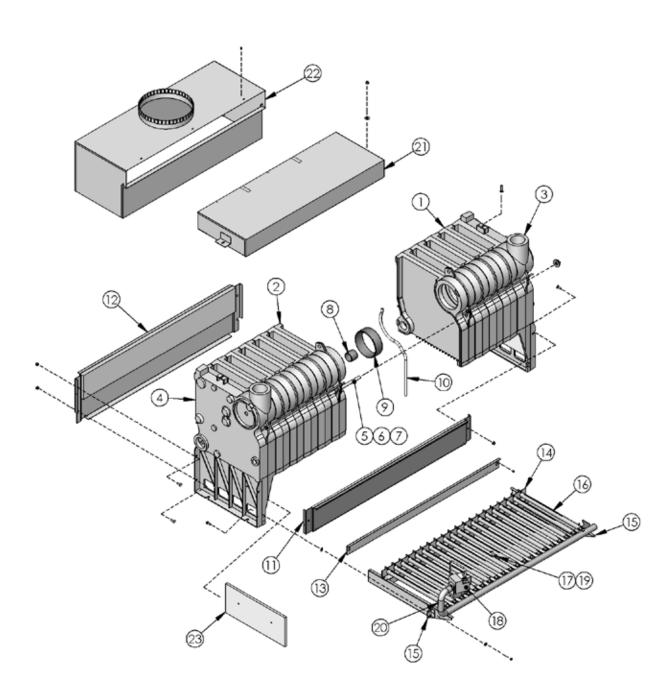
# Peerless<sup>®</sup> Series 63/64™

	Description	Quantity Required	Stock Code
1	Intermediate Section – w/out Draw Lugs	-	90028
2	Intermediate Section – w/ Draw Lugs (64)	-	90029
3	Right Hand Section	1	90030
4	Left Hand Section	1	90031
5	Draw Rod 5/8"-11 x 8" (64)	3	7797
6	Draw Rod Nut 5/8"-11 (64)	6	51567
7	Draw Rod Washer (64)	6	7289
8	2" Push Nipple	1	51543
9	6" Push Nipple	1	51546
10	High Temperature Sealing Rope 1/2", ** Price per Foot **	4.ft	51211
N/S	64 Split Block Assy. Kit w/ Hardware & Rope	1	90899
-	63-03L Block Assembly	1	90684
	63-03 Block Assembly	1	90684
-	63-04L Block Assembly	1	90685
-	63-04 Block Assembly	1	90685
-	63-05L Block Assembly	1	90686
-	63-05 Block Assembly	1	90686
-	63-06 Block Assembly	1	90687
-	Left Hand 63-06 Split Block (3)	1	94089
-	Left Hand 64-07 Split Block, (4)	1	90904
-	Right Hand 64-07 Split Block, (3)	1	90906
-	Left Hand 64-08 Split Block, (4) Right Hand 64-08 Split Block, (4)	1	90904
-	Left Hand 64-09 Split Block, (4)	1	90907
-	Right Hand 64-09 Split Block, (4)	1	90904 90908
-	Left Hand 64-10 Split Block, (6)	1	90908
	Right Hand 64-10 Split Block, (4)	1	90907
-	Left Hand 64-11 Split Block, (6)	1	90905
-	Right Hand 64-11 Split Block, (5)	1	90908
-	Left Hand 64-12 Split Block, (6)	1	90905
_	Right Hand 64-12 Split Block, (6)	1	90909
	Base Front Panel Assembly – 63-03	1	50324
	Base Front Panel Assembly – 63-04	1	50325
	Base Front Panel Assembly – 63-05	1	50326
	Base Front Panel Assembly – 63-06	1	50327
	Base Front Panel Assembly – 64-07	1	50328
11	Base Front Panel Assembly – 64-08	1	50329
	Base Front Panel Assembly – 64-09	1	50330
	Base Front Panel Assembly – 64-10	1	50331
	Base Front Panel Assembly – 64-11	1	50332
	Base Front Panel Assembly – 64-12	1	50333
	Base Rear Panel Assembly – 63-03	1	61180
	Base Rear Panel Assembly – 63-04	1	61181
	Base Rear Panel Assembly – 63-05	1	61182
	Base Rear Panel Assembly – 63-06	1	61183
12	Base Rear Panel Assembly – 64-07	1	61184
'2	Base Rear Panel Assembly – 64-08	1	61185
[	Base Rear Panel Assembly – 64-09	1	61186
[	Base Rear Panel Assembly – 64-10	1	61187
[	Base Rear Panel Assembly – 64-11	1	61188
	Base Rear Panel Assembly – 64-12	1	61189

	Description	Quantity Required	Stock Code
	Burner Access Panel – 63-03	1	50271
	Burner Access Panel – 63-04	1	50272
	Burner Access Panel – 63-05	1	50273
	Burner Access Panel – 63-06	1	50274
13	Burner Access Panel – 64-07	1	50275
13 -	Burner Access Panel – 64-08	1	50276
	Burner Access Panel – 64-09	1	50277
	Burner Access Panel – 64-10	1	50278
	Burner Access Panel – 64-11	1	50279
	Burner Access Panel – 64-12	1	50280
13a	Flame Rollout Switch G4AM0600167C	1	51587
	Burner Tray Rear Support – 63-03	1	50300
	Burner Tray Rear Support – 63-03L	1	50301
	Burner Tray Rear Support – 63-04	1	50302
	Burner Tray Rear Support – 63-04L	1	50303
	Burner Tray Rear Support – 63-05	1	50304
	Burner Tray Rear Support – 63-05L	1	50305
14	Burner Tray Rear Support – 63-06	1	50306
F	Burner Tray Rear Support – 64-07	1	50307
F	Burner Tray Rear Support – 64-08	1	50308
F	Burner Tray Rear Support – 64-09	1	50309
F	Burner Tray Rear Support – 64-10	1	50310
F	Burner Tray Rear Support – 64-11	1	50311
F	Burner Tray Rear Support – 64-12	1	50312
	Burner Tray Left Side Rail	1	50296
15 -	Burner Tray Right Side Rail	1	50295
	Burner – 63-03L	2	50192
	Burner – 63-03	3	50192
F	Burner – 63-04L	4	50192
F	Burner – 63-04	5	50192
F	Burner – 63-05L	6	50192
	Burner – 63-05	7	50192
16	Burner – 63-06	9	50192
-	Burner – 64-07	11	50192
F	Burner – 64-08	13	50192
F	Burner – 64-09	15	50192
F	Burner – 64-10	17	50192
╞	Burner – 64-11	19	50192
╞	Burner – 64-12	21	50192
-+	Burner with Pilot Bracket (Standing)	1	50162
17 -	Burner with Pilot Bracket (Spark)	1	50163



Peerless<sup>®</sup> Series 63/64<sup>™</sup>





# Peerless<sup>®</sup> Series 63/64™

	Description	Quantity Required	Stock Code
	Gas Valve – NAT-STDG 63-05/06 Honeywell VR8300A-4003	1	50587
ł	Gas Valve – NAT-SPRK 63-05 thru 63-08 64-07/08 Honeywell VR8304M-4002	1	50589
ľ	Gas Valve – NAT-SPRK 63-03, 63-04 Honeywell VR8204A-2001	1	50583
	Gas Valve – NAT-SPRK 64-09 thru 64-12 7000DERHC Robert Shaw	1	50247
	Gas Valve – LP-STDG 63-03, 63-04 Honeywell VR8200A2124/U	1	50842
18	Gas Valve – LP-STDG 63-05, 63-06 Honeywell VR8300A-401 1	1	50588
	Gas Valve – LP-SPRK 64-05, 64-06 Honeywell VR8304M-4010	1	50590
	Gas Valve – LP-STDG 64-07, 64-08 Honeywell VR8300C-4035	1	91333
	Gas Valve – LP-SPRK 64-07, 64-08 Honeywell VR8304P-4314	1	50724
	Gas Valve – LP-SPRK 63-03, 63-04 Honeywell VR8204A-2183	1	50584
	*denotes valve requires L62 Pilot Module, 9& 11 Section, Obs, NLA	1	50755
	Pilot Assembly NAT-STDG 63-03 thru 63-06 5CH Robert Sha	1	50248
	Pilot Assembly NAT-STDG 64-07 thru 64-12 Honeywell Q327A1626	1	50677
19	Pilot Assembly NAT-SPRK 63/64 Honeywell Q3481B1644/B w/ Cable	1	50996
	Pilot Assembly LP-STDG 63-03 thru 63-06 5CH Robert shaw,Obs, NLA	1	50249
	Pilot Assembly LP-STDG 64-07 thru 64-12 Honeywell Q327A-1 14	1	50557
	Pilot Assembly LP-SPRK 63/64 Honeywell Q348A-1358	1	50997
N/S	Ignition Cable Honeywell 394800-30	1	50640
N/S	Vent Safety Switch (3L, 3, 4L) 1 NT08L-5621-210°F	1	50040
N/S	Vent Safety Switch (4-12; not 4L) 1 NT08L-5621 -230°F	1	50041
N/S	Ignition Control (non-CSD) UT1 003-632A, (Obsolete)	¢	TT703
N/S	Ignition Control, Capable Controls	1	50767
N/S	Ignition Control,Capable Controls (CSD)	1	50732
-	Thermocouple K1 6BA-24D (24) 3-6	1	50838
-	Thermocouple K1 5DA-36 (36) 9-11	1	50839
	Gas Manifold – 63-03	1	50264
	Gas Manifold – 63-03L	1	50265
	Gas Manifold – 63-04	1	50266
	Gas Manifold – 63-04L	1	50267
	Gas Manifold – 63-05	1	50268
ļ	Gas Manifold – 63-05L	1	50269
20	Gas Manifold – 63-06	1	50270
ļ	Gas Manifold – 64-07 Assembly Kit	1	90411
	Gas Manifold – 64-08 Assembly Kit	1	90412
ļ	Gas Manifold – 64-09 Assembly Kit	1	90413
ļ	Gas Manifold – 64-10 Assembly Kit	1	90414
[	Gas Manifold – 64-11 Assembly Kit	1	90415
	Gas Manifold – 64-12 Assembly Kit	1	90416

Flue Collector - 63-04         1         50283           Flue Collector - 63-05         1         50285           Flue Collector - 63-05         1         50285           Flue Collector - 63-06         1         50285           Flue Collector - 64-07         1         50289           Flue Collector - 64-07         1         50289           Flue Collector - 64-09         1         50290           Flue Collector - 64-10         1         50293           Flue Collector - 64-11         1         50293           Flue Collector - 64-11         1         50292           Flue Collector - 64-12         1         50367           Draft Hood - 63-03 Current w/ Reducer         1         50367           Draft Hood - 63-06 Current w/ Reducer         1         50368           Draft Hood - 64-07         1         50250           Draft Hood - 64-07         1         50260           Draft Hood - 64-10         1         50261           Draft Hood - 64-12         1         50263           Draft Hood - 64-12         1         50263           Draft Hood - 64-12         1         50263           STDG 63 series         90067         90068           S		Description	Quantity Required	Stock Code
Flue Collector - 63-04         1         50283           Flue Collector - 63-05         1         50285           Flue Collector - 63-05         1         50285           Flue Collector - 63-06         1         50286           Flue Collector - 64-07         1         50286           Flue Collector - 64-08         1         50290           Flue Collector - 64-09         1         50290           Flue Collector - 64-10         1         50293           Flue Collector - 64-11         1         50293           Flue Collector - 64-12         1         50293           Draft Hood - 63-03 Current W/ Reducer         1         50367           Draft Hood - 63-05 Current W/ Reducer         1         50368           Draft Hood - 63-06 Current W/ Reducer         1         50368           Draft Hood - 64-07         1         50285           Draft Hood - 64-10         1         50260           Draft Hood - 64-11         1         50263           Draft Hood - 64-12         1         50263           Draft Hood - 64-13         50260         50261           Draft Hood - 64-141         1         50263           SPRK 63         90027         5926         50262 </td <td></td> <td>Flue Collector – 63-03</td> <td>1</td> <td>50281</td>		Flue Collector – 63-03	1	50281
Flue Collector - 63-04L         1         50284           Flue Collector - 63-05         1         50285           Flue Collector - 63-06         1         50286           Flue Collector - 64-07         1         50286           Flue Collector - 64-07         1         50289           Flue Collector - 64-07         1         50280           Flue Collector - 64-01         1         50290           Flue Collector - 64-11         1         50292           Flue Collector - 64-12         1         50287           Draft Hood - 63-03 OBSOLETE         1         50367           Draft Hood - 63-05 OBSOLETE         1         50367           Draft Hood - 63-05 Current w/ Reducer         1         50368           Draft Hood - 63-05 Current w/ Reducer         1         50286           Draft Hood - 64-08         1         50280           Draft Hood - 64-09         1         50268           Draft Hood - 64-10         1         50261           Draft Hood - 64-10         1         50262           Draft Hood - 64-11         1         50262           Orversion Kits Natural to LP Gas         90063         90227           SPRK 63         90063         90027		Flue Collector – 63-03L	1	50282
Flue Collector - 63-05         1         50285           Plue Collector - 63-06         1         50285           Flue Collector - 64-07         1         50286           Flue Collector - 64-07         1         50287           Flue Collector - 64-09         1         50289           Flue Collector - 64-10         1         50293           Flue Collector - 64-11         1         50293           Draft Hood - 63-03 Current w/ Reducer         1         50367           Draft Hood - 63-06 Current w/ Reducer         1         50367           Draft Hood - 63-05 Current w/ Reducer         1         50283           Draft Hood - 63-06 Current w/ Reducer         1         50260           Draft Hood - 63-06 Current w/ Reducer         1         50263           Draft Hood - 64-07         1         50263           Draft Hood - 64-08         1         50263           Draft Hood - 64-10         1         50263           Draft Hood - 64-11         1         50263           Draft Hood - 64-12         1         50263           SPRK Ko STDG 64-07, 64-08         90227         90068           SPRK Ko STDG 64-07, 64-08         90227         900525           Conversion Kit LP to Natural Gas<		Flue Collector – 63-04	1	50283
Flue Collector - 63-05L         1         50286           21         Flue Collector - 63-06         1         50287           Flue Collector - 64-07         1         50288           Flue Collector - 64-08         1         50289           Flue Collector - 64-09         1         50290           Flue Collector - 64-10         1         50293           Flue Collector - 64-11         1         50292           Flue Collector - 64-12         1         50292           Draft Hood - 63-03 OBSOLETE         1         50367           Draft Hood - 63-05 Current w/ Reducer         1         50369           Draft Hood - 63-05 Current w/ Reducer         1         50369           Draft Hood - 63-05 Current w/ Reducer         1         50250           Draft Hood - 64-07         1         50263           Draft Hood - 64-08         1         50263           Draft Hood - 64-11         1         50263           Draft Hood - 64-12         1         50263           Draft Hood - 64-12         1         50263           Draft Hood - 64-12         1         50263           SPRK to STDG 64-07, 64-08         900267         90057           SPRK 63         90057         9		Flue Collector – 63-04L	1	50284
21         Flue Collector - 63-06         1         50287           Flue Collector - 64-07         1         50289           Flue Collector - 64-09         1         50290           Flue Collector - 64-10         1         50290           Flue Collector - 64-11         1         50290           Flue Collector - 64-12         1         50283           Draft Hood - 63-03 OBSOLETE         1         50367           Draft Hood - 63-05 OBSOLETE         1         50367           Draft Hood - 63-05 Current w/ Reducer         1         50368           Draft Hood - 63-05 Current w/ Reducer         1         50268           Draft Hood - 64-03         1         50269           Draft Hood - 64-07         1         50268           Draft Hood - 64-08         1         50268           Draft Hood - 64-10         1         50268           Draft Hood - 64-12         1         50263           Draft Hood - 64-12         1         50263           Draft Hood - 64-12         1         50263           SPRK 63         90070         90523           Conversion Kits Natural to LP Gas         90052           Conversion Kits Std to CSD-1 (Ignition Only)         9052		Flue Collector – 63-05	1	50285
21         Flue Collector - 63-06         1         50287           Flue Collector - 64-07         1         50289           Flue Collector - 64-09         1         50290           Flue Collector - 64-10         1         50290           Flue Collector - 64-11         1         50290           Flue Collector - 64-12         1         50283           Draft Hood - 63-03 OBSOLETE         1         50367           Draft Hood - 63-05 OBSOLETE         1         50367           Draft Hood - 63-05 Current w/ Reducer         1         50368           Draft Hood - 63-05 Current w/ Reducer         1         50268           Draft Hood - 64-03         1         50269           Draft Hood - 64-07         1         50268           Draft Hood - 64-08         1         50268           Draft Hood - 64-10         1         50268           Draft Hood - 64-12         1         50263           Draft Hood - 64-12         1         50263           Draft Hood - 64-12         1         50263           SPRK 63         90070         90523           Conversion Kits Natural to LP Gas         90052           Conversion Kits Std to CSD-1 (Ignition Only)         9052		Flue Collector – 63-05L	1	50286
Flue Collector - 64-07         1         50288           Flue Collector - 64-08         1         50290           Flue Collector - 64-10         1         50290           Flue Collector - 64-11         1         50290           Flue Collector - 64-12         1         50292           Draft Hood - 63-03 OBSOLETE         1         50252           Draft Hood - 63-05 CUrrent w/ Reducer         1         50367           Draft Hood - 63-05 CUrrent w/ Reducer         1         50368           Draft Hood - 63-05 COBSOLETE         1         50252           Draft Hood - 63-05 CUrrent w/ Reducer         1         50368           Draft Hood - 64-07         1         50258           Draft Hood - 64-08         1         50252           Draft Hood - 64-10         1         50260           Draft Hood - 64-11         1         50263           Draft Hood - 64-12         1         50263           Draft Hood - 64-13         1         50263           STDG 63 series         90068         90227           SPRK 63         900263         90067           SPRK 64         90525         90067           SPRK 64-07 thru 64-12         90052         90069	21		1	50287
Flue Collector - 64-08         1         50289           Flue Collector - 64-08         1         50290           Flue Collector - 64-10         1         50290           Flue Collector - 64-11         1         50293           Draft Hood - 63-03 OBSOLETE         1         50293           Draft Hood - 63-03 Current w/ Reducer         1         50367           Draft Hood - 63-04 Current w/ Reducer         1         50367           Draft Hood - 63-05 OBSOLETE         1         50258           Draft Hood - 63-05 Current w/ Reducer         1         50367           Draft Hood - 63-06 Current w/ Reducer         1         50258           Draft Hood - 64-07         1         50269           Draft Hood - 64-07         1         50263           Draft Hood - 64-10         1         50263           Draft Hood - 64-11         1         50263           Draft Hood - 64-12         1         50263           STDG 63 series         1         90068           SPRK to STDG 64-07, 64-08         1         90227           SPRK 63         1         90052           Conversion Kits Natural to LP Gas         1         90052           Conversion Kits Vt to CSD 64 N40 Gas         1			1	
Flue Collector - 64-09         1         50290           Flue Collector - 64-10         1         50291           Flue Collector - 64-11         1         50293           Flue Collector - 64-12         1         50293           Draft Hood - 63-03 OBSOLETE         1         50367           Draft Hood - 63-05 OBSOLETE         1         50367           Draft Hood - 63-05 OBSOLETE         1         50368           Draft Hood - 63-06 Current w/ Reducer         1         50369           Draft Hood - 64-05 OBSOLETE         1         50269           Draft Hood - 64-07         1         50250           Draft Hood - 64-07         1         50269           Draft Hood - 64-10         1         50261           Draft Hood - 64-12         1         50263           Conversion Kits Natural to LP Gas         90068           SPRK to STDG 64-07, 64-08         90227           SPRK 63         90027           SPRK 63         90027           SPRK 64         90525           Conversion Kits Stdt or SD-1 (Ignition Only)           Conversion Kits Stdt or SD-1 (Ignition Only)           Field Kit Std -Natior CSD-64 N40 Gas         90740           Field Kit Std LP to CSD 64 LP53 Gas         9			-	
Flue Collector - 64-10         1         50291           Flue Collector - 64-11         1         50292           Flue Collector - 64-12         1         50293           Draft Hood - 63-03 OBSOLETE         1         50367           Draft Hood - 63-05 OBSOLETE         1         50367           Draft Hood - 63-05 Current w/ Reducer         1         50367           Draft Hood - 63-05 Current w/ Reducer         1         50369           Draft Hood - 63-06 Current w/ Reducer         1         50258           Draft Hood - 64-07         1         50268           Draft Hood - 64-08         1         50269           Draft Hood - 64-10         1         50262           Draft Hood - 64-11         1         50263           Draft Hood - 64-12         1         50263           Draft Hood - 64-13         1         50263           Draft Hood - 64-141         1         50263           Draft Hood - 64-12         1         50263           SPRK 63         90027         5926           SPRK 63         90227         5926           SPRK 63         90227         90525           Conversion Kits Dator CSD 64-07, 64-08         90227           SPRK 64			=	
Flue Collector - 64-11         1         50293           Flue Collector - 64-12         1         50293           Draft Hood - 63-03 OBSOLETE         1         50252           Draft Hood - 63-03 Current w/ Reducer         1         50367           Draft Hood - 63-05 CURRENt w/ Reducer         1         50368           Draft Hood - 63-05 CURRENt w/ Reducer         1         50368           Draft Hood - 64-07         1         50256           Draft Hood - 64-08         1         50269           Draft Hood - 64-07         1         50260           Draft Hood - 64-07         1         50260           Draft Hood - 64-11         1         50262           Draft Hood - 64-12         1         50263           SPRK fo STDG 64-07, 64-08         90227         90525           Conversion Kit LP to Natural Gas         90067         90525           Conversion Kit LP to Natural Gas         90064         90226           SPRK 63         90052         90064			-	
Flue Collector - 64-12         1         50293           Draft Hood - 63-03 OBSOLETE         1         50252           Draft Hood - 63-03 Current w/ Reducer         1         50367           Draft Hood - 63-05 OBSOLETE         1         50367           Draft Hood - 63-05 Current w/ Reducer         1         50368           Draft Hood - 63-06 Current w/ Reducer         1         50369           Draft Hood - 64-06         1         50258           Draft Hood - 64-07         1         50261           Draft Hood - 64-08         1         50262           Draft Hood - 64-09         1         50263           Draft Hood - 64-10         1         50263           Draft Hood - 64-11         1         50263           Draft Hood - 64-12         1         50263           Oraft Hood - 64-12         1         50263           Conversion Kits Natural to LP Gas         90068         90227           SPRK 63         900227         90052           Conversion Kit LP to Natural Gas         90067           SPRK 64         90226         90052           Conversion Kits Std to CSD 64 N40 Gas         90052           Conversion Kits Std to CSD 64 N40 Gas         90740           Tim			-	
Draft Hood – 63-03 OBSOLETE         1         50252           Draft Hood – 63-03 Current w/ Reducer         1         50367           Draft Hood – 63-05 OBSOLETE         1         50256           Draft Hood – 63-05 Current w/ Reducer         1         50367           Draft Hood – 63-05 Current w/ Reducer         1         50368           Draft Hood – 63-06 Current w/ Reducer         1         50258           Draft Hood – 64-07         1         50258           Draft Hood – 64-09         1         50268           Draft Hood – 64-09         1         50262           Draft Hood – 64-10         1         50263           Draft Hood – 64-12         1         50263           Draft Hood – 64-12         1         50263           Draft Hood – 64-12         1         50263           STDG 63 series         90067         90052           Conversion Kits Natural to LP Gas         90027           SPRK 63         90067         90052           Conversion Kits Std to CSD-1 (Ignition Only)         Field Kit Std -Nat to CSD 64-07, 64-08         900226           SPRK 63         90069         SPRK 63         90070           SPRK 63         90052         90047           Field Kit Std -Nat to				
Draft Hood - 63-03 Current w/ Reducer         1         50367           Draft Hood - 63-05 OBSOLETE         1         50256           Draft Hood - 63-05 OBSOLETE         1         50367           Draft Hood - 63-05 Current w/ Reducer         1         50368           Draft Hood - 63-06 Current w/ Reducer         1         50368           Draft Hood - 64-07         1         50258           Draft Hood - 64-08         1         50269           Draft Hood - 64-11         1         50262           Draft Hood - 64-12         1         50263           Draft Hood - 64-11         1         50263           Draft Hood - 64-12         1         50263           Draft Hood - 64-13         1         50263           Draft Hood - 64-14         1         50266           Orversion Kits Natural to LP Gas         90067           SPRK 63         90067         90525           Conversion Kit LP to Natural Gas         90067           SPRK 63         90067         908740           SPRK 63         90052         90067           SPRK 64         90052         90067           SPRK 64         90052         90067           SPRK 64         90067         9006				
Draft Hood – 63-04 Current w/ Reducer         1         50347           Draft Hood – 63-05 OBSOLETE         1         50256           Draft Hood – 63-05 Current w/ Reducer         1         50368           Draft Hood – 63-06 Current w/ Reducer         1         50368           Draft Hood – 64-07         1         50258           Draft Hood – 64-08         1         50259           Draft Hood – 64-10         1         50269           Draft Hood – 64-11         1         50263           Draft Hood – 64-12         1         50263           Draft Hood – 64-13         1         50266           Draft Hood – 64-10         1         7956           Conversion Kits Natural to LP Gas         90067         90068           –         STDG 63 series         2         90070           –         SPRK 63         2         90067           –         SPRK 63         90067         90525           Conversion Kit LP to Natural Gas         2         90052           Conversion Kits Std to CSD-1 (Ignition Only)         90740           –         SPRK 63-07 thru 64-12         2         90052           Conversion Kits Std to CSD 64 N40 Gas         2         90740 <t< td=""><td></td><td></td><td></td><td></td></t<>				
Draft Hood – 63-05 OBSOLETE         1         50256           Draft Hood – 63-05 Current w/ Reducer         1         50368           Draft Hood – 63-06 Current w/ Reducer         1         50368           Draft Hood – 64-07         1         50258           Draft Hood – 64-09         1         50269           Draft Hood – 64-10         1         50269           Draft Hood – 64-11         1         50263           Draft Hood – 64-12         1         50263           STDG 63 series         \$90068         90227           SPRK 63         \$90070         \$90525           Conversion Kits Natural to LP Gas         \$90052           SPRK 63         \$90067         \$90525           Conversion Kit LP to Natural Gas         \$90067           SPRK 64         \$90052         \$90067           SPRK 63         \$90067         \$90067           SPRK 64         \$90052         \$90069           SPRK 63         \$90070         \$90052           Conversion Kits Std to CSD -4 (Ignition Only)         \$90740 </td <td></td> <td></td> <td></td> <td></td>				
Draft Hood – 63-05 Current w/ Reducer         1         50368           Draft Hood – 63-06 Current w/ Reducer         1         50269           Draft Hood – 64-07         1         50258           Draft Hood – 64-08         1         50220           Draft Hood – 64-09         1         502260           Draft Hood – 64-10         1         50269           Draft Hood – 64-11         1         50263           Z3         Insulation Board         1         7956           Conversion Kits Natural to LP Gas         90068         90027           STDG 63 series         90068         90525           Conversion Kits Natural to LP Gas         90067         90525           Conversion Kit LP to Natural Gas         90067         90525           Conversion Kit LP to Natural Gas         90067         90525           Conversion Kit Std to CSD 64-07, 64-08         90226         90069           SPRK 63         90067         90052         90069           SPRK 64-07 thru 64-12         90052         90052           Conversion Kits Std to CSD 64 N40 Gas         90740         90740           Field Kit Std -Na to CSD 64 LP53 Gas         90741           Vevt Dampers         90616         90616			-	
22         Draft Hood – 63-06 Current W/ Reducer         1         50369           Draft Hood – 64-07         1         50258           Draft Hood – 64-08         1         50259           Draft Hood – 64-09         1         50260           Draft Hood – 64-10         1         50261           Draft Hood – 64-11         1         50263           Z3         Insulation Board         1         7956           Conversion Kits Natural to LP Gas         90068         900227           –         STDG 63 series         90067         90067           –         SPRK to STDG 64-07, 64-08         90227         90067           –         SPRK 63         90067         90067           –         SPRK 64         900227         90052           Conversion Kit LP to Natural Gas         90067         90067           –         SPRK 63         90067         90068           –         STDG 63         90067         90052           Conversion Kits Std to CSD-1 (Ignition Only)         Field Kit Std -Nat to CSD 64 N40 Gas         900740           –         SPRK 63         900740         90052           Conversion Kits Std to CSD 64 N40 Gas         90741         90613 <tr< td=""><td></td><td></td><td>-</td><td></td></tr<>			-	
22         Draft Hood – 64-07         1         50258           Draft Hood – 64-08         1         50259           Draft Hood – 64-09         1         50260           Draft Hood – 64-10         1         50261           Draft Hood – 64-11         1         50263           Z3         Insulation Board         1         7956           Conversion Kits Natural to LP Gas         90068         90227           SPRK 63 series         \$ 90070         90525           Conversion Kit LP to Natural Gas         900525         90067           SPRK 63         \$ 90052         90069         90525           Conversion Kit LP to Natural Gas         \$ 90069         90525           Conversion Kit Std to CSD-1 (Ignition Only)         900740         \$ 90069           SPRK 63         \$ 90069         90525           Conversion Kit Std to CSD 64 N40 Gas         \$ 900740           Field Kit Std -Nat to CSD 64 N40 Gas         \$ 90740           Field Kit Std -Nat to CSD 64 N40 Gas         \$ 90741           Vent Dampers         \$ 63-03 = Effikal-RVGP-8BK         1         90613           G3-04 = Effikal-RVGP-9BK         1         90614         \$ 63-05         \$ 50168           G3-05 = Effikal-RVGP-9BK			-	
Draft Hood – 64-07         1         50258           Draft Hood – 64-08         1         50259           Draft Hood – 64-09         1         50260           Draft Hood – 64-10         1         50261           Draft Hood – 64-11         1         50263           Z3         Insulation Board         1         7956           Conversion Kits Natural to LP Gas         90068         90227           SPRK to STDG 64-07, 64-08         ♀         90277           SPRK 63         ♀         90070           SPRK 63         ♀         90067           SPRK 63         ♀         90067           SPRK 63         ♀         90052           Conversion Kits Std to CSD-1 (Ignition Only)         ●           Field Kit Std -Nat to CSD 64 N40 Gas Trim/Ign Sys	22	Draft Hood – 63-06 Current w/ Reducer	-	50369
Draft Hood – 64-09         1         50260           Draft Hood – 64-10         1         50261           Draft Hood – 64-12         1         50263           23         Insulation Board         1         7956           23         Insulation Board         1         7956           Conversion Kits Natural to LP Gas         90068         90227           SPRK to STDG 64-07, 64-08         ♀         90070           SPRK 63         ♀         90070           SPRK 64         ♀         90525           Conversion Kit LP to Natural Gas         ♀         90067           SPRK to STDG 64-07, 64-08         ♀         90226           SPRK to STDG 64-07, 64-08         ♀         90069           SPRK 63         ♀         90069           SPRK 63         ♀         90067           SPRK 64         ♀         90067           SPRK 64         ♀         90069           SPRK 64         ♀         90067           SPRK 63         ♀         90069           SPRK 64         ♀         90052           Conversion Kits Std to CSD-1 (Ignition Only)            -         Field Kit Std LP to CSD 64 LP53 Gas         ♀	~~		1	50258
Draft Hood – 64-10         1         50261           Draft Hood – 64-11         1         50262           Draft Hood – 64-12         1         50263           23         Insulation Board         1         7956           Conversion Kits Natural to LP Gas         90068         90227           STDG 63 series         ∅         90227           SPRK to STDG 64-07, 64-08         ∅         90070           SPRK 63         ∅         90070           SPRK 64         ∅         900525           Conversion Kit LP to Natural Gas         ∅         90067           SPRK 64         ∅         90067           SPRK 63         ∅         90069           SPRK 64         ∅         90069           SPRK 64.07 thru 64-12         ∅         90069           SPRK 64.07 thru 64-12         ∅         90069           SPRK 64.07 thru 64-12         ∅         90070           -         Field Kit Std LP to CSD 64 N40 Gas         ∅           Trim/Ign Sys         ∅         90740           -         Field Kit Std LP to CSD 64 LP53 Gas         ∅           Trim/Ign Sys         ∅         90614           63-03 - Effikal-RVGP-6BK         1		Draft Hood – 64-08	1	50259
Draft Hood – 64-11         1         50262           Draft Hood – 64-12         1         50263           23         Insulation Board         1         7956           Conversion Kits Natural to LP Gas         90068           –         STDG 63 series         90227           –         SPRK to STDG 64-07, 64-08         90227           –         SPRK 63         90070           –         SPRK 64         90525           Conversion Kit LP to Natural Gas         90069           –         STDG 63         90069           –         SPRK 64         90525           Conversion Kits Std to CSD-1 (Ignition Only)         90052           –         SPRK 63         90069           –         SPRK 64-07 thru 64-12         30052           Conversion Kits Std to CSD-1 (Ignition Only)         90740           –         Field Kit Std LP to CSD 64 LP53 Gas Trim/Ign Sys         90741           Vent Dampers         90614         90613           –         63-03 – Effikal-RVGP-6BK         1         90614           –         63-04 – Effikal-RVGP-9BK         1         90616           Jackets         90616         50168         50168           –		Draft Hood – 64-09	1	50260
Draft Hood – 64-11         1         50262           Draft Hood – 64-12         1         50263           23         Insulation Board         1         7956           Conversion Kits Natural to LP Gas         90068           –         STDG 63 series         90227           –         SPRK to STDG 64-07, 64-08         90227           –         SPRK 63         90070           –         SPRK 64         90525           Conversion Kit LP to Natural Gas         90069           –         STDG 63         90069           –         SPRK 64         90525           Conversion Kits Std to CSD-1 (Ignition Only)         90052           –         SPRK 63         90069           –         SPRK 64-07 thru 64-12         30052           Conversion Kits Std to CSD-1 (Ignition Only)         90740           –         Field Kit Std LP to CSD 64 LP53 Gas Trim/Ign Sys         90741           Vent Dampers         90614         90613           –         63-03 – Effikal-RVGP-6BK         1         90614           –         63-04 – Effikal-RVGP-9BK         1         90616           Jackets         90616         50168         50168           –		Draft Hood – 64-10	1	50261
Draft Hood – 64-12         1         50263           23         Insulation Board         1         7956           Conversion Kits Natural to LP Gas           -         STDG 63 series         \$\$         90068           -         SPRK to STDG 64-07, 64-08         \$\$         90227           -         SPRK 63         \$\$         90070           -         SPRK 64         \$\$         90525           Conversion Kit LP to Natural Gas           -         STDG 63         \$\$         90067           -         SPRK 64         90226         90069           -         SPRK 64-07 thru 64-12         \$\$         90052           Conversion Kits Std to CSD-1 (Ignition Only)           -         Field Kit Std -Nat to CSD 64 N40 Gas Trim/Ign Sys         \$\$         90740           -         Field Kit Std LP to CSD 64 LP53 Gas Trim/Ign Sys         \$\$         90741           -         63-03 - Effikal-RVGP-6BK         1         90613           -         63-04 - Effikal-RVGP-9BK         1         90614           -         63-05 - Effikal-RVGP-9BK         \$\$         50167           -         63-06 - Effikal-RVGP-9BK         \$\$         50168			1	50262
23         Insulation Board         1         7956           Conversion Kits Natural to LP Gas         90068           STDG 63 series         \$ 90070           SPRK to STDG 64-07, 64-08         \$ 90227           SPRK 63         90070           SPRK 63         900525           Conversion Kit LP to Natural Gas         90068           STDG 63         \$ 90067           SPRK to STDG 64-07, 64-08         \$ 90069           SPRK 64         90069           SPRK 64-07 thru 64-12         \$ 90052           Conversion Kits Std to CSD-1 (Ignition Only)         90052           Field Kit Std -Nat to CSD 64 N40 Gas         \$ 90740           Trim/Ign Sys         90740           Field Kit Std LP to CSD 64 LP53 Gas         \$ 90741           Vent Dampers         90741           63-03 - Effikal-RVGP-6BK         1         90613           63-04 - Effikal-RVGP-9BK         1         90614           63-05 - Effikal-RVGP-9BK         1         90615           63-06 - Effikal-RVGP-9BK         1         90645           63-03         1         90645           63-03         1         90645           63-04         1         90645           63-05L				
Conversion Kits Natural to LP Gas           -         STDG 63 series         ☆         90068           -         SPRK to STDG 64-07, 64-08         ☆         90227           -         SPRK 63         ☆         90070           -         SPRK 63         ☆         900525           Conversion Kit LP to Natural Gas	23		-	
-         STDG 63 series         ☆         90068           -         SPRK to STDG 64-07, 64-08         ☆         90227           -         SPRK 63         ☆         90070           -         SPRK 63         ☆         900525           Conversion Kit LP to Natural Gas          90067           -         STDG 63         ☆         90067           -         SPRK 64         ☆         900226           -         SPRK 63         ☆         90052           Conversion Kits Std to CSD-1 (Ignition Only)         -         Field Kit Std -Nat to CSD 64 N40 Gas         ☆         90740           -         Field Kit Std -Nat to CSD 64 LP53 Gas         ☆         90741           Vent Dampers         -         63-03 - Effikal-RVGP-6BK         1         90613           -         63-04 - Effikal-RVGP-7BK         1         90614         -           -         63-05 - Effikal-RVGP-9BK         1         90615         -           -         63-06 - Effikal-RVGP-9BK         1         90616           Jackets         -         63-031         1         90645           -         63-031         1         90645           -         63-031			1	1000
-         SPRK to STDG 64-07, 64-08         ☆         90227           -         SPRK 63         ☆         90070           -         SPRK 63         ☆         90070           -         SPRK 64         ☆         90525           Conversion Kit LP to Natural Gas         .         90067           -         SPRK 63         .         90069           -         SPRK 63         .         90052           Conversion Kits Std to CSD-1 (Ignition Only)         .         90052           Conversion Kits Std to CSD-1 (Ignition Only)         .         .           -         SPRK 63         .         .           -         Field Kit Std -Nat to CSD 64 N40 Gas Trim/Ign Sys         .         .           -         Field Kit Std LP to CSD 64 LP53 Gas Trim/Ign Sys         .         .         .           -         63-03 - Effikal-RVGP-6BK         1         .         .         .           -         63-04 - Effikal-RVGP-7BK         1         .         .         .           -         63-05 - Effikal-RVGP-9BK         .         .         .         .           -         63-06 - Effikal-RVGP-10BK         .         .         .         .	Ŭ		<u></u>	00068
-         SPRK 63         ☆         90070           -         SPRK 64         ☆         90525           Conversion Kit LP to Natural Gas         90067           -         STDG 63         ↔         90026           -         SPRK to STDG 64-07, 64-08         ↔         90026           -         SPRK 63         ↔         90052           -         SPRK 64-07 thru 64-12         ↔         90052           Conversion Kits Std to CSD-1 (Ignition Only)         -         Field Kit Std -Nat to CSD 64 N40 Gas         ↔         90740           -         Field Kit Std LP to CSD 64 LP53 Gas         ↔         90741           Vent Dampers         -         63-03 - Effikal-RVGP-6BK         1         90613           -         63-04 - Effikal-RVGP-7BK         1         90614         -           -         63-05 - Effikal-RVGP-9BK         1         90615         -           -         63-06 - Effikal-RVGP-9BK         1         90616         -           -         63-03         1         90645         -         64-10 thru 64-12 - Effikal-RVGP-1 0BK         ☆         90616           Jackets         -         -         63-03         1         90645         -	_			
-         SPRK 64         ☆         90525           Conversion Kit LP to Natural Gas         -         STDG 63         00067           -         SPRK to STDG 64-07, 64-08         ◇         90026           -         SPRK 63         ◇         90052           -         SPRK 64-07 thru 64-12         ◇         90052           Conversion Kits Std to CSD-1 (Ignition Only)         -         Field Kit Std -Nat to CSD 64 N40 Gas Trim/Ign Sys         ◇         90740           -         Field Kit Std -Nat to CSD 64 LP53 Gas Trim/Ign Sys         ◇         90741           Vent Dampers         -         63-03 - Effikal-RVGP-6BK         1         90613           -         63-04 - Effikal-RVGP-7BK         1         90614         -           -         63-05 - Effikal-RVGP-9BK         1         90615           -         63-06 - Effikal-RVGP-9BK         1         90615           -         63-03 - Effikal-RVGP-9BK         1         90645           -         64-10 thru 64-12 - Effikal-RVGP-1 0BK         ◇         901616           Jackets         -         63-03         1         90645           -         63-03         1         90645         90666           -         63-04 <td>-</td> <td></td> <td></td> <td></td>	-			
Conversion Kit LP to Natural Gas           -         STDG 63         90067           -         SPRK to STDG 64-07, 64-08         90226           -         SPRK 63         90069           -         SPRK 64-07 thru 64-12         90052           Conversion Kits Std to CSD-1 (Ignition Only)         90740           -         Field Kit Std -Nat to CSD 64 N40 Gas Trim/Ign Sys         90740           -         Field Kit Std LP to CSD 64 LP53 Gas Trim/Ign Sys         90741           Vent Dampers         90741           -         63-03 - Effikal-RVGP-6BK         1         90613           -         63-04 - Effikal-RVGP-7BK         1         90614           -         63-05 - Effikal-RVGP-9BK         1         90614           -         63-06 - Effikal-RVGP-9BK         1         90614           -         64-07 - Effikal-RVGP-9BK         1         90616           -         63-03         1         90645           -         63-031         1         90645           -         63-031         1         90645           -         63-031         1         90646           -         63-031         1         90646           - <td< td=""><td>-</td><td></td><td></td><td></td></td<>	-			
-         STDG 63         ☆         90067           -         SPRK to STDG 64-07, 64-08         ☆         90226           -         SPRK 63         ☆         90069           -         SPRK 64-07 thru 64-12         ☆         90052           Conversion Kits Std to CSD-1 (Ignition Only)         -         Field Kit Std -Nat to CSD 64 N40 Gas Trim/Ign Sys         ♀         90740           -         Field Kit Std LP to CSD 64 LP53 Gas Trim/Ign Sys         ♀         90741           Vent Dampers         -         63-03 - Effikal-RVGP-6BK         1         90613           -         63-04 - Effikal-RVGP-7BK         1         90614         -           -         63-05 - Effikal-RVGP-8BK         1         90615         -           -         63-06 - Effikal-RVGP-9BK         1         90616         -           -         64-07 - Effikal-RVGP-9BK         50167         -         64-08 thru 64-09 - Effikal-RVGP-1 0BK         ☆         90616           Jackets         -         63-031         1         90645         -           -         63-031         1         90645         -         63-05         1         90646           -         63-04         1         90647         -	-	-	뀻	90525
-         SPRK to STDG 64-07, 64-08         ☆         90226           -         SPRK 63         ☆         90069           -         SPRK 64-07 thru 64-12         ☆         90052           Conversion Kits Std to CSD-1 (Ignition Only)           -         Field Kit Std -Nat to CSD 64 N40 Gas Trim/Ign Sys         \$         90740           -         Field Kit Std LP to CSD 64 LP53 Gas Trim/Ign Sys         \$         90741           Vent Dampers         -         63-03 - Effikal-RVGP-6BK         1         90613           -         63-04 - Effikal-RVGP-7BK         1         90614         -           -         63-05 - Effikal-RVGP-8BK         1         90615         -           -         64-07 - Effikal-RVGP-9BK         1         90614           -         63-04 - Effikal-RVGP-9BK         1         90615           -         63-05 - Effikal-RVGP-9BK         50168         -           -         64-07 - Effikal-RVGP-9BK         1         90645           -         63-03L         1         90645           -         63-03L         1         90645           -         63-03L         1         90646           -         63-04L         1				00007
-         SPRK 63         ☆         90069           -         SPRK 64-07 thru 64-12         ☆         90052           Conversion Kits Std to CSD-1 (Ignition Only)          90740           -         Field Kit Std -Nat to CSD 64 N40 Gas Trim/Ign Sys         \$         90740           -         Field Kit Std LP to CSD 64 LP53 Gas Trim/Ign Sys         \$         90741           Vent Dampers         -         63-03 - Effikal-RVGP-6BK         1         90613           -         63-04 - Effikal-RVGP-7BK         1         90614         63-06 - Effikal-RVGP-8BK         1         90615           -         63-05 - Effikal-RVGP-8BK         1         90615         50167         64-07 - Effikal-RVGP-9BK         \$         50168           -         64-07 - Effikal-RVGP-9BK         \$         90616         \$         50168           -         64-07 - Effikal-RVGP-9BK         \$         90616         \$         \$           Jackets         -         63-03         1         90645         \$         \$           -         63-03L         1         90645         \$         \$         \$         \$           -         63-03L         1         90645         \$         \$         \$ </td <td>-</td> <td></td> <td></td> <td></td>	-			
-         SPRK 64-07 thru 64-12         ☆         90052           Conversion Kits Std to CSD-1 (Ignition Only)           -         Field Kit Std -Nat to CSD 64 N40 Gas Trim/Ign Sys         \$         90740           -         Field Kit Std LP to CSD 64 N40 Gas Trim/Ign Sys         \$         90740           -         Field Kit Std LP to CSD 64 LP53 Gas Trim/Ign Sys         \$         90741           Vent Dampers         -         63-03 - Effikal-RVGP-6BK         1         90613           -         63-04 - Effikal-RVGP-7BK         1         90614           -         63-05 - Effikal-RVGP-8BK         1         90615           -         63-06 - Effikal-RVGP-9BK         1         90616           -         64-07 - Effikal-RVGP-9BK         \$         50167           -         64-08 thru 64-09 - Effikal-RVGP-1 0BK         \$         90616           Jackets         -         63-03L         1         90645           -         63-03L         1         90646         63-05L         1         90647           -         63-05L         1         90647         1         90647           -         63-05L         1         90647         1         90647           -	-			
Conversion Kits Std to CSD-1 (Ignition Only)           -         Field Kit Std -Nat to CSD 64 N40 Gas Trim/Ign Sys         90740           -         Field Kit Std LP to CSD 64 LP53 Gas Trim/Ign Sys         90741           Vent Dampers         90741           -         63-03 - Effikal-RVGP-6BK         1           -         63-04 - Effikal-RVGP-7BK         1           -         63-05 - Effikal-RVGP-8BK         1           -         63-06 - Effikal-RVGP-9BK         1           -         63-06 - Effikal-RVGP-9BK         50167           -         64-07 - Effikal-RVGP-9BK         50167           -         64-07 - Effikal-RVGP-9BK         90616           Jackets         90616         50168           -         63-03L         1         90645           -         63-03L         1         90645           -         63-03L         1         90646           -         63-03L         1         90647           -         63-03L         1         90647           -         63-05L         1         90647           -         63-05L         1         90647           -         63-05L         1         90647	-			
Field Kit Std -Nat to CSD 64 N40 Gas Trim/Ign Sys         90740           Field Kit Std LP to CSD 64 LP53 Gas Trim/Ign Sys         90741           •         63-03 - Effikal-RVGP-6BK         1         90613           -         63-03 - Effikal-RVGP-7BK         1         90614           -         63-04 - Effikal-RVGP-7BK         1         90614           -         63-05 - Effikal-RVGP-8BK         1         90615           -         63-06 - Effikal-RVGP-9BK         1         90417           -         64-07 - Effikal-RVGP-9BK         1         90417           -         64-07 - Effikal-RVGP-9BK         50167         50168           -         64-10 thru 64-09 - Effikal-RVGP-10BK         50168         50168           -         63-03L         1         90645           -         63-03L         1         90645           -         63-03L         1         90646           -         63-04L         1         90647           -         63-05L         1         90647           -         63-05L         1         90647           -         63-05L         1         90647           -         63-05         1         90649	-	SPRK 64-07 thru 64-12		90052
-         Trim/Ign Sys         Son         90740           -         Field Kit Std LP to CSD 64 LP53 Gas Trim/Ign Sys         90741           Vent Dampers         90741           -         63-03 - Effikal-RVGP-6BK         1         90613           -         63-04 - Effikal-RVGP-7BK         1         90614           -         63-05 - Effikal-RVGP-8BK         1         90615           -         63-06 - Effikal-RVGP-9BK         1         90617           -         64-07 - Effikal-RVGP-9BK         50167           -         64-07 - Effikal-RVGP-9BK         50168           -         64-10 thru 64-19 - Effikal-RVGP-1 0BK         50168           -         63-03L         1         90645           -         63-03L         1         90645           -         63-03L         1         90645           -         63-04L         1         90646           -         63-05L         1         90647           -         63-05L         1         90647           -         63-06         1         90648           -         63-05L         1         90647           -         63-06         1         90649 <td>С</td> <td></td> <td>)nly)</td> <td></td>	С		)nly)	
-         Trim/Ign Sys         Sc         90741           Vent Dampers         -         63-03 - Effikal-RVGP-6BK         1         90613           -         63-04 - Effikal-RVGP-7BK         1         90614           -         63-05 - Effikal-RVGP-8BK         1         90615           -         63-06 - Effikal-RVGP-9BK         1         90417           -         64-07 - Effikal-RVGP-9BK         1         90417           -         64-08 thru 64-09 - Effikal-RVGP-10BK         ☆         50168           -         64-10 thru 64-12 - Effikal-RVGP-10BK         ☆         90616           Jackets         -         63-03L         1         90645           -         63-03L         1         90645         -           -         63-04         1         90646         -           -         63-05L         1         90647         -           -         63-06         1         90647         -           -	-	Trim/Ign Sys	₽	90740
-         63-03 - Effikal-RVGP-6BK         1         90613           -         63-04 - Effikal-RVGP-7BK         1         90614           -         63-05 - Effikal-RVGP-7BK         1         90615           -         63-06 - Effikal-RVGP-8BK         1         90417           -         64-07 - Effikal-RVGP-9BK         1         90417           -         64-07 - Effikal-RVGP-9BK         1         90417           -         64-08 thru 64-09 - Effikal-RVGP-10BK         1         50168           -         64-10 thru 64-12 - Effikal-RVGP-10BK         1         90645           -         63-03L         1         90645           -         63-03L         1         90645           -         63-04L         1         90646           -         63-04L         1         90646           -         63-05L         1         90647           -         63-05L         1         90647           -         63-05         1         90647           -         63-05         1         90647           -         63-05         1         90647           -         63-05         1         90647 <tr< td=""><td>-</td><td>Trim/Ign Sys</td><td>¢</td><td>90741</td></tr<>	-	Trim/Ign Sys	¢	90741
-         63-04 - Effikal-RVGP-7BK         1         90614           -         63-05 - Effikal-RVGP-8BK         1         90615           -         63-06 - Effikal-RVGP-9BK         1         90417           -         64-07 - Effikal-RVGP-9BK         1         90417           -         64-07 - Effikal-RVGP-9BK         1         90417           -         64-08 thru 64-09 - Effikal-RVGP-10BK         1         50168           -         64-10 thru 64-12 - Effikal-RVGP-10BK         1         90645           -         63-03L         1         90645           -         63-03L         1         90645           -         63-04L         1         90646           -         63-04L         1         90646           -         63-05L         1         90647           -         63-05L         1         90647           -         63-05         1         90647           -         63-06         1         90648           -         64-07         1         90649           -         64-07         1         90650           -         64-08         1         90651           - <td>V</td> <td>ent Dampers</td> <td></td> <td></td>	V	ent Dampers		
-         63-04 - Effikal-RVGP-7BK         1         90614           -         63-05 - Effikal-RVGP-8BK         1         90615           -         63-06 - Effikal-RVGP-9BK         1         90417           -         64-07 - Effikal-RVGP-9BK         1         90417           -         64-07 - Effikal-RVGP-9BK         1         90417           -         64-08 thru 64-09 - Effikal-RVGP-10BK         1         50168           -         64-10 thru 64-12 - Effikal-RVGP-10BK         1         90645           -         63-03L         1         90645           -         63-03L         1         90645           -         63-04L         1         90646           -         63-04L         1         90646           -         63-05L         1         90647           -         63-05L         1         90647           -         63-05         1         90647           -         63-06         1         90648           -         64-07         1         90649           -         64-07         1         90650           -         64-08         1         90651           - <td>_</td> <td>63-03 – Effikal-RVGP-6BK</td> <td>1</td> <td>90613</td>	_	63-03 – Effikal-RVGP-6BK	1	90613
-         63-06 - Effikal-RVGP-9BK         1         90417           -         64-07 - Effikal-RVGP-9BK         ☆         50167           -         64-08 thru 64-09 - Effikal-RVGP-10BK         ☆         50168           -         64-10 thru 64-12 - Effikal-RVGP-10BK         ☆         90616           Jackets         -         63-03L         1         90645           -         63-03L         1         90646           -         63-04L         1         90646           -         63-04L         1         90646           -         63-05L         1         90647           -         63-05L         1         90647           -         63-05         1         90647           -         63-05         1         90647           -         63-05         1         90648           -         64-07         1         90649           -         64-07         1         90649           -         64-08         1         90651           -         64-09         1         90651           -         64-10         1         90652           -         64-11	-	63-04 – Effikal-RVGP-7BK	1	90614
-         63-06 - Effikal-RVGP-9BK         1         90417           -         64-07 - Effikal-RVGP-9BK         ☆         50167           -         64-08 thru 64-09 - Effikal-RVGP-10BK         ☆         50168           -         64-10 thru 64-12 - Effikal-RVGP-10BK         ☆         90616           Jackets         -         63-03L         1         90645           -         63-03L         1         90646           -         63-04L         1         90646           -         63-04L         1         90646           -         63-05L         1         90647           -         63-05L         1         90647           -         63-05         1         90647           -         63-05         1         90647           -         63-05         1         90648           -         64-07         1         90649           -         64-07         1         90649           -         64-08         1         90651           -         64-09         1         90651           -         64-10         1         90652           -         64-11	_	63-05 – Effikal-RVGP-8BK	1	90615
-         64-07 - Effikal-RVGP-9BK         ☆         50167           -         64-08 thru 64-09 - Effikal-RVGP-1 0BK         ☆         50168           -         64-10 thru 64-12 - Effikal-RVGP-1 0BK         ☆         90616           Jackets         -         63-03L         1         90645           -         63-03L         1         90645           -         63-04L         1         90646           -         63-04L         1         90646           -         63-05L         1         90647           -         63-05L         1         90647           -         63-05         1         90647           -         63-05         1         90647           -         63-05         1         90647           -         63-05         1         90647           -         63-05         1         90647           -         64-07         1         90649           -         64-07         1         90650           -         64-08         1         90650           -         64-10         1         90652           -         64-11         1	_			
-         64-08 thru 64-09 - Effikal-RVGP-1 0BK         ☆         50168           -         64-10 thru 64-12 - Effikal-RVGP-1 0BK         ☆         90616           Jackets         1         90645           -         63-03L         1         90645           -         63-03L         1         90646           -         63-04L         1         90646           -         63-04L         1         90646           -         63-05L         1         90647           -         63-05L         1         90647           -         63-05L         1         90647           -         63-05         1         90647           -         63-05         1         90647           -         63-05         1         90647           -         64-07         1         90649           -         64-07         1         90650           -         64-08         1         90650           -         64-09         1         90652           -         64-10         1         90653			-	
-         64-10 thru 64-12 – Effikal-RVGP-1 0BK         ☆         90616           Jackets         1         90645           -         63-03L         1         90645           -         63-03L         1         90645           -         63-04L         1         90646           -         63-04L         1         90646           -         63-04L         1         90646           -         63-05L         1         90647           -         63-05L         1         90647           -         63-05         1         90648           -         64-07         1         90649           -         64-07         1         90650           -         64-08         1         90650           -         64-09         1         90652           -         64-10         1         90652           -         64-11         1         90653	-			
Jackets           -         63-03L         1         90645           -         63-03         1         90645           -         63-03         1         90645           -         63-04L         1         90646           -         63-04L         1         90646           -         63-05L         1         90647           -         63-05L         1         90647           -         63-06         1         90648           -         63-06         1         90648           -         64-07         1         90649           -         64-08         1         90650           -         64-09         1         90651           -         64-10         1         90652           -         64-11         1         90653				
-         63-03         1         90645           -         63-04L         1         90646           -         63-04L         1         90646           -         63-04         1         90646           -         63-05L         1         90647           -         63-05         1         90647           -         63-06         1         90647           -         63-06         1         90648           -         64-07         1         90649           -         64-08         1         90650           -         64-09         1         90651           -         64-10         1         90652           -         64-11         1         90653	_ Ja	ackets		
-         63-04L         1         90646           -         63-04         1         90646           -         63-05L         1         90647           -         63-05         1         90647           -         63-05         1         90647           -         63-06         1         90648           -         64-07         1         90649           -         64-08         1         90650           -         64-09         1         90651           -         64-10         1         90652           -         64-11         1         90653	-			
-         63-04         1         90646           -         63-05L         1         90647           -         63-05         1         90647           -         63-05         1         90647           -         63-06         1         90648           -         64-07         1         90649           -         64-08         1         90650           -         64-09         1         90651           -         64-10         1         90652           -         64-11         1         90653	-			
-         63-05L         1         90647           -         63-05         1         90647           -         63-06         1         90648           -         64-07         1         90649           -         64-08         1         90650           -         64-09         1         90651           -         64-10         1         90652           -         64-11         1         90653	-			90646
-         63-05         1         90647           -         63-06         1         90648           -         64-07         1         90649           -         64-08         1         90650           -         64-09         1         90651           -         64-10         1         90652           -         64-11         1         90653	-	63-04	1	90646
-         63-06         1         90648           -         64-07         1         90649           -         64-08         1         90650           -         64-09         1         90651           -         64-10         1         90652           -         64-11         1         90653		63-05L	1	90647
-         64-07         1         90649           -         64-08         1         90650           -         64-09         1         90651           -         64-10         1         90652           -         64-11         1         90653	_	63-05	1	90647
-         64-07         1         90649           -         64-08         1         90650           -         64-09         1         90651           -         64-10         1         90652           -         64-11         1         90653	-	63-06	1	90648
-         64-08         1         90650           -         64-09         1         90651           -         64-10         1         90652           -         64-11         1         90653	_	64-07	1	90649
-         64-09         1         90651           -         64-10         1         90652           -         64-11         1         90653	_			
-         64-10         1         90652           -         64-11         1         90653				
- 64-11 1 90653	_	04-09		
	-			
	-	64-10	1	90652



Peerless<sup>®</sup> Series 63/64<sup>™</sup>

**Blank Page** 



# Peerless<sup>®</sup> Series 63/64™

All repair parts orders - no minimum charges. Please order with code number. All prices quoted are in U.S. dollars. All prices subject to change without notice. All prices F.O.B. Bally, PA

### Water Trim

	Description	Quantity Required	Stock Code
N/S	Transformer w/ Relay Scoket, 40VA ZC90113-178 (Earlier Models Only)	1	50787
N/S	24V White Rodgers Relay 90-340 (Earlier Models Only)	1	50726
N/S	Honeywell L4080B-1261 Limit, (Earlier Models Only)	1	50539
N/S	Honeywell L4006E1109 Limit, 64-09 -12 (Less Well)	1	50570
N/S	Hydrolevel 3200 I-Reset & Lwco	1	50334
N/S	Bracket / Sensor Assy, Hydrostat Surface Mt. 12"	1	54522
N/S	WELL 3/4" NPT Well Std Length	1	50723
N/S	Temperature-Pressure Gage [30, 50 PSI (207 kPa, 345 kPa) safety relief valve]	1	51324
N/S	Temperature-Pressure Gage [80, 100 PSI (552 kPa, 689 kPa) safety relief valve]	¢.	55846
N/S	Safety Relief Valve, 30 PSI (207 kPa)	1	50501
N/S	Safety Relief Valve, 50 PSI (345 kPa)	¢	51028

### **Steam Trim**

	Description	Quantity Required	Stock Code
N/S	Transformer w/ Relay Scoket, 40VA ZC90113-178 (Earlier Models Only)	1	50787
N/S	24V White Rodgers Relay 90-340 (Earlier Models Only)	1	50726
N/S	Pressuretrol, Honeywell, PA404A1009	1	50549
N/S	Pressuretrol, Honeywell, L4079B1033 (64-09 -12)	1	50681
N/S	2-1/2" Round, 0-30# Steam Gauge (steam boilers only)	1	51325
N/S	9-1/4" Gauge Glass Set, Valves & Rods (steam boilers only)	1	50526
N/S	3/4" 15# Steam Valve CONBRACO 13-511-B15, 63-03 thru 64-09	1	50510
N/S	3/4" 15# Steam Valve CONBRACO 13-211-B15, 64-10	1	50507
N/S	1" 15# Steam Valve CONBRACO 13-202-B15, 64-11/12	1	50506
N/S	Siphon Steam 1/4 90° BRS-Long 3-3/4 x 1-7	Ċ.	6665

#### Harness

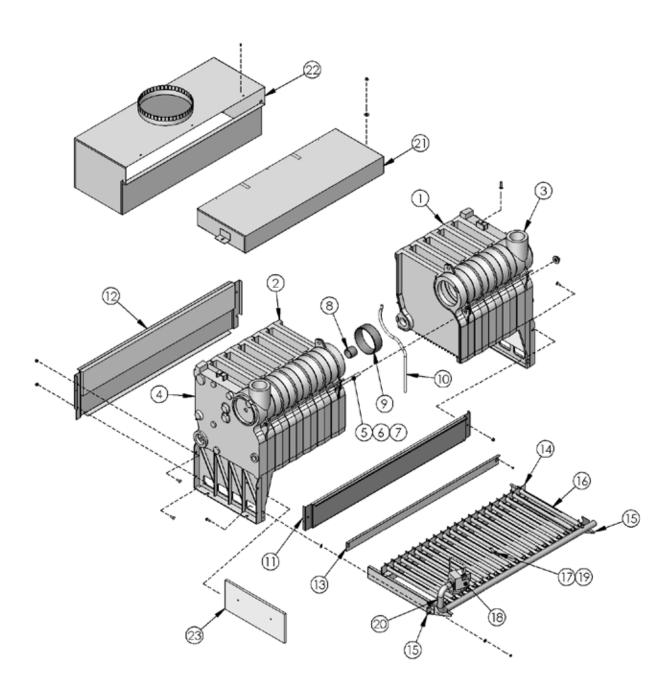
	Description	Quantity Required	Stock Code
N/S	63 Damper / Internal Harness		TT7012
N/S	External Control Harness, Float, 63-03 thru 64-08		TT7013
N/S	64 Damper / Internal Harness w//Damper Stub		TT7015
N/S	64 Module Capable to RS Gas vale Harness		54515
N/S	64 HW Module to RS Gas vale Harness		X7080
N/S	63/64 Primary Probe Harness		TT7019
N/S	External Control Harness, Probe, 63-03 thru 64-08, Steam & Water		TT7014
N/S	External Control Harness, Probe, 64-09 thru 64-12, Steam & Water		TT7016

## **Near Boiler Piping Kits**

	Description	Quantity Required	Stock Code
N/S	Steam Piping Kit 63-03L - 63-03		63910
N/S	Steam Piping Kit 63-04L - 63-04		63911
N/S	Steam Piping Kit 63-05, 63-06, 63-07		63912









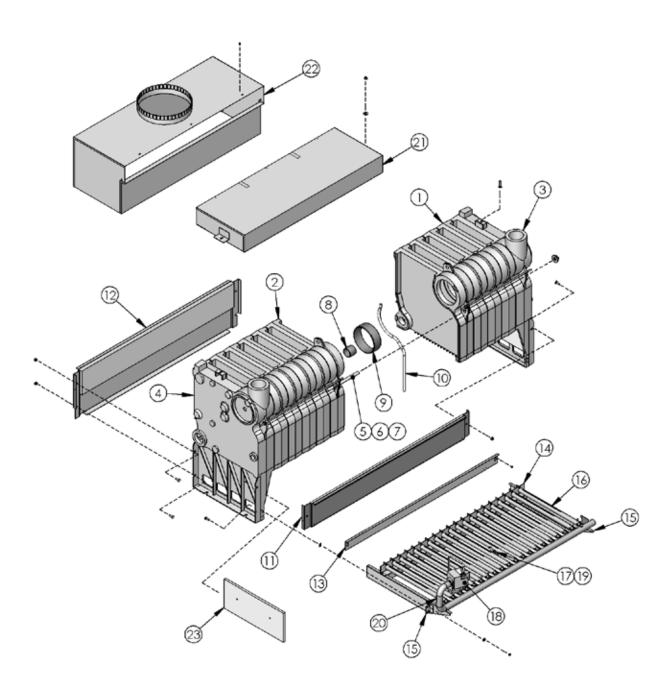
# Peerless® Series 64™-e models

	Description	Quantity Required	Stock Code
5	Draw Rod 5/8"-11 x 8" (64-e-e)	3	7797
6	Draw Rod Nut 5/8"-11 (64-e)	6	51567
7	Draw Rod Washer (64-e)	6	7289
8	2" Push Nipple	1	51543
9	6" Push Nipple	1	51546
10	High Temperature Sealing Rope 1/2", ** Price per Foot **	4.ft	51211
N/S	64-e Split Block Assy. Kit w/ Hardware & Rope	1	90899
-	Left Hand 64-e-07 Split Block, (4)	1	90904
-	Right Hand 64-e-07 Split Block, (3)	1	90906
-	Left Hand 64-e-08 Split Block, (4)	1	90904
-	Right Hand 64-e-08 Split Block, (4)	1	90907
-	Left Hand 64-e-09 Split Block, (4)	1	90904
-	Right Hand 64-e-09 Split Block, (5)	1	90908
-	Left Hand 64-e-10 Split Block, (6)	1	90905
-	Right Hand 64-e-10 Split Block, (4)	1	90907
-	Left Hand 64-e-11 Split Block, (6)	1	90905
-	Right Hand 64-e-11 Split Block, (5)	1	90908
-	Left Hand 64-e-12 Split Block, (6)	1	90905
-	Right Hand 64-e-12 Split Block, (6)	1	90909
	Base Front Panel Assembly – 64-e-07	1	50328
	Base Front Panel Assembly – 64-e-08	1	50329
	Base Front Panel Assembly – 64-e-09	1	50330
11	Base Front Panel Assembly – 64-e-10	1	50331
	Base Front Panel Assembly – 64-e-11	1	50332
	Base Front Panel Assembly – 64-e-12	1	50333
	Base Rear Panel Assembly – 64-e-07	1	61184
	Base Rear Panel Assembly – 64-e-08	1	61185
	Base Rear Panel Assembly – 64-e-09	1	61186
12	Base Rear Panel Assembly – 64-e-10	1	61187
	Base Rear Panel Assembly – 64-e-11	1	61188
	Base Rear Panel Assembly – 64-e-12	1	61189
	Burner Access Panel – 64-e-07	1	50275
	Burner Access Panel – 64-e-08	1	50276
	Burner Access Panel – 64-e-09	1	50277
	Burner Access Panel – 64-e-10	1	50278
	Burner Access Panel – 64-e-11	1	50279
	Burner Access Panel – 64-e-12	1	50280
13a	Flame Rollout Switch G4AM0600167C	1	51587

	Description	Quantity Required	Stock Code
	Burner Tray Rear Support – 64-e-07	1	50307
	Burner Tray Rear Support – 64-e-08	1	50308
14	Burner Tray Rear Support – 64-e-09	1	50309
14	Burner Tray Rear Support – 64-e-10	1	50310
	Burner Tray Rear Support – 64-e-11	1	50311
	Burner Tray Rear Support – 64-e-12	1	50312
15	Burner Tray Left Side Rail	1	50296
15	Burner Tray Right Side Rail	1	50295
	Burner – 64-e-07	11	50192
	Burner – 64-e-08	13	50192
16	Burner – 64-e-09	15	50192
10	Burner – 64-e-10	17	50192
	Burner – 64-e-11	19	50192
	Burner – 64-e-12	21	50192
17	Burner with Pilot Bracket (Spark)	1	50163









## Peerless<sup>®</sup> Series 64<sup>™</sup> -e models

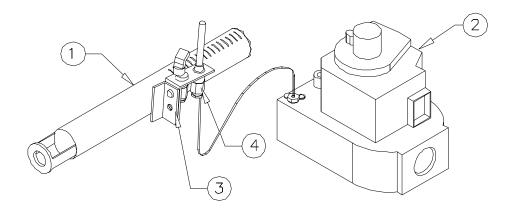
	Description	Quantity Required	Stock Code
	Gas Valve – NAT-SPRK 64-e-07/08 Honeywell VR8304M-4002	1	50589
18	Gas Valve – NAT-SPRK 64-e-09 thru 64-e-12 7000DERHC Robert Shaw	1	50247
10	Gas Valve – LP-SPRK 64-e-05/06 Honeywell VR8304M-4010	1	50590
	Gas Valve – LP-SPRK 64-e-07/08 Honeywell VR8304P-4314	1	50724
19	Pilot Assembly NAT-SPRK 64-e Honeywell Q3481B164-e4/B w/ Cable	1	50996
19	Pilot Assembly LP-SPRK 64-e Honeywell Q348A-1358	1	50997
N/S	Ignition Cable Honeywell 394800-30	1	50640
N/S	Vent Safety Switch (3L, 3, 4L) 1 NT08L-5621-210°F	1	50040
N/S	Vent Safety Switch (4-12; not 4L) 1 NT08L-5621 -230°F	1	50041
N/S	Ignition Control (non-CSD) UT1 003-632A, (Obsolete)	¢	TT7038
N/S	Ignition Control, Capable Controls	1	50767
N/S	Ignition Control,Capable Controls (CSD)	1	50732
	Gas Manifold – 64-e-07 Assembly Kit	1	90411
20	Gas Manifold – 64-e-08 Assembly Kit	1	90412
	Gas Manifold – 64-e-09 Assembly Kit	1	90413
20	Gas Manifold – 64-e-10 Assembly Kit	1	90414
	Gas Manifold – 64-e-11 Assembly Kit	1	90415
	Gas Manifold – 64-e-12 Assembly Kit	1	90416

	Description	Quantity Required	Stock Code
	Flue Collector – 64-e-07	1	50288
	Flue Collector – 64-e-08	1	50289
21	Flue Collector – 64-e-09	1	50290
2'	Flue Collector – 64-e-10	1	50291
	Flue Collector – 64-e-11	1	50292
	Flue Collector – 64-e-12	1	50293
	Draft Hood – 64-e-07	1	50258
	Draft Hood – 64-e-08	1	50259
22	Draft Hood – 64-e-09	1	50260
22	Draft Hood – 64-e-10	1	50261
	Draft Hood – 64-e-11	1	50262
	Draft Hood – 64-e-12	1	50393
23	Insulation Board	1	7956
C	onversion Kits Natural to LP Gas		
-	SPRK 64-e	¢	90525
С	onversion Kit LP to Natural Gas		
-	SPRK to STDG 64-e-07, 64-e-08	¢	90226
-	SPRK 64-e-07 thru 64-e-12	¢	90052
V	ent Dampers		
-	64-e-07 – Effikal-RVGP-9BK	¢	50167
-	64-e-08 thru 64-e-09 – Effikal-RVGP-1 0BK	¢	50168
-	64-e-10 thru 64-e-12 – Effikal-RVGP-1 0BK	¢	90616
J	ackets		
-	64-e-07	1	90649
-	64-e-08	1	90650
-	64-e-09	1	90651
-	64-e-10	1	90652
-	64-e-11	1	90653
_	64-e-12	1	90654

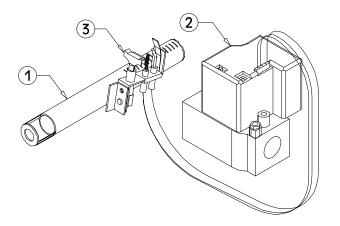
	Description	Quantity Required	Stock Code
	Steam Trim		
N/S	Transformer w/ Relay Scoket, 40VA ZC90113-178 (Earlier Models Only)	1	50787
N/S	24V White Rodgers Relay 90-340 (Earlier Models Only)	1	50726
N/S	Pressuretrol, Honeywell, PA404A1009	1	50549
N/S	Pressuretrol, Honeywell, L4079B1033 (64-e-09 -12)	1	50681
N/S	2-1/2" Round, 0-30# Steam Gauge (steam boilers only)	1	51325
N/S	9-1/4" Gauge Glass Set, Valves & Rods (steam boilers only)	1	50526
N/S	3/4" 15# Steam Valve CONBRACO 13-511-B15, 64-e-09	1	50510
N/S	3/4" 15# Steam Valve CONBRACO 13-211-B15, 64-e-10	1	50507
N/S	1" 15# Steam Valve CONBRACO 13-202-B15, 64-e-11/12	1	50506
N/S	Siphon Steam 1/4 90° BRS-Long 3-3/4 x 1-7	Ċ.	6665
	Harness		
N/S	External Control Harness, Float, 64-e-08		TT7013
N/S	64-e Damper / Internal Harness w//Damper Stub		TT7015
N/S	64-e Module Capable to RS Gas vale Harness		54515
N/S	64-e HW Module to RS Gas vale Harness		X7080
N/S	64-e Primary Probe Harness		TT7019
N/S	External Control Harness, Probe, 64-e-08		TT7014
N/S	External Control Harness, Probe, 64-e-09 thru 64-e-12		TT7016



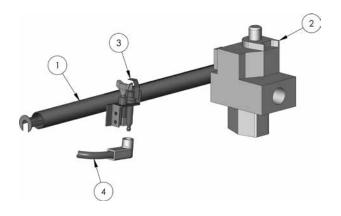
Peerless<sup>®</sup> Series GM<sup>™</sup>



### **Gas Valve and Pilot, Standing Pilot**



Gas Valve and Pilot, Intermittent Ignition, Natural Gas



Gas Valve and Pilot, Intermittent Ignition, Current



Peerless® Series GM™

#### **Standing Pilot Units**

	Description	Quantity Required	Stock Code
1	Main Burner w/ Pilot Bracket	1	50196
2	Honeywell VR8300A-4003 Gas Valve – Natural Gas – GM05, GM06	1	50587
2	Honeywell VR8300C-4100 Gas Valve – LP Gas – GM05 thru GM08	1	51693
2	Robertshaw SCHL-6 – Natural Gas – GM05, GM06	1	50248
3	Robertshaw SCHL-6 – LP Gas – GM05, GM06	1	50249
4	Thermocouple Johnson K15DA-36" – GM05, GM06	1	50839

#### SmartValve® Units

	Description	Quantity Required	Stock Code
1	Main Burner w/ Pilot Bracket	1	50163
2	Honeywell SV9601M-4167 Gas Valve – Natural Gas – GM05 thru GM08	1	51683
2	Honeywell VR8304P-4314 Gas Valve – LP Gas – GM05 thru GM08	1	50724
3	Honeywell Q3480B-1041 Pilot – Natural Gas – GM05 thru GM08	1	51295
3	Honeywell Q348A1358 Pilot – LP Gas – GM05 thru GM08	1	50205
4	Honeywell 394803-1, 30" Ignition Cable	1	50627

#### **Current, Spark Units**

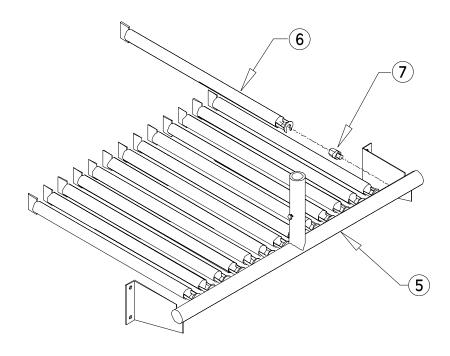
	Description	Quantity Required	Stock Code
1	Main Burner w/ Pilot Bracket	1	50163
2	Honeywell VR8304M4002 3/4"Gas Valve – Natural Gas – GM05 thru GM08	1	50589
2	Honeywell VR8304P-4314 Gas Valve – LP Gas – GM05 thru GM08	1	50724
3	Pilot Assembly NAT-SPRK Honeywell Q3481B1644/B .024w/ Cable	1	50996
3	Pilot Assembly LP - SPRK Honeywell 3481B1529/B .016 AB – w/ Cable	1	50997
23	Ignition Control -HW, S86610M3009 NAT, 🌣	1	50672
4	Ignition Cable Honeywell 394800-30 Obs. Now part of Pilot Assembly	1	50640

#### **Conversion Kits**

	Description	Quantity Required	Stock Code
-	Kit GM05 Gas Conversion Kit – NAT to STDG LP w/ Damper & Hood,, Obsolete	¢	505900
-	Kit GM05 Gas Conversion Kit – SPRK/SV to STDG LP w/ Damper & Hood,, Obsolete	¢	505901
-	Kit GM05 Gas Conversion Kit – STDG/SV to SPRK LP w/ Damper & Hood,, Obsolete	¢	505902
-	Kit GM06 Gas Conversion Kit – NAT to STDG LP w/ Damper & Hood,, Obsolete	¢	506900
-	Kit GM06 Gas Conversion Kit – SPRK/SV to STDG LP w/ Damper & Hood,, Obsolete	¢	506901
-	Kit GM06 Gas Conversion Kit – STDG/SV to SPRK LP w/ Damper & Hood,, Obsolete	¢	506902
-	Kit GM07, GM08 Gas Conversion Kit – STDG/SV to SPRK LP w/ Hood,, Obsolete	¢.	507902
-	Kit GM05, GM08 Gas Conversion Kit – FROM SPRK-LP TO SPRK-N, Current	¢.	91106
-	Kit GM05, GM08 Gas Conversion Kit, FROM SPRK-N TO SPRK-LP, Current	¢	91107



Peerless<sup>®</sup> Series GM<sup>™</sup>



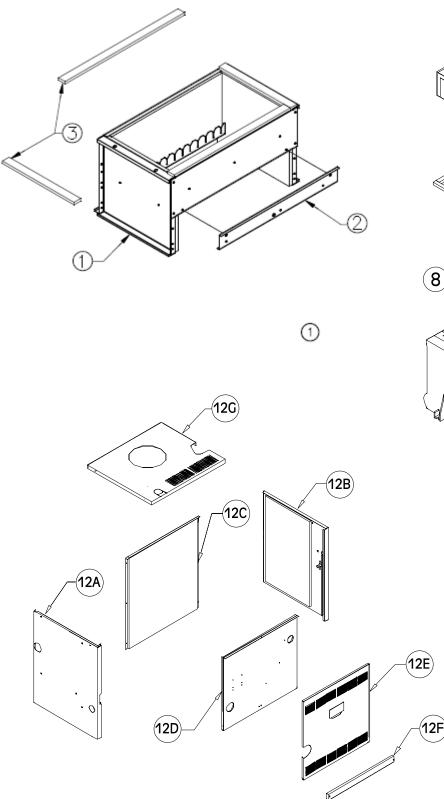


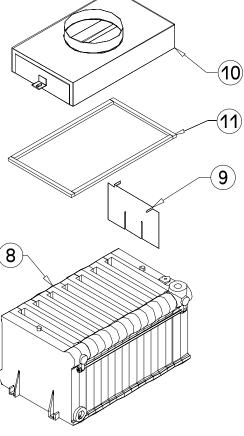
Peerless<sup>®</sup> Series GM<sup>™</sup>

	Description	Quantity Required	Stock Code
	Gas Manifold – GM-05	1	50712
5	Gas Manifold – GM-06	1	50713
5	Gas Manifold – GM-07	1	50714
	Gas Manifold – GM-08	1	50715
	Main Burner – GM-05	7	50192
6	Main Burner – GM-06	9	50192
0	Main Burner – GM-07	11	50192
	Main Burner – GM-08	13	50192
N/S	Spill Switch	1	50042
N/S	Burner Retention Clip	1	51540
	Orifice Spud, #40 – Natural Gas – GM-05	8	
	Orifice Spud, #40 – Natural Gas – GM-06	10	7157
	Orifice Spud, #40 – Natural Gas – GM-07	12	7157
7	Orifice Spud, #40 – Natural Gas – GM-08	14	
7	Orifice Spud, #40 – LP Gas – GM-05	8	
	Orifice Spud, #40 – LP Gas – GM-06	10	1 50774
	Orifice Spud, #40 – LP Gas – GM-07	12	50774
	Orifice Spud, #40 – LP Gas – GM-08	14	









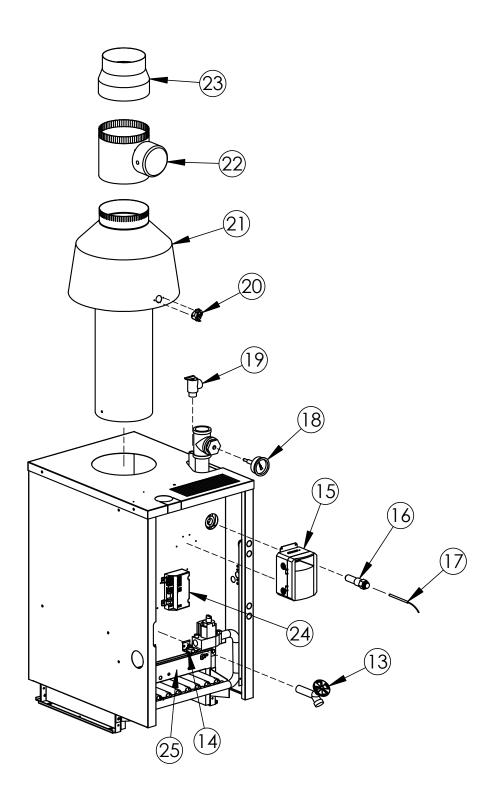


Peerless<sup>®</sup> Series GM<sup>™</sup>

	Description	Quantity Required	Stock Code
	Base GM-05 (Complete Base, Includes Insulation and Hardware)	1	51082
	Base GM-06 (Complete Base, Includes Insulation and Hardware)	1	51084
1	Base GM-07 (Complete Base, Includes Insulation and Hardware)	1	51085
	Base GM-08 (Complete Base, Includes Insulation and Hardware)	1	51086
	Acess Panel GM-05	1	91266
2	Acess Panel GM-06	1	91267
2	Acess Panel GM-07	1	91268
	Acess Panel GM-08	1	91269
3	Base Blanket Seal (7Ft.) ** Priced Per foot **	7	50867
	Block – GM-05	1	91041
8	Block – GM-06	1	91042
0	Block – GM-07	1	91043
	Block – GM-08	1	91044
9	Flue Baffle, Qty. GM-05- (4), GM-06- (5), GM-07- (6), GM-08- (7)	1	51694
	Flue Collector – GM-05 (requires 5' of Blanket Strips Item #11)	1	90975
10	Flue Collector – GM-06 (requires 6' of Blanket Strips Item #11)	1	90976
10	Flue Collector – GM-07 (requires 6' of Blanket Strips Item #11)	1	90987
	Flue Collector – GM-08 (requires 7' of Blanket Strips Item #11)	1	90988
11	Flue Collector Blanket Seal, (7Ft.) ** Priced Per foot **	7	50866
N/S	Base Seal, (7Ft.) ** Priced Per foot **	7	50867
	Jacket Assembly (Complete Jacket*) – GM-05	1	90465
12	Jacket Assembly (Complete Jacket*) – GM-06	1	90466
12	Jacket Assembly (Complete Jacket*) – GM-07	1	90467
	Jacket Assembly (Complete Jacket*) – GM-08	1	90468
	*Complete Jacket Consists of:		
12A	Left Side Panel		
12B	Right Side Panel		
12C	Rear Panel		
12D	Inner Front Panel		
12E	Removable Front Panel		
12F	Lower Front Panel		
12G	Top Panel		



Peerless<sup>®</sup> Series GM<sup>™</sup>



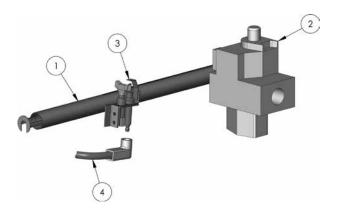


Peerless<sup>®</sup> Series GM<sup>™</sup>

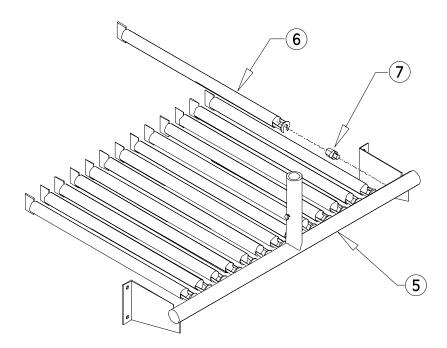
	Description	Quantity Required	Stock Code
13	Drain Valve Howe DV22-01-01	1	50764
14	Flame Rollout Safety Shutoff Switch	1	51587
N/S	Transformer RIB TR40VA001 120/24 40VA	1	50791
45	Honeywell L4080B-1261 Limit, (Earlier Models Only)	¢	50539
15	Limit Control, Hydrolevel HydroStat 3200, with sensor	1	50334
16	Well 3/4" NPT Well Std Length, (Earlier Models Only)	¢	50723
16	Immersion Well, Hydrolevel	1	50723
17	Sensor, Hydrolevel	1	50552
10	Temperature-Pressure Gage [30, 50 PSI (207 kPa, 345 kPa) safety relief valve]	1	51324
18	Temperature-Pressure Gage [80, 100 PSI (552 kPa, 689 kPa) safety relief valve]	¢	55846
	Safety Relief Valve, 30 PSI (207 kPa)	1	50501
19	Safety Relief Valve, 50 PSI (345 kPa)	¢	51028
19	Safety Relief Valve, 80 PSI (552 kPa)	¢	54495
	Safety Relief Valve, 100 PSI (689 kPa)	¢	50118
20	Blocked Vent Spill Switch, 250°F (Vent Safety Shutoff)	1	50042
	8" Diameter Draft Hood Current – GM-05	1	90995
21	9" DiameterDraft Hood Current – GM-06	1	90996
	10" DiameterDraft Hood Current – GM-07, GM-08	1	90997
	7"Automatic Vent Damper, (Earlier Models Only)	1	90610
22	8" Automatic Vent Damper for	1	90615
22	9" Automatic Vent Damper	1	50167
	10" Automatic Vent Dampers	1	50168
22	Vent Reducer with Restrictor, GM05 (8" x 7")	1	50373
23	Vent Reducer with Restrictor, GM06 (9" x 8")	1	50374
24	Ignition Control -HW, SS8610M-1024, NAT, 🌣	1	50672
	Burner Access Panel – GM-05	1	91266
25	Burner Access Panel – GM-06	1	91267
20	Burner Access Panel – GM-07	1	91268
	Burner Access Panel – GM-08	1	91269
-	Conversion Kit, GM From SPRK LP TO SPRK N	1	91106
-	Conversion Kit, GM From SPRK N TO SPRK LP	1	91107



Peerless<sup>®</sup> Series GM<sup>™</sup>-e-07



Gas Valve and Pilot, Intermittent Ignition, Current





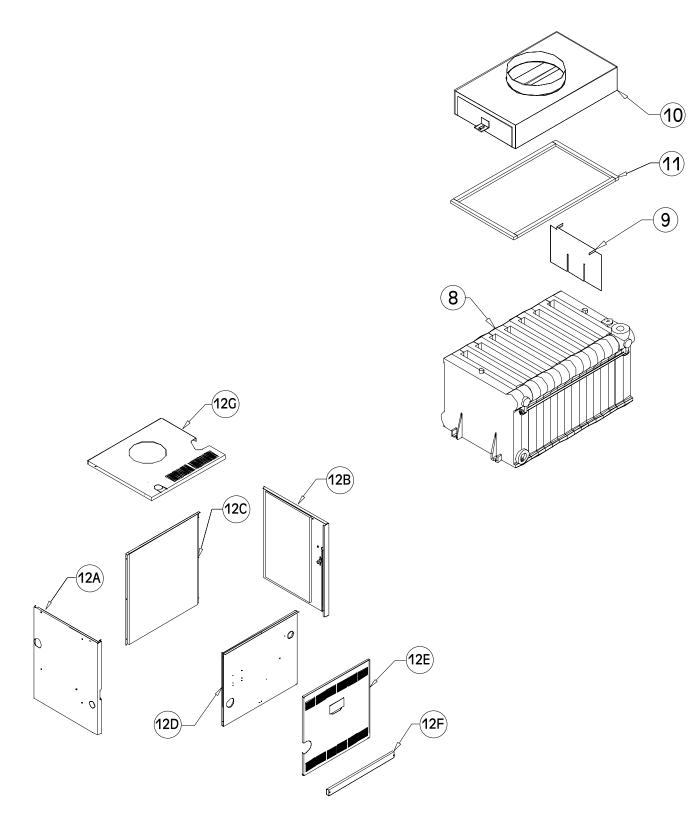


	Description	Quantity Required	Stock Code
1	Main Burner w/ Pilot Bracket	1	50163
2	Honeywell VR8304M4002 3/4"Gas Valve – Natural Gas	1	50589
2	Honeywell VR8304P-4314 Gas Valve – LP Gas	1	50724
3	Honeywell Q3481B1644/B .024 w/Cable - Pilot Assembly NAT-SPRK	1	50996
3	Honeywell 3481B1529/B .016 AB – w/Cable Pilot Assembly LP - SPRK	1	50997
4	Honeywell Ignition Control - S86610M3009 NAT, 🌣	1	50672

	Description	Quantity Required	Stock Code
-	Kit GM07, Gas Conversion Kit – FROM SPRK-LP TO SPRK-N, Current		91106
-	Kit GM07, Gas Conversion Kit – FROM SPRK-N TO SPRK-LP, Current	¢.	91107
5	Gas Manifold	1	50714
6	Main Burner	13	50192
N/S	Spill Switch	1	50042
N/S	Burner Retention Clip	1	51540
7	Orifice Spud, #42 – Natural Gas	12	7159
1	Orifice Spud, #42 – LP Gas	12	7066



Peerless<sup>®</sup> Series GM<sup>™</sup>-e-07



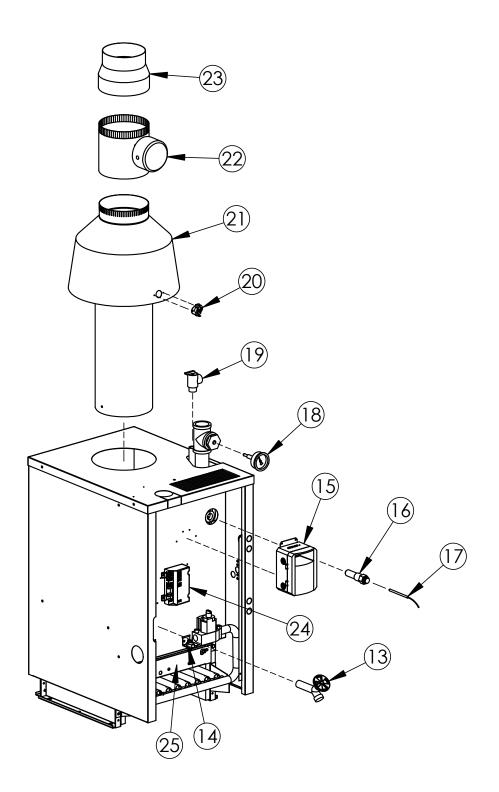




	Description	Quantity Required	Stock Code
1	Base (Complete Base, Includes Insulation and Hardware)	1	51085
	Acess Panel	1	91268
3	Base Blanket Seal (7Ft.) ** Priced Per foot **	7	50867
	Block	1	91043
9	Flue Baffle, Qty. (6)	1	51616
10	Flue Collector – (requires 6' of Blanket Strips Item #11)	1	91087
11	Flue Collector Blanket Seal, (7Ft.) ** Priced Per foot **	7	50866
N/S	Base Seal, (7Ft.) ** Priced Per foot **	7	50867
12	Jacket Assembly (Complete Jacket*)	1	90467
	*Complete Jacket Consists of:		
12A	Left Side Panel		
12B	Right Side Panel		
12C	Rear Panel		
12D	Inner Front Panel		
12E	Removable Front Panel		
12F	Lower Front Panel		
12G	Top Panel		



Peerless<sup>®</sup> Series GM<sup>™</sup>-e-07



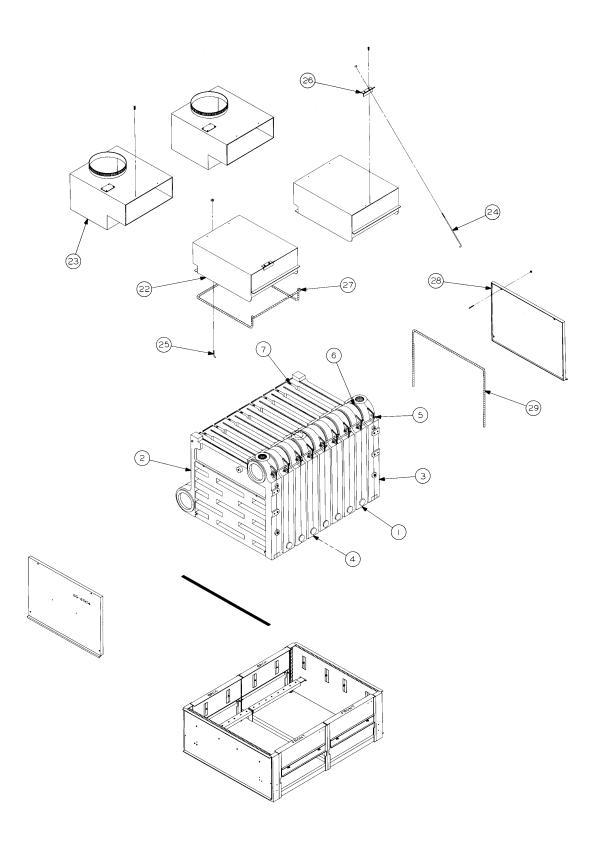




	Description	Quantity Required	Stock Code
13	Drain Valve Howe DV22-01-01	1	50764
14	Flame Rollout Safety Shutoff Switch	1	51587
N/S	Transformer RIB TR40VA001 120/24 40VA	1	50791
15	Honeywell L4080B-1261 Limit, (Earlier Models Only)	¢.	50539
15	Limit Control, Hydrolevel HydroStat 3200, with sensor	1	50334
16	Well 3/4" NPT Well Std Length, (Earlier Models Only)	¢.	50723
16	Immersion Well, Hydrolevel	1	50723
17	Sensor, Hydrolevel	1	54522
18	Temperature-Pressure Gage [30, 50 PSI (207 kPa, 345 kPa) safety relief valve]	1	51324
10	Temperature-Pressure Gage [80, 100 PSI (552 kPa, 689 kPa) safety relief valve]	¢.	55846
	Safety Relief Valve, 30 PSI (207 kPa)	1	50501
19	Safety Relief Valve, 50 PSI (345 kPa)	¢.	51028
19	Safety Relief Valve, 80 PSI (552 kPa)	¢.	54495
	Safety Relief Valve, 100 PSI (689 kPa)	¢.	50118
20	Blocked Vent Spill Switch, 250°F (Vent Safety Shutoff)	1	50042
21	10" Diameter Draft Hood Current	1	90997
22	10" Automatic Vent Dampers	1	50168
24	Ignition Control -HW, SS8610M-1024, NAT, ☆	1	50672
25	Burner Access Panel – GM-07	1	91268
-	Conversion Kit, GM From SPRK LP TO SPRK N	1	91106
-	Conversion Kit, GM From SPRK N TO SPRK LP	1	91107



Peerless<sup>®</sup> Series 211A<sup>™</sup>



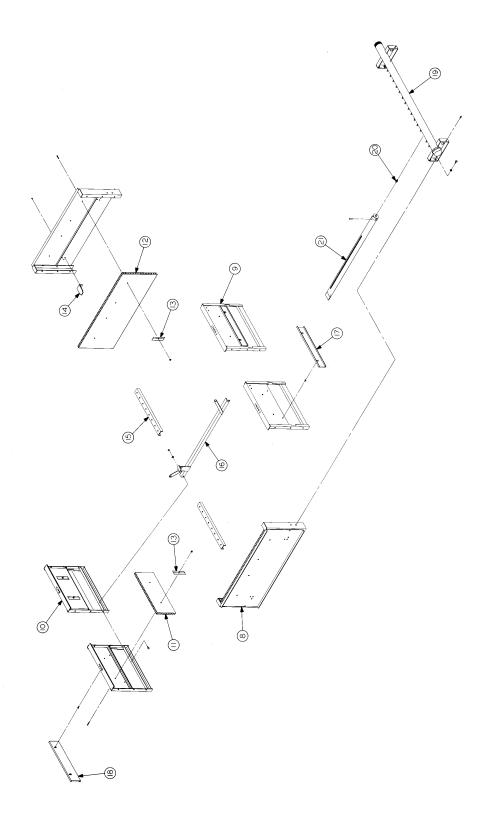


## Peerless<sup>®</sup> Series 211A<sup>™</sup>

	Description	Quantity Required	Stock Code
1	50# Right Hand End Section – GG1024	1	90059
2	50# Left Hand End Section – GG1023	1	90625
3	50# Plain Intermediate Section – GG1000	-	90356
4	50# Tapped Intermediate Section (Top Tappings) – GG1025	-	90065
-	50# Plain Intermediate Section w/ Insp. Tapping (Bottom Tappings) – GG1000-2	-	90358
-	80# Right Hand End Section – GG1024-1	-	90060
-	80# Left Hand End Section – GG1023-1	_	90626
-	80# Plain Intermediate Section – GG1000-1	-	90357
-	80# Tapped Intermediate Section – GG1025-1	_	90066
-	80# Plain Intermediate Section w/ Insp. Tapping – GG1000-3	-	90359
5	Tie Rod, 2 per Joint	2	90090
6	Flow Port Gasket, 2 per Section	2	51670
7	Hi Temp Rope for Sections, 5/8" (16 mm) ** Price per foot **	7.ft	55723
N/S	Section Assy Kit, 8 Seals, Rope Hardware Pyroseal (4/5 Section)	_	GG1030
N/S	Section Assy Kit, 10 Seals, Rope Hardware Pyroseal (6 Section)	_	GG1030-1
N/S	Section Assy Kit, 12 Seals, Rope Hardware Pyroseal (7 Section)	_	GG1030-2
N/S	Section Assy Kit,14 Seals, Rope Hardware Pyroseal (8 Section)	_	GG1030-3
8	Base Right End Panel w/ Insulation	1	90737
0	Base Left End Panel w/ Insulation	1	90738
8a	Knitted Tape 1 X 1/16 X 7ft.	1	99
	Base Front Panel Sub-Assembly w/ Insulation – 16-7/8" (429 mm) Wide 211A-04	1	90932
	Base Front Panel Sub-Assembly w/ Insulation – 22-1/2" (571 mm) Wide 211A-05	1	91800
9	Base Front Panel Sub-Assembly w/ Insulation – 28-1/8" (714 mm) Wide 211A-06	1	91801
	Base Front Panel Sub-Assembly w/ Insulation – 33-3/4" (857 mm) Wide 211A-07	1	91802
	Base Front Panel Sub-Assembly w/ Insulation – 39-3/8" (1 m) Wide 211A-08	1	91803
	Base Back Panel Sub-Assembly w/ Insulation – 16-7/8" (429 mm) Wide 211A-04	1	90934
	Base Back Panel Sub-Assembly w/ Insulation – 22-1/2" (571 mm) Wide 211A-05	1	91804
10	Base Back Panel Sub-Assembly w/ Insulation – 28-1/8" (714 mm) Wide 211A-06	1	91805
	Base Back Panel Sub-Assembly w/ Insulation – 33-3/4" (857 mm) Wide 211A-07	1	91806
	Base Back Panel Sub-Assembly w/ Insulation – 39-3/8" (1 m) Wide 211A-08	1	91807
	Base Front or Back Panel Insulation – For 16-7/8" (429 mm) Wide Panel 211A-04	1	50848
	Base Front or Back Panel Insulation – For 22-1/2" (571 mm) Wide Panel 211A-05	1	50849
11	Base Front or Back Panel Insulation – For 28-1/8" (714 mm) Wide Panel 211A-06	1	50850
	Base Front or Back Panel Insulation – For 33-3/4" (857 mm) Wide Panel 211A-07	1	50851
	Base Front or Back Panel Insulation – For 39-3/8" (1 m) Wide Panel 211A-08	1	50852
12	Base Left/Right End Panel Insulation	2	50853
13	Insulation Fastener, 1-1/2" x 5" 16 Gauge, (12 per base)	1	GG2104
13a	Bolt 10-24x1-1/2" RD, SS, (12 per base), Local Hdwr Supply	-	-
13b	Nut, 10-24x SS, (12 per base), Local Hdwr Supply	-	-
14	Burner Support Channel Clip	2	90590
	Burner Support Channel – For 16-7/8" (429 mm) Wide Base Panel 211A-04	1	90585
	Burner Support Channel – For 22-1/2" (571 mm) Wide Base Panel 211A-05	1	90586
15	Burner Support Channel – For 28-1/8" (714 mm) Wide Base Panel 211A-06	1	90587
	Burner Support Channel – For 33-3/4" (857 mm) Wide Base Panel 211A-07	1	90588
	Burner Support Channel – For 39-3/8" (1 m) Wide Base Panel 211A-08	1	90589
16	Angle Tie Brace (Angle Tie Brace Assembly)	1	90326



Peerless<sup>®</sup> Series 211A<sup>™</sup>



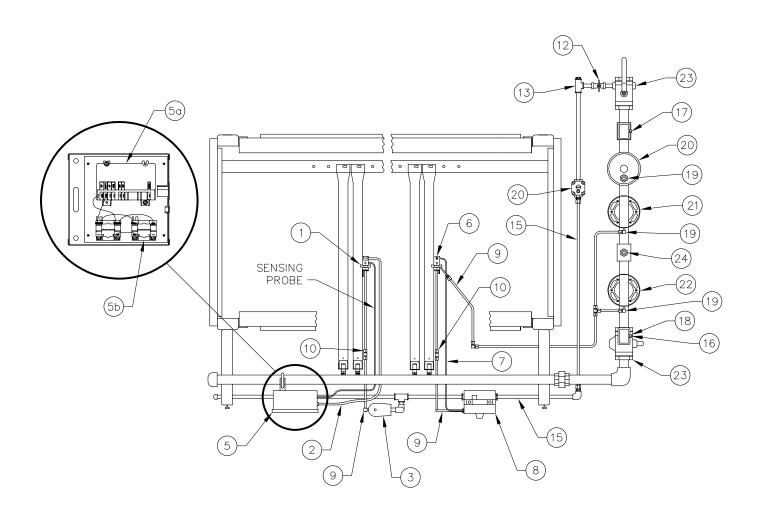


## Peerless<sup>®</sup> Series 211A<sup>™</sup>

	Description	Quantity Required	Stock Code
	Base Front Panel Cover Plate – 14-3/4" (375 mm) Wide Base Panel 211A-04	1	90316
	Base Front Panel Cover Plate – 20-3/8" (518 mm) Wide Base Panel 211A-05	1	90318
17	Base Front Panel Cover Plate – 26" (660 mm) Wide Base Panel 211A-06	1	90320
	Base Front Panel Cover Plate – 31-5/8" (803 mm) Wide Base Panel 211A-07	1	90322
	Base Front Panel Cover Plate – 37-1/4" (946 mm) Wide Base Panel 211A-08	1	90324
	Base Back Panel Cover Plate – 14-3/4" (375 mm) Wide Base Panel 211A-04	1	90317
	Base Back Panel Cover Plate – 20-3/8" (518 mm) Wide Base Panel 211A-05	1	90319
18	Base Back Panel Cover Plate – 26" (660 mm) Wide Base Panel 211A-06	1	90321
	Base Back Panel Cover Plate – 31 -5/8" (803 mm) Wide Base Panel 211A-07	1	90323
	Base Back Panel Cover Plate – 37-1/4" (946 mm) Wide Base Panel 211A-08	1	90325
21	Steel Burner (specify qty. required, see manual)	-	51045
21	Steel Burner w/ Pilot Mounting Clip (specify, see manual)	-	51046
-	Burner Support Clip GG2070	1	90590
	Flue Collector – 16" (406 mm) Wide, Box-14A	1	90557
22	Flue Collector – 21-9/16" (548 mm) Wide, Box-14B	1	90558
	Flue Collector – 27-1/8" (689 mm) Wide, Box-14C	1	90559
	Draft Hood – For GG-5000 w/ 12" (305 mm) Dia. Outlet	1	90399
23	Draft Hood – For GG-5000-1 w/ 12" (305 mm) Dia. Outlet	1	90400
23	Draft Hood – For GG-5000-1 w/ 14" (356 mm) Dia. Outlet	1	90401
	Draft Hood – For GG-5000-2 w/ 14" (356 mm) Dia. Outlet	1	90402
24	Front Flue Collector Hook Bolt, Per Collector (Long)	1	GG5003
25	Black Flue Collector Hook Bolt, Per Collector (Short)	1	GG5004
26	Flue Collector Mounting Bracket, Per Collector	1	GG5005
27	Hi Temp Rope for Flue Collector, 5/8" (16 mm) ** Price per foot **	2 ft	55723
28	Cleanout Cover Plate Sub-Assembly – Set of 2	1	90489
29	Hi Temp Rope for Cleanout Cover Plate, 5/8" (2 ft per Cleanout]	1	55723
-	Common End Panel and Cleanout Cover Plate Assembly – Carton No. 12	1	90282
-	Intermediate Panel Jacket Assembly – Carton No. 12A	1	90283
-	Intermediate Panel Jacket Assembly – Carton No. 12B	1	90284
-	Intermediate Panel Jacket Assembly – Carton No. 12C	1	90285
-	Intermediate Panel Jacket Assembly – Carton No. 12D	1	90286
-	Intermediate Panel Jacket Assembly – Carton No. 12E	1	90287
-	Steam Gauge (steam boilers only)	1	51769
-	Gauge Glass Set (steam boilers only)	1	50513
-	Hi Temp Sealing Cement	1	55726
-	Rope Seal Adhesive, Sta-Put Spray	-	55485
-	Orifice Spud (specify gas and altitude) – X4026	-	51729
-	CTN 211A Clean Out Cover Plate w/ Hardware	-	90489



Peerless<sup>®</sup> Series 211A<sup>™</sup>





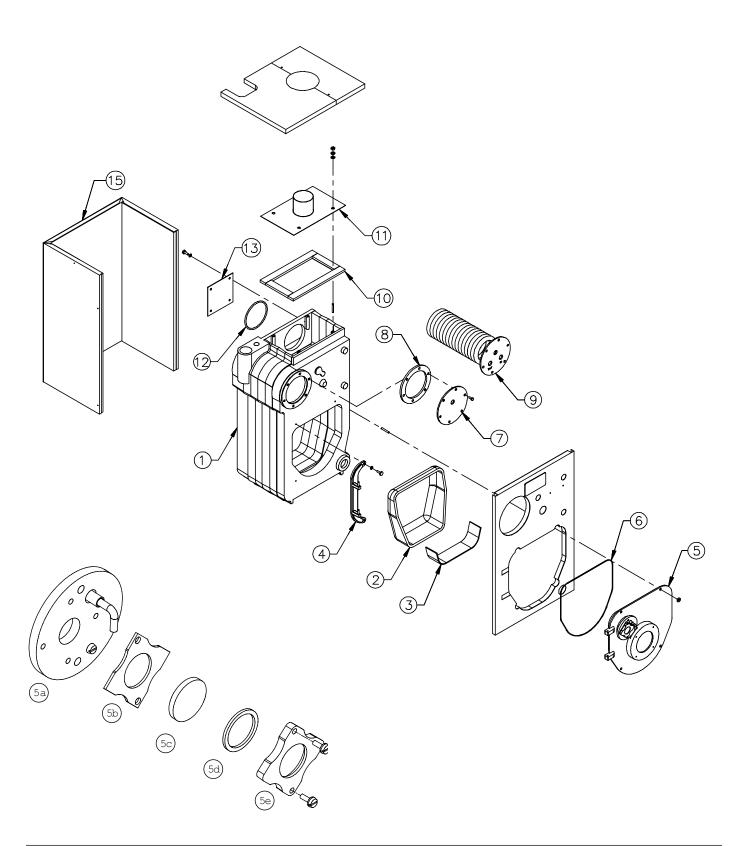
## Peerless<sup>®</sup> Series 211A™

Required         Code           Spark(E/E) Ignition System		Description	Quantity	Stock
N/S         RM7890A Sprk (obsolete 2008)         1         50656           N/S         RM7890A-1056 (OBS, see 50175)         1         50665           N/S         CTRL RM7890A2056 (Replaces 50665)         1         50175           N/S         Subbase Honeywell Q7800B2003         1         50166           N/S         Ignition Transformer (E-E system)         1         51299           1b         KIT Sprk NAT WIWIRE ASSY (OBS         1         90462           2020)         1b         KIT Sprk NAT Pilot Assy Q179 Nat.         1         51036           1b         KIT Sprk NAT Pilot Assy Q179 LP         1         51037           3b         120V Pilot Gas Valve Baso         1         50753           H3P to E1E Converts Sys STDG to         1         90931           1a         KIT Stdg NAT w/ Wire & Thermocouple         1         90463           N/S         SPRKR7890A         1         50752           3         Thermo-Pilot Gas Valve Baso         1         50752           4         Assy (obsolete 2013)         1         506557           7         36" Standing Aux. Pilot Valve Nat & LP         1         50557           6         Standing Aux. Pilot Valve Nat & LP         1         505752		Description	-	Code
N/S         RM7890A-1056 (OBS, see 50175)         1         50665           N/S         CTRL RM7890A2056 (Replaces 50665)         1         50175           N/S         Subbase Honeywell Q7800B2003         1         50166           N/S         Ignition Transformer (E-E system)         1         51295           1b         KIT Sprk NAT W/WIRE ASSY (OBS         1         90462           1b         KIT Sprk NAT Pilot Assy Q179 Nat.         1         51036           1b         KIT Sprk NAT Pilot Assy Q179 LP         1         51037           3b         120V Pilot Gas Valve Baso         1         50753           N/S         RM7890C Stdg (obsolete 2013)         1         50655           N/S         FM7890C Stdg (obsolete 2013)         1         50653           N/S         Griffee LP for Stdg Pilot †         1         50653           3         Thermo-Pilot Gas Valve Baso         1         50752           6         Standing Aux. Pilot Valve Nat & LP         1         50556           7         36" Lead Thermocouple         1         50557           7         36" Lead Thermocouple         1         50640           3         120V Pilot Gas Valve Baso H91BC-2,         1         50754 <td>S</td> <td>park(E/E) Ignition System</td> <td></td> <td></td>	S	park(E/E) Ignition System		
N/S         CTRL RM7890A2056 (Replaces 50665)         1         50175           N/S         Subbase Honeywell Q7800B2003         1         50166           N/S         Ignition Transformer (E-E system)         1         51296           1b         KIT Sprk NAT W/WIRE ASSY (OBS)         1         90462           1b         KIT Sprk NAT Pilot Assy Q179 Nat.         1         51037           3b         120V Pilot Gas Valve Baso         1         50753           Standing E-M Ignition System         1         50753           N/S         RM7890C Stdg (obsolete 2013)         1         50656           N/S         RM7890C Stdg (obsolete 2013)         1         90463           N/S         FNF to ETE Converts Sys STDG to         1         90931           1a         KIT Stdg NAT w/ Wire & Thermocouple         1         90463           N/S         Orifice LP for Stdg Pilot †         1         50656           3         Thermo-Pilot Gas Valve Baso         1         50752           6         Standing Aux. Pilot Valve Nat & LP         1         50556           7         36" Lead Thermocouple         1         50572           7         36" Lead Thermocouple         1         50572	N/S	RM7890A Sprk (obsolete 2008)	1	50658
N/S         Subbase Honeywell Q7800B2003         1         50166           N/S         Ignition Transformer (E-E system)         1         51295           1b         KIT Sprk NAT W/WIRE ASSY (OBS 2020)         1         90462           1b         KIT Sprk NAT Pilot Assy Q179 Nat.         1         51037           3b         120V Pilot Gas Valve Baso H91BA-3         1         50753           Standing E-M Ignition System         1         90462           N/S         RM7890C Stdg (obsolete 2013)         1         50655           N/S         SPRKR7890A         1         90463           N/S         Orifice LP for Stdg Pilot †         1         50635           3         Thermo-Pilot Gas Valve Baso H17CA-13/8         1         50752           6         Standing Aux. Pilot Valve Nat & LP         1         50556           7         36" Lead Thermocouple         1         50557           6         Standing Aux. Pilot , LP STDG .014 AB         1         50572           7         36" Lead Thermocouple         1         50572           5a         Ign Ctrl Hon S8610M3009         1         50672           1         Pilot - (HSP) Nat. 0.22 AB Orifice         1         50754           <	N/S	RM7890A-1056 (OBS, see 50175)	1	50665
N/S         Ignition Transformer (E-E system)         1         51295           1b         KIT Sprk NAT W/WIRE ASSY (OBS 2020)         1         90462           1b         KIT Sprk NAT Pilot Assy Q179 Nat.         1         51036           1b         KIT Sprk NAT Pilot Assy Q179 LP         1         51037           3b         120V Pilot Gas Valve Baso         1         50753           Standing E-M Ignition System         1         50753           N/S         RM7890C Stdg (obsolete 2013)         1         50655           N/S         SPRKR7890A         1         90463           N/S         Orifice LP for Stdg Pilot †         1         50635           3         Thermo-Pilot Gas Valve Baso         1         50752           4         3/8" Standing Aux. Pilot Valve Nat & LP         1         50752           5         Standing Aux. Pilot , LP STDG .014 AB         1         50575           6         Standing Aux. Pilot , LP STDG .014 AB         1         50575           7         36" Lead Thermocouple         1         50672           4         Ign Ctrl Hon S8610M3009         1         50672           5         Ign Ctrl Hon S8610M3009         1         50672           6 <td>N/S</td> <td>CTRL RM7890A2056 (Replaces 50665)</td> <td>1</td> <td>50175</td>	N/S	CTRL RM7890A2056 (Replaces 50665)	1	50175
1         3.1.1         1         1         1           1b         KIT Sprk NAT W/WIRE ASSY (OBS 2020)         1         90462           1b         KIT Sprk NAT Pilot Assy Q179 Nat.         1         51037           1b         KIT Sprk NAT Pilot Assy Q179 LP         1         51037           3b         120V Pilot Gas Valve Baso H91BA-3         1         50753           Standing E-M Ignition System         1         50753           N/S         RM7890C Stdg (obsolete 2013)         1         50656           N/S         RM7890C Stdg Pilot 5         1         90931           1a         KIT Strk M200A         1         90463           N/S         Orifice LP for Stdg Pilot †         1         50655           3         Thermo-Pilot Gas Valve Baso         1         50752           6         Standing Aux. Pilot Valve Nat & LP         1         50556           6         Standing Aux. Pilot Valve Nat & LP         1         50557           7         36" Lead Thermocouple         1         50672           1         Pilot - (HSP) Nat. 0.22 AB Orifice         1         50753           5         Standing Aux. Pilot 1.02 Cas         1         50754           3         <	N/S	Subbase Honeywell Q7800B2003	1	50166
10         2020)         1         90402           1b         KIT Sprk NAT Pilot Assy Q179 Nat.         1         51036           1b         KIT Sprk NAT Pilot Assy Q179 LP         1         51037           3b         120V Pilot Gas Valve Baso         1         50753           Standing E-M Ignition System         1         50753           N/S         RM7890C Stdg (obsolete 2013)         1         50656           N/S         RM7890C Stdg (obsolete 2013)         1         90463           N/S         SPRKR7890A         1         90931           1a         KIT Stdg NAT W/ Wire & Thermocouple         1         90463           N/S         Orifice LP for Stdg Pilot †         1         50635           3         Thermo-Pilot Gas Valve Baso         1         50752           8         3/8" Standing Aux. Pilot Valve Nat & LP         1         50557           7         36" Lead Thermocouple         1         50557           7         36" Lead Thermocouple         1         506402           1         Pilot - (HSP) Nat. 0.22 AB Orifice         1         506402           1         Pilot Gas Valve Baso H91BG-2, 1         50753         50753           120V Pilot Gas Valve Baso H91BG-	N/S	Ignition Transformer (E-E system)	1	51299
Ib         KIT Sprk NAT Pilot Assy Q179 LP         1         51037           3b         120V Pilot Gas Valve Baso H91BA-3 1/4"         1         50753           Standing E-M Ignition System         1         50753           N/S         RM7890C Stdg (obsolete 2013)         1         50655           N/S         RM7890C Stdg (obsolete 2013)         1         90931           1a         KIT Stdg NAT w/ Wire & Thermocouple         1         90463           N/S         Orifice LP for Stdg Pilot †         1         50655           3         Thermo-Pilot Gas Valve Baso         1         50752           8         3/8" Standing Aux. Pilot Valve Nat & LP         1         50752           6         Standing Aux. Pilot Valve Nat & LP         1         50752           6         Standing Aux. Pilot J         1         50556           6         Standing Aux. Pilot J         50557         36" Lead Thermocouple         1         506420           5a         Ign Ctrl Hon S8610M3009         1         50672         1         Pilot - (HSP) Nat. 0.22 AB Orifice         1         50754           3         120V Pilot Gas Valve Baso H91BG-2, 1/4         1         50753         505666           120V Pilot Gas Valve Baso H91BA-3	1b		1	90462
International and provided and pro	1b	KIT Sprk NAT Pilot Assy Q179 Nat.	1	51036
3b         H91BA-3 1/4"         1         50/53           Standing E-M Ignition System         1         50/53           N/S         RM7890C Stdg (obsolete 2013)         1         50659           N/S         HSP to E1E Converts Sys STDG to SPRK7890A         1         90931           1a         KIT Stdg NAT w/ Wire & Thermocouple Assy (obsolete 2013)         1         50659           N/S         Orifice LP for Stdg Pilot †         1         50635           3         Thermo-Pilot Gas Valve Baso H17CA-1 3/8         1         50752           8         3/8" Standing Aux. Pilot Valve Nat & LP         1         50752           6         Standing Aux. Pilot , LP STDG .014 AB         1         50557           7         36" Lead Thermocouple         1         50640           5a         Ign Ctrl Hon S8610M3009         1         50672           1         Pilot - (HSP) Nat. 0.22 AB Orifice         1         50753           3         1/4         1         50753           3b         120V Pilot Gas Valve Baso H91BG-2, 1/4         1         50754           3b         120V Pilot Gas Valve Baso H91BA-3 1/4         50754         50566           Valves)         1         50756         50566         5073	1b	KIT Sprk NAT Pilot Assy Q179 LP	1	51037
IV/S         RM7890C Stdg (obsolete 2013)         1         50652           N/S         HSP to E1E Converts Sys STDG to SPRKR7890A         1         90931           1a         KIT Stdg NAT w/ Wire & Thermocouple         1         90931           1a         KIT Stdg NAT w/ Wire & Thermocouple         1         90463           3.         Thermo-Pilot Gas Valve Baso         1         50752           3         Thermo-Pilot Gas Valve Baso         1         50752           6         Standing Aux. Pilot Valve Nat & LP         1         50752           6         Standing Aux. Pilot Valve Nat & LP         1         50556           6         Standing Aux. Pilot , LP STDG .014 AB         1         50557           7         36" Lead Thermocouple         1         50672           1         Pilot - (HSP) Nat. 0.22 AB Orifice         1         50672           1         Pilot - (HSP) Nat. 0.22 AB Orifice         1         50753           3         Ign Ctrl Hon S8610M3009         1         50753           7         36 Lga Valve Baso H91BG-2, 1/4         1         50753           3         120V Pilot Gas Valve Baso H91BA-3         1         50753           5b         "Switching Relay, (for 120V Gas         1<	3b		1	50753
N/S         HSP to E1E Converts Sys STDG to SPRKR/890A         1         90931           1a         KIT Stdg NAT w/ Wire & Thermocouple Assy (obsolete 2013)         1         90463           N/S         Orifice LP for Stdg Pilot †         1         50635           3         Thermo-Pilot Gas Valve Baso H17CA-1 3/8         1         50752           8         3/8" Standing Aux. Pilot Valve Nat & LP         1         50752           6         Standing Aux. Pilot Valve Nat & LP         1         50752           6         Standing Aux. Pilot Valve Nat & LP         1         50556           6         Standing Aux. Pilot , LP STDG .014 AB         1         50557           7         36" Lead Thermocouple         1         50839           Spark HSP Ignition System         5         5         50996           2         *Ignition & Sensing Cable w/32" Green Hi-Temp. Gr. Wire         1         50754           3b         120V Pilot Gas Valve Baso H91BG-2, 1/4         1         50753           5b         *Switching Relay, (for 120V Gas         1         50764           4         120V Pilot Gas Valve Baso H91BA-3         1         50753           5b         'Switching Relay, (for 120V Gas         1         50856           7 </td <td>S</td> <td></td> <td></td> <td></td>	S			
N/S         SPRKR7890A         1         90931           1a         KIT         Stdg NAT w/ Wire & Thermocouple Assy (obsolete 2013)         1         90463           N/S         Orifice LP for Stdg Pilot †         1         50635           3         Thermo-Pilot Gas Valve Baso         1         50752           6         Standing Aux. Pilot Valve Nat & LP         1         50752           6         Standing Aux. Pilot Valve Nat & LP         1         50556           6         Standing Aux. Pilot , LP STDG .014 AB         1         50557           7         36" Lead Thermocouple         1         50839           Spark HSP Ignition System         5         5         1         50640           2         "Ignition & Sensing Cable w/32" Green Hi-Temp. Gr. Wire         1         50754           3         120V Pilot Gas Valve Baso H91BG-2, 1/4         1         50754           3b         120V Pilot Gas Valve Baso H91BA-3         1         50754           5b         "Switching Relay, (for 120V Gas         1         50754           5b         "Switching Relay, Ufor 120V Gas         1         50756           5         Ignition Control Mtg. Box         1         X3005           6         Standi	N/S		1	50659
1a         KIT Stdg NAT w/ Wire & Thermocouple Assy (obsolete 2013)         1         90463           N/S         Orifice LP for Stdg Pilot †         1         50635           3         Thermo-Pilot Gas Valve Baso H17CA-1 3/8         1         50752           6         Standing Aux. Pilot Valve Nat & LP         1         50556           6         Standing Aux. Pilot , LP STDG .014 AB         1         50557           7         36" Lead Thermocouple         1         50672           5a         Ign Ctrl Hon S8610M3009         1         50672           1         Pilot - (HSP) Nat. 0.22 AB Orifice         1         50753           7         36" Lead Thermocouple         1         50762           1         Pilot - (HSP) Nat. 0.22 AB Orifice         1         50640           2         "Ignition & Sensing Cable w/32" Green Hi-Temp. Gr. Wire         1         50753           3         1/4         1         50753         50566           1/4         Sutching Relay. (for 120V Gas         1         50753           3b         120V Pilot Gas Valve Baso H91BG-2, 1/4         1         50753           5b         Valves)         1         50753           5b         Ignition Control Mtg. Box         1	N/S	, , , , , , , , , , , , , , , , , , ,	1	90931
N/S         Orifice LP for Stdg Pilot †         1         50635           3         Thermo-Pilot Gas Valve Baso H17CA-1 3/8         1         50752           8         3/8" Standing Aux. Pilot Valve Nat & LP         1         50752           6         Standing Aux. Pilot Valve Nat & LP         1         50752           6         Standing Aux. Pilot , LP STDG .014 AB         1         50556           6         Standing Aux. Pilot , LP STDG .014 AB         1         50557           7         36" Lead Thermocouple         1         50839           Spark HSP Ignition System         5         1         50672           1         Pilot - (HSP) Nat. 0.22 AB Orifice         1         50640           2         Hilder Sensing Cable w/32" Green         1         50640           1         Hi-Termp. Gr. Wire         1         50753           3         24V Pilot Gas Valve Baso H91BG-2, 1         50754         50           3b         120V Pilot Gas Valve Baso H91BA-3         1         50753           5b         *Switching Relay, (for 120V Gas         1         50764           3b         Transformer - 40VA         1         50756           5         Ignition Control Mtg. Box         1         X3005<	1a	KIT Stdg NAT w/ Wire & Thermocouple	1	90463
3         H17CA-1 3/8         1         \$0752           8         3/8" Standing Aux. Pilot Valve Nat & LP         1         \$0752           6         Standing Aux. Pilot , LP STDG .014 AB         1         \$0556           6         Standing Aux. Pilot , LP STDG .014 AB         1         \$05577           7         36" Lead Thermocouple         1         \$05839           Spark HSP Ignition System         5         1         pilot - (HSP) Nat. 0.22 AB Orifice         1         \$0640           2         Hignition & Sensing Cable w/32" Green Hi-Temp. Gr. Wire         1         \$0754         \$0640           3         24V Pilot Gas Valve Baso H91BG-2, 1         \$0753         \$0753           5b         Yswitching Relay, (for 120V Gas 1         \$0753           5b         *Switching Relay, (for 120V Gas 1         \$0754           7         Standing Aux. Pilot 1         \$0753           5         Ignition Control Mtg. Box 1         \$30566           Transformer - 40VA 1         \$0774           5         Ignition Control Mtg. Box 1         \$3095           6         Standing Aux. Pilot Thermocouple 1         \$0839           8         Thermo-Pilot Gas Valve Baso H17CA-1 1         \$0752           9         */4" Union C	N/S		1	50635
6         Standing Aux. Pilot         1         50556           6         Standing Aux. Pilot , LP STDG .014 AB         1         50557           7         36" Lead Thermocouple         1         50839           Spark HSP Ignition System         5         1         50642           5a         Ign Ctrl Hon S8610M3009         1         50672           1         Pilot - (HSP) Nat. 0.22 AB Orifice         1         50966           2         *Ignition & Sensing Cable w/32" Green Hi-Temp. Gr. Wire         1         50754           3         120V Pilot Gas Valve Baso H91BG-2, 1         50754         50754           3b         1/4         1         50753           3b         1/4         1         50753           3b         1/4         1         50754           3b         1/4         1         50754           3b         1/4         1         50753           3b         1/4         1         50754           3b         1/4         1         50754           3b         1/4         1         50754           3c         Switching Relay, (for 120V Gas         1         50566           Transformer - 40VA         1 </td <td>3</td> <td></td> <td>1</td> <td>50752</td>	3		1	50752
6         Standing Aux. Pilot , LP STDG .014 AB         1         50557           7         36" Lead Thermocouple         1         50839           Spark HSP Ignition System         5         Ign Ctrl Hon S8610M3009         1         50672           1         Pilot - (HSP) Nat. 0.22 AB Orifice         1         50996           2         *Ignition & Sensing Cable w/32" Green         1         50640           3         24V Pilot Gas Valve Baso H91BG-2, 1         50753           1/4         1         50753           3b         120V Pilot Gas Valve Baso H91BA-3 1         50753           3b         120V Pilot Gas Valve Baso H91BA-3 1         50753           5b         *Switching Relay, (for 120V Gas 1         50566           Transformer - 40VA         1         50791           Transformer - 100VA         1         51716           5         Ignition Control Mtg. Box         1         X3009           6         Standing Aux. Pilot         1         50752           7         Standing Aux. Pilot Thermocouple         1         50752           8         Thermo-Pilot Gas Valve Baso H17CA-1         1         50752           9         1/4" Pilot Tubing, alum.         1         718	8	3/8" Standing Aux. Pilot Valve Nat & LP	1	50752
7         36" Lead Thermocouple         1         50839           Spark HSP Ignition System         5         Ign Ctrl Hon S8610M3009         1         50672           1         Pilot - (HSP) Nat. 0.22 AB Orifice         1         50996           2         *Ignition & Sensing Cable w/32" Green Hi-Temp. Gr. Wire         1         50640           3         24V Pilot Gas Valve Baso H91BG-2, 1/4         1         50754           3b         120V Pilot Gas Valve Baso H91BA-3 1/4         1         50753           3b         120V Pilot Gas Valve Baso H91BA-3 1/4         1         50753           3b         120V Pilot Gas Valve Baso H91BA-3 1/4         1         50753           3b         120V Pilot Gas Valve Baso H91BA-3 1/4         1         50753           3b         1/4         1         50753           3c         Transformer - 40VA         1         50791           Transformer - 100VA         1         51716           5         Ignition Control Mtg. Box         1         X3009           6         Standing Aux. Pilot Thermocouple         1         50752           9         1/4" Pilot Tubing, alum. ** Price per foot **         1         718           10         1/4" Union Compression, Brass ** Price per fo	6	Standing Aux. Pilot	1	50556
Spark HSP Ignition System           5a         Ign Ctrl Hon S8610M3009         1         50672           1         Pilot - (HSP) Nat. 0.22 AB Orifice         1         50996           2         *Ignition & Sensing Cable w/32" Green Hi-Temp. Gr. Wire         1         50640           3         24V Pilot Gas Valve Baso H91BG-2, 1/4         1         50754           3b         120V Pilot Gas Valve Baso H91BA-3 1/4         1         50753           3b         120V Pilot Gas Valve Baso H91BA-3 1/4         1         50753           3b         120V Pilot Gas Valve Baso H91BA-3 1/4         1         50753           3b         120V Pilot Gas Valve Baso H91BA-3 1/4         1         50753           3b         120V Pilot Gas Valve Baso H91BA-3 1/4         1         50753           3c         Transformer - 40VA         1         50791           Transformer - 100VA         1         51716           5         Ignition Control Mtg. Box         1         X3009           6         Standing Aux. Pilot Thermocouple         1         50752           9         1/4" Pilot Tubing, alum. ** Price per foot **         1         718           10         1/4" Union Compression, Brass ** Price per foot **         1         769	6	Standing Aux. Pilot , LP STDG .014 AB	1	50557
5a         Ign Ctrl Hon S8610M3009         1         50672           1         Pilot - (HSP) Nat. 0.22 AB Orifice         1         50996           2         *Ignition & Sensing Cable w/32" Green Hi-Temp. Gr. Wire         1         50640           3         24V Pilot Gas Valve Baso H91BG-2, 1/4         1         50754           3b         120V Pilot Gas Valve Baso H91BA-3 1/4         1         50753           5b         *Switching Relay, (for 120V Gas         1         50764           5b         *Switching Relay, (for 120V Gas         1         50763           5b         Valves)         1         50764           1         Transformer - 40VA         1         50791           Transformer - 100VA         1         51716           5         Ignition Control Mtg. Box         1         X3009           6         Standing Aux. Pilot         1         50752           7         Standing Aux. Pilot Thermocouple         1         50752           9         1/4" Pilot Tubing, alum.         1         718           10         1/4" Pilot Tubing, alum.         1         718           10         1/4" Gas Pilot Shut Off valve         1         50559           13         Adapte	7	36" Lead Thermocouple	1	50839
1         Pilot - (HSP) Nat. 0.22 AB Orifice         1         50996           2         *Ignition & Sensing Cable w/32" Green Hi-Temp. Gr. Wire         1         50640           3         24V Pilot Gas Valve Baso H91BG-2, 1/4         1         50754           3b         120V Pilot Gas Valve Baso H91BA-3 1/4         1         50753           5b         *Switching Relay, (for 120V Gas         1         50566           Transformer - 40VA         1         50791           Transformer - 100VA         1         51716           5         Ignition Control Mtg. Box         1         50556           7         Standing Aux. Pilot         1         50752           7         Standing Aux. Pilot Thermocouple         1         50752           8         Thermo-Pilot Gas Valve Baso H17CA-1         1         50752           9         1/4" Pilot Tubing, alum.         1         718           10         ** Price per foot **         1         769           N/S         Bleed Clip         1         50559           13         Adapter 3/8" x 1/4"         1         53           14         Bleed restrictor, (Main valve bleed)         1         50631           15         3/8" Pilot Tubing, alu	S	park HSP Ignition System		
1         1         50000           2         *Ignition & Sensing Cable w/32" Green         1         50040           3         24V Pilot Gas Valve Baso H91BG-2, 1/4         1         50754           3b         120V Pilot Gas Valve Baso H91BG-2, 1/4         1         50753           3b         120V Pilot Gas Valve Baso H91BA-3 1/4         1         50753           5b         *Switching Relay, (for 120V Gas         1         50766           Transformer - 40VA         1         50791           Transformer - 100VA         1         51716           5         Ignition Control Mtg. Box         1         X3009           6         Standing Aux. Pilot         1         50752           7         Standing Aux. Pilot Thermocouple         1         50752           8         Thermo-Pilot Gas Valve Baso H17CA-1         1         50752           9         1/4" Pilot Tubing, alum.         1         718           10         ** Price per foot **         1         769           N/S         Bleed Clip         1         50559           13         Adapter 3/8" x 1/4"         1         53           14         Bleed restrictor, (Main valve bleed)         1         50631 </td <td>5a</td> <td>Ign Ctrl Hon S8610M3009</td> <td>1</td> <td>50672</td>	5a	Ign Ctrl Hon S8610M3009	1	50672
2         Hi-Temp. Gr. Wire         1         50040           3         24V Pilot Gas Valve Baso H91BG-2, 1/4         1         50754           3b         120V Pilot Gas Valve Baso H91BA-3 1/4         1         50753           5b         Valves)         1         50566           Transformer - 40VA         1         50791           Transformer - 40VA         1         50791           Transformer - 100VA         1         51716           5         Ignition Control Mtg. Box         1         50556           7         Standing Aux. Pilot         1         50752           8         Thermo-Pilot Gas Valve Baso H17CA-1         1         50752           9         1/4" Pilot Tubing, alum.         1         718           10         1/4" Union Compression, Brass         1         769           N/S         Bleed Clip         1         50556           13         Adapter 3/8" x 1/4"         1         50366           Misc gas train         1         718         1           10         1/4" Gas Pilot Shut Off valve         1         50556           13         Adapter 3/8" x 1/4"         1         50366           Misc gas train         1 <td>1</td> <td>Pilot - (HSP) Nat. 0.22 AB Orifice</td> <td>1</td> <td>50996</td>	1	Pilot - (HSP) Nat. 0.22 AB Orifice	1	50996
3       1/4       1       50734         3b       120V Pilot Gas Valve Baso H91BA-3 1/4       1       50753         5b       *Switching Relay, (for 120V Gas Valves)       1       50763         5c       Ignition Control Mtg. Box       1       50791         5       Ignition Control Mtg. Box       1       51716         5       Ignition Control Mtg. Box       1       50556         7       Standing Aux. Pilot       1       50556         7       Standing Aux. Pilot Thermocouple       1       50752         8       Thermo-Pilot Gas Valve Baso H17CA-1 3/8 for Aux Pilot       1       50752         9       1/4" Pilot Tubing, alum.       1       718         10       ** Price per foot **       1       769         N/S       Bleed Clip       1       50559         13       Adapter 3/8" x 1/4"       1       53         14       Bleed restrictor, (Main valve bleed)       1       50631         <	2		1	50640
3b         1/4         1         50753           5b         *Switching Relay, (for 120V Gas Valves)         1         50566           Transformer - 40VA         1         50791           Transformer - 40VA         1         50791           Transformer - 100VA         1         51716           5         Ignition Control Mtg. Box         1         50566           7         Standing Aux. Pilot         1         50556           7         Standing Aux. Pilot Thermocouple         1         50752           8         Thermo-Pilot Gas Valve Baso H17CA-1         1         50752           9         1/4" Pilot Tubing, alum.         1         718           10         1/4" Union Compression, Brass         1         769           N/S         Bleed Clip         1         50559           13         Adapter 3/8" x 1/4"         1         53           14         Bleed restrictor, (Main valve bleed)         1         50631           15         3/8" Pilot Tubing, alum.         1         719           14         Bleed restrictor, (Main valve bleed)         1         50631           15         3/8" Pilot Tubing, alum.         1         719           16 <td>3</td> <td></td> <td>1</td> <td>50754</td>	3		1	50754
Sb         Valves)         I         S0500           Transformer - 40VA         1         50791           Transformer - 100VA         1         51716           5         Ignition Control Mtg. Box         1         X3005           6         Standing Aux. Pilot         1         50556           7         Standing Aux. Pilot Thermocouple         1         50752           8         Thermo-Pilot Gas Valve Baso H17CA-1         1         50752           9         1/4" Pilot Tubing, alum.         1         718           10         **Price per foot**         1         718           10         **Price per foot **         1         50636           Misc gas train         1         50636           12         1/4" Gas Pilot Shut Off valve         1         50559           13         Adapter 3/8" x 1/4"         1         53           14         Bleed restrictor, (Main valve bleed)         1         50631           15         3/8" Pilot Tubing, alum.         1         719           16         1/8" Leak test cock Kit w/ plug, fittings         1         90972	3b		1	50753
Transformer - 40VA         1         50791           Transformer - 100VA         1         51716           5         Ignition Control Mtg. Box         1         51716           6         Standing Aux. Pilot         1         50556           7         Standing Aux. Pilot Thermocouple         1         50752           8         Thermo-Pilot Gas Valve Baso H17CA-1         1         50752           9         1/4" Pilot Tubing, alum.         1         718           10         ** Price per foot **         1         769           N/S         Bleed Clip         1         50556           13         Adapter 3/8" x 1/4"         1         50552           13         Adapter 3/8" x 1/4"         1         50556           14         Bleed restrictor, (Main valve bleed)         1         50556           13         Adapter 3/8" x 1/4"         1         53           14         Bleed restrictor, (Main valve bleed)         1         50631           15         3/8" Pilot Tubing, alum.         1         719           16         1/8" Leak test cock Kit w/ plug, fittings         1         90957	5b		1	50566
5         Ignition Control Mtg. Box         1         X3009           6         Standing Aux. Pilot         1         50556           7         Standing Aux. Pilot Thermocouple         1         50839           8         Thermo-Pilot Gas Valve Baso H17CA-1         1         50752           9         1/4" Pilot Tubing, alum.         1         718           10         ** Price per foot **         1         769           N/S         Bleed Clip         1         50636           Misc gas train         1         50559           12         1/4" Gas Pilot Shut Off valve         1         50559           13         Adapter 3/8" x 1/4"         1         53           14         Bleed restrictor, (Main valve bleed)         1         50631           15         3/8" Pilot Tubing, alum.         1         719           16         1/8" Leak test cock Kit w/ plug, fittings         1         90957		,	1	50791
6         Standing Aux. Pilot         1         50556           7         Standing Aux. Pilot Thermocouple         1         50839           8         Thermo-Pilot Gas Valve Baso H17CA-1         1         50752           9         1/4" Pilot Tubing, alum.         1         718           10         1/4" Union Compression, Brass         1         769           N/S         Bleed Clip         1         50636           Misc gas train         1         50636           12         1/4" Gas Pilot Shut Off valve         1         50559           13         Adapter 3/8" x 1/4"         1         53           14         Bleed restrictor, (Main valve bleed)         1         50631           15         3/8" Pilot Tubing, alum.         1         719           16         1/8" Leak test cock Kit w/ plug, fittings         1         90957		Transformer - 100VA	1	51716
7         Standing Aux. Pilot Thermocouple         1         50839           8         Thermo-Pilot Gas Valve Baso H17CA-1         1         50752           9         1/4" Pilot Tubing, alum.         1         718           10         1/4" Union Compression, Brass         1         769           N/S         Bleed Clip         1         50636           Misc gas train         1         769           12         1/4" Gas Pilot Shut Off valve         1         50559           13         Adapter 3/8" x 1/4"         1         53           14         Bleed restrictor, (Main valve bleed)         1         506361           15         3/8" Pilot Tubing, alum.         1         719           16         1/8" Leak test cock Kit w/ plug, fittings         1         90957	5	Ignition Control Mtg. Box	1	X3009
8         Thermo-Pilot Gas Valve Baso H17CA-1 3/8 for Aux Pilot         1         50752           9         1/4" Pilot Tubing, alum. ** Price per foot **         1         718           10         1/4" Union Compression, Brass ** Price per foot **         1         769           N/S         Bleed Clip         1         50636           Misc gas train         1         50559           13         Adapter 3/8" x 1/4"         1         53           14         Bleed restrictor, (Main valve bleed)         1         50631           15         3/8" Pilot Tubing, alum. ** Price per foot **         1         719           16         1/8" Leak test cock Kit w/ plug, fittings         1         90957	6	Standing Aux. Pilot	1	50556
8         3/8 for Aux Pilot         1         50/52           9         1/4" Pilot Tubing, alum. ** Price per foot **         1         718           10         1/4" Union Compression, Brass ** Price per foot **         1         769           N/S         Bleed Clip         1         50636           Misc gas train         1         50559           13         Adapter 3/8" x 1/4"         1         53           14         Bleed restrictor, (Main valve bleed)         1         50631           15         3/8" Pilot Tubing, alum. ** Price per foot **         1         719           16         1/8" Leak test cock Kit w/ plug, fittings         1         90957	7	Standing Aux. Pilot Thermocouple	1	50839
3         ** Price per foot **         1         1/10           10         1/4" Union Compression, Brass ** Price per foot **         1         769           N/S         Bleed Clip         1         50636           Misc gas train         1         50559           13         Adapter 3/8" x 1/4"         1         53           14         Bleed restrictor, (Main valve bleed)         1         50631           15         3/8" Pilot Tubing, alum. ** Price per foot **         1         719           16         1/8" Leak test cock Kit w/ plug, fittings         1         90957	8		1	50752
N/S         Bleed Clip         1         50636           Misc gas train         1         50559           12         1/4" Gas Pilot Shut Off valve         1         50559           13         Adapter 3/8" x 1/4"         1         53           14         Bleed restrictor, (Main valve bleed)         1         50631           15         3/8" Pilot Tubing, alum. ** Price per foot **         1         719           16         1/8" Leak test cock Kit w/ plug, fittings         1         90957	9	1/4" Pilot Tubing, alum. ** Price per foot **	1	718
Misc gas train           12         1/4" Gas Pilot Shut Off valve         1         50559           13         Adapter 3/8" x 1/4"         1         53           14         Bleed restrictor, (Main valve bleed)         1         50631           15         3/8" Pilot Tubing, alum. ** Price per foot **         1         719           16         1/8" Leak test cock Kit w/ plug, fittings         1         90957	10	1/4" Union Compression, Brass ** Price per foot **	1	769
12         1/4" Gas Pilot Shut Off valve         1         50559           13         Adapter 3/8" x 1/4"         1         53           14         Bleed restrictor, (Main valve bleed)         1         50631           15         3/8" Pilot Tubing, alum. ** Price per foot **         1         719           16         1/8" Leak test cock Kit w/ plug, fittings         1         90957	N/S	Bleed Clip	1	50636
13         Adapter 3/8" x 1/4"         1         53           14         Bleed restrictor, (Main valve bleed)         1         50631           15         3/8" Pilot Tubing, alum. ** Price per foot **         1         719           16         1/8" Leak test cock Kit w/ plug, fittings         1         90957	М	isc gas train		
14     Bleed restrictor, (Main valve bleed)     1     50631       15     3/8" Pilot Tubing, alum. ** Price per foot **     1     719       16     1/8" Leak test cock Kit w/ plug, fittings     1     00057	12	1/4" Gas Pilot Shut Off valve	1	50559
15         3/8" Pilot Tubing, alum.         1         719           16         1/8" Leak test cock Kit w/ plug, fittings         1         00057	13	Adapter 3/8" x 1/4"	1	53
15     ** Price per foot **     1     713       16     1/8" Leak test cock Kit w/ plug, fittings     1     00057	14	, , , , , , , , , , , , , , , , , , , ,	1	50631
16 1/8" Leak test cock Kit w/ plug, fittings 1 90957	15	3/8" Pilot Tubing, alum. ** Price per foot **	1	719
	16	1/8" Leak test cock Kit w/ plug, fittings assembly	1	90957

	Description	Quantity Required	Stock Code		
G	Gas switches				
17	Low Gas Pressure Switch, MR	1	50845		
18	High Gas Pressure Switch, MR	1	50844		
19	Vent limit,	1	50656		
R	egulators				
	1/4" Gas Regulator	1	50643		
	3/4"Gas Regulator	1	50644		
	1" Gas Regulator	1	50645		
20	1-1/4" Gas Regulator	1	50647		
20	1-1/2' Gas Regulator	1	50646		
	2" Gas Regulator	1	50648		
	2-1/2" Gas Regulator	1	50642		
	3" Gas Regulator	1	50641		
1:	20 Volt Diaphragm Valves				
	1" NPT. 120 Volt Diaphragm Valves	1	50598		
	1-1/4" NPT. 120 Volt Diaphragm Valves	1	50599		
21-	1-1/2" NPT. 120 Volt Diaphragm Valves	1	50600		
22	2" NPT. 120 Volt Diaphragm Valves	1	50601		
	2-1/2" NPT. 120 Volt Diaphragm Valves.	1	50602		
	3" NPT. 120 Volt Diaphragm Valves	1	50603		
1:	20 Volt Solenoid Valves				
	1" NPT. 120 Volt Solenoid Valves (obsolete 2007)	1	50741		
	1 1/4" NPT. 120 Volt Solenoid Valves	1	50743		
21- 22	1 1/2" NPT. 120 Volt Solenoid Valves (obsolete 2007)	1	50744		
22	2" NPT. 120 Volt Solenoid Valves	1	50746		
	2 1/2" NPT. 120 Volt Solenoid Valves	1	50747		
	3 " NPT. 120 Volt Solenoid Valves (obsolete 2007)	1	50745		
S	hut Off Valves				
	1/4" F X 1/4" F Pilot Ball Valve	2	50599		
	1", LH SHUT-OFF	2	51703		
	1-1/4", LH SHUT-OFF	2	51704		
23	1-1/2", LH SHUT-OFF	2	51705		
	50-GB7-A1 2", LH SHUT-OFF	2	51706		
	50-803-08, 2-1/2", LH SHUT-OFF	2	50524		
	64-100-01, 3", LH SHUT-OFF	2	50568		



Peerless<sup>®</sup> Series WV-DV™





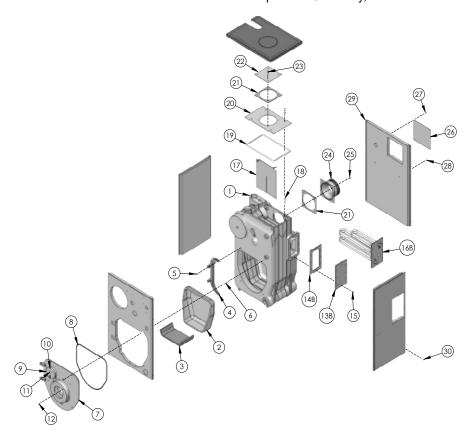
## Peerless<sup>®</sup> Series WV-DV™

	Description	Quantity Required	Stock Code
	Block Assembly Water – WPCT-03	1	90183
4	Block Assembly Water – WPCT-04	1	90184
1	Block Assembly Water – WPC-03	1	90186
	Block Assembly Water – WPC-04	1	90187
1a	2" Push Nipple (1) per Section	1	51543
1b	6" Push Nipple (1) per Section	1	51546
2	Target Wall	1	50795
	Base Liner, Insulation Blanket 1/2" x 3" x 14" (Obs 4/05)	1	50856
3	Base Liner, Insulation Blanket 1/2" x 6" x 14"	1	50857
-	Base Liner, Insulation Blanket 1/2" x 10 1/2" x 14"	1	50858
4	Swing Door Hinge	1	7240
5	Burner Mounting Plate Assembly	1	90137
	Burner Mounting Plate Insulation	1	50794
	Flame Observation Assembly	1	90754
	Flame Observation Cover Plate	1	SC1012
5a			
5b	Face Gasket	1	50230
5c	Pyrex Observation Window	1	51681
5d	Ring Gasket	1	50229
5e	Observation Glass Holder	-	_
5f	#10-32 X 3/4, Screw Sltd RD HD 18-8 SS , (Local Hdwr Supply)	2	_
6	Burner Mounting Plate Rope Seal, 3/8" ** Price Per Foot **	5 ft	51211
7	Steel Cover Plate (Front) Water	1	99812
8	Rubber Gasket (Front Plate)	1	51800
9	Tankless Coil – WV-DV-03	1	90637
	Tankless Coil – WV-DV-04	1	90534
10	Flue Collector Plate Blanket Seal	1	90999
11	Flue Collector Cover Plate 3 Section	1	50245
	Flue Collector Cover Plate 4 Section	1	50253
12	1/4" Rope Seal,( 2ft.) ** Price Per Foot **	2.ft	51209
13	Rear Outlet Cover Plate	1	90563
-	6" Flue Collar Adapter, Water	1	90568
14	6" Flue Collar Adapter, Steam	1	90386
	Jacket Assembly – WV-DV-03	1	90098
15	Jacket Assembly – WV-DV-04	1	90418
Water C	ontrols for Tankless Coil Boilers	, i	30410
N/S	Triple Aquastat, L8124A-1102 130-240, (HW Obsolete 1/08) w/Coil	3	
N/S	Triple Aquastat, L8124A-1102 130-240, (HW Obsolete 1/08) w/Coll	<u> </u>	50704
N/S			
	Electronic Triple Aquastat,L7224C-1004 , (12" Sensor) (180-240) Water Controls for Tankless Coil Boilers	§	50703
-			50000
N/S	Electronic Triple Aquastat , L7224U1002, (12" Sensor) (S/O)	<u> </u>	50690
N/S	3/4" Well std ("A"), 123-0870A	§	50629
N/S	3/4" Well extended ("C"), 123-0871A	§	50630
Water C		1	
N/S	3250, Oil I Reset & Lwco, Hydrolevel	<u> </u>	50343
N/S	Bracket / Sensor Assy, Hydrostat Surface Mt. 12", 48-103 Hydrostat	¢	54522
N/S	3/4" NPT Well, 48-202 Hydrostat		50792
Vent Co	mponents		
N/S	ZFLEX APPL Termination Adapter	1	7577
N/S	ZFLEX APPL Adapter	1	7576
N/S	Riello Burner Adapter	1	7615
N/S	Tube of Sealant, RTV-106 or RTV-108, (Local Hdwr Supply)	1	_
N/S	Concentric Vent Termination Kit	1	91776
N/S	Rope Seal for Flue Outlet Collar ** Price Per Foot **	4.ft	51209
N/S	Rope Seal for Combustion Chamber ** Price Per Foot **	6.ft	51210

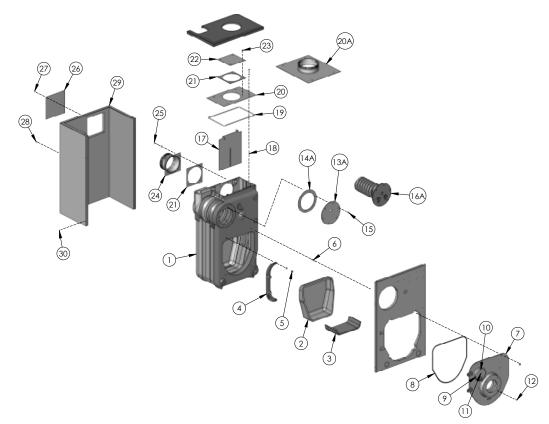


## Peerless<sup>®</sup> Series WBV<sup>®</sup>

All repair parts orders - no minimum charges. Please order with code number. All prices quoted are in U.S. dollars. All prices subject to change without notice. All prices F.O.B. Bally, PA



**Steam Boiler** 



#### Water Boiler



### Peerless<sup>®</sup> Series WBV<sup>®</sup>

	Description	Quantity Required	Stock Code
	Block Assembly – Water – WBV-e-03 (open)	1	90190
	Block Assembly – Water – WBV-e-04 (open)	1	90191
[	Block Assembly – Water – WBV-e-05 (open)	1	90192
[	Block Assembly – Water – WBV-e-03 (closed)	1	90348
1	Block Assembly – Water – WBV-e-04 (closed)	1	90349
[	Block Assembly – Steam – WBV-e-03 (open)	1	90707
[	Block Assembly – Steam – WBV-e-04 (open)	1	90708
	Block Assembly – Steam – WBV-e-03 (closed)	1	90193
	Block Assembly – Steam – WBV-e-04 (closed)	1	90194
2	Target Wall	1	50795
3	Base Liner, Insulation Blanket 1/2" x 6" x 14" 4 Section	1	50857
J	Base Liner, Insulation Blanket 1/2" x 10 1/2" x 14" 5 Section	1	50858
3a	Combustion Chamber Replacement Kit, incl. 2,3,6 7 Plate Insulation w/ Hardware	1	50693
4	Swing Door Hinge Kit, 5/16" x 1-1/2" Pins	1	7240
5	Bolt, 5/16-18 x 5/8" Lg., Hex HD (Hinge to Block)	2	91588
6	Stud, 5/16-18 x 2-1/4" Lg. (Burner Plate to Block)	2	51747
7	Burner Mounting Plate Assembly, ind. 7a, 8, 9, 10, 11	1	90158
7a	Burner Mounting Plate Insulation	1	50794
8	Burner Mounting Plate 1/2" Rope Seal 4.5' Ft	4.5 ft	51211
9	Observation Door (WB, EC, SC, JO-TW51677)	1	51677
10	Observation Door Set Screw ( 3/8-16 X 1/2 ), (Local Hdwr Supply)	1	99802
11	Pivot Screw (5/16-18 X 3/4), (Local Hdwr Supply)	1	7511
12	Stud, 5/16-18 x 1" Lg. (Burner to Plate)	4	51748
13a	Steel Cover Plate (Front) Water Comes with Gasket & Bolts	1	99812
13b	Steel Cover Plate (Rear) Steam Comes with Gasket & Bolts	1	90141
14a	Rubber Gasket (Front) Round	1	51800
14b	Rubber Gasket (Rear Section Plate)	1	51673
15	3/8-16 X 3/4 Hex HD Cap, (Local Hdwr Supply)	6	99788
10-	Tankless Coil,w/ 3 gpm - Water Only	1	90532
16a -	Tankless Coil, 4 & 5 Section - Water Only	1	90534
16b	Tankless Coil, 3 & 4 Section Steam Only	1	90530
17	Flue Baffle	1 per Flue	51613
18	5/16" X 1-1/2 Slts ,Washer & nuts, (Local Hdwr Supply)	4	51754
10	Flue Collector Plate Blanket Seal Kit (Obs 6/17)	1	90999
19	1/2" Rope Seal ** Price Per Foot **	5	51211
00	Flue Collector Cover Plate – WBV-e-03	1	90565
20	Flue Collector Cover Plate – WBV-e-04	1	90566
20a	Flue Collector Cover Plate – WV-05	1	90562
04	1/4" Rope Seal, (2) ft. , (Obs 6/17) ** Price Per Foot **	2	51209
21	Flue Outlet Gasket	1	PP5011
22	Top/Rear Outlet Cover Plate 7"X 7", 3-4 section only	1	90563
23	Screw #14x1/2" Lg., SMS	4	5039
	6" Flue Collar Adapter, Water	1	90568
24	6" Flue Collar Adapter, Steam	1	90386
26	Jacket Cover Plate w/ Hardware	1	51812
25, 27, 28	See Manual for Hardware	-	-
	Jacket Assembly (Metal) – Water – WBV-e-03	1	90864
	Jacket Assembly (Metal) – Water – WBV-e-04	1	90866
29	Jacket Assembly (Metal) – Water – WV-e-05	1	90868
	Jacket Assembly (Metal) – Steam – WBV-e-03	1	90865
	Jacket Assembly (Metal) – Steam – WBV-e-04	1	90867
30	Screw, #10 x 1/2" Lg., SMS	10	99992
-	6" Draft Regulator	1	90724
	7" Draft Regulator	1	90725



Peerless<sup>®</sup> Series WBV<sup>®</sup>

**Blank Page** 



## Peerless<sup>®</sup> Series WBV<sup>®</sup>

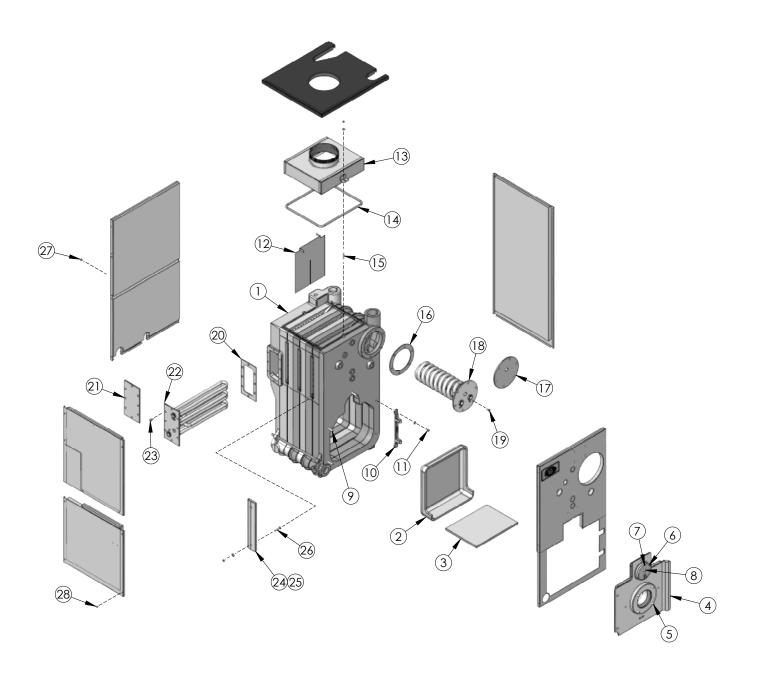
All repair parts orders - no minimum charges. Please order with code number. All prices quoted are in U.S. dollars. All prices subject to change without notice. All prices F.O.B. Bally, PA

	Description	Quantity Required	Stock Code
	Water Trim		
N/S	3250, Oil I Reset & Lwco, Hydrolevel	¢	50343
N/S	Sensor Assy, Hydrostat Surface Mt. 12", 48-103 Hydrostat	¢	54522
N/S	3/4" NPT Well, 48-202 Hydrostat	¢	50792
N/S	3/4" Safety Relief Valve, 30PSI	1	50501
N/S	Temperature Pressure Gauge	1	51324
N/S	Drain Valve, 3/4" NPT	1	50764
N/S	Harness Limit Control to Burner - Packaged Water boilers	¢	54507
N/S	Harness, Limit Control to Jbox/Burner - Knowckdown Water Boilers	¢.	54554
N/S	Harness, Circulator - Package Water Boilers	¢.	X7083
	Steam Trim		
N/S	Pressuretrol, Honeywell, PA404A1009 Standard	1	50549
N/S	Aquastat Limit Honeywell L4006A1058 w/ 3/4" well Optional	1	50535
N/S	Siphon 1/4" NPT, 90 Degree Brass - Probe LWCO Boilers	1	6667
N/S	Siphon 1/4" NPT, 180 Degree Brass - Float LWCO Boilers	1	6666
N/S	7-1/4" Gauge Glass, w/ Valves & Rods	1	50513
N/S	LWCO Hydrolevele CG450 - Probe Boilers	1	29041
N/S	LWCO, McDonnell & Miller 67PE-2 - Float Boiler	1	29003
N/S	Safety Relief Valve, 3/4" NPT, 15 PSIG	1	50510
N/S	Pressure Gauge	1	51325
N/S	Drain Valve, 3/4" NPT	1	50764
N/S	Harness, Probe to Junction Box - Packaged Boilers	1	X7085
N/S	Harness, Probe to Limit Control - Packaged Boilers	1	PP7031
N/S	Harness, Float to Limit Control & Junction Box - Packaged Boiler	1	EC7026
N/S	Harness w/ 4-pin Connector (Mates w/ burner harness at junction box) - KD Steam Boilers	1	EC7025
	Water Controls for Tankless Coil Boilers		
N/S	Triple Aquastat, L8124A-1102 130-240, (HW Obsolete 1/08) w/Coil	§	-
N/S	Triple Aquastat, L8124C-1102 130-240, (HW Obsolete 1/08) w/Coil	§	50704
N/S	Electronic Triple Aquastat,L7224C-1004 , (12" Sensor) (180-240)	§	50703
	Special Water Controls for Tankless Coil Boilers		
N/S	3/4" Well std ("A"), 123-0870A	§	50629
N/S	3/4" Well extended ("C"), 123-0871A	§	50630

§ Limited availability of parts



Peerless<sup>®</sup> Series EC<sup>™</sup>





### Peerless<sup>®</sup> Series EC<sup>™</sup>

	Description	Quantity	Stock
	Block Assembly – EC-03	Required	<b>Code</b> 90662
	Block Assembly – EC-03 Block Assembly – EC-04	1	90663
	Block Assembly – EC-05	1	90657
	Block Assembly – EC-06	1	90661
1	Block Assembly – EC(T)-03	1	90664
	Block Assembly – EC(T)-04	1	90665
	Block Assembly – EC(T)-05	1	90658
	Block Assembly – EC(T)-06	1	90660
-	Front Section	1	90006
_	Standard Intermediate Section	-	90000
-	Tapped Intermediate Section w/ 1" LWCO Tap	-	90002
-	Standard Back Section	1	90015
-	Tankless Back Section	-	90038
N/S	Large Push Nipple 1/Section #64 MCC-64	1	51546
N/S	Small Push Nipple 1/Section #12 MCC	1	51543
N/S	Draw Up Washer (large)	2	51163
N/S	Draw Up Washer (small)	2	51165
N/S	Draw Up Clamp Body	2	51146
N/S	Draw Up Clamp Jaws	4	51148
2	Target Wall	1	50768
N/S	Combustion Chamber Kit, EC/JO		50661
	Base Liner, 1/2" x 14" x 6" EC/EC(T)-03	1	50857
3	Base Liner, 1/2" x 14" x 10.5" EC/EC(T)-04	1	50858
	Base Liner, 1/2" x 14" x 18-3/4" EC/EC(T)-05	1	50846
4	Burner Mounting Plate Assembly for Standard Door	1	93530
5	Burner Mounting Plate Studs 5/16-18 x 1" Lg.	4	51748
N/S	Burner Mounting Insulation	1	50765
N/S	High Temp. Rope 1/2" Diameter ** Price Per Foot **	7.ft	55521
N/S	Insulation Hardware for Burner Mtg. Plate	1	95016
6	Observation Door	-	51677
7	Machine Screws 5/16-18 x 3/4" Lg. (Mount Observation Door)	1	99802
8	Machine Screw, 3/8-16 x 1/2" SS (Obs Port)	1	7511
9	5-16" - 18 x 2-1/4" Stud, (Local Hdwr Supply)	4	51747
10 10	Burner Mounting Plate Hinge Internal (Older Style)	1	51149 3920
10	Burner Mounting Plate Hinge Internal (Current)           Bolt Hex, Hd. 5/16-18 x 5/8" Lg. (Hinge to block)	1 2	91588
12	Flue Baffle	1 per flue	51613
12	KIT Flue Collector EC/EC(T)-03 EC5000	1	99536
	KIT Flue Collector EC/EC(T)-04 EC5000-1	1	99537
13	KIT Flue Collector EC/EC(T)-05 EC5000-2	1	99538
	KIT Flue Collector EC/EC(T)-06 EC5000-3	1	99539
14	Flue Seal, High Temp. Rope 1/2" Diameter, 7 Ft	7.ft	51211
15	3/8"-16 x 2-1/4" Bolt with Nuts & Washer, (Local Hdwr Supply)	2	51751
16	Round Gasket	1	51800
17	Tankless Cover Plate, KIT (Round) w/ Hardware (Water)	1	99812
18	Tankless Coil (Round) (Optional Water)	1	90534
19	3/8"-16 x 3/4" Hex Hd. Cap, (Local Hdwr Supply)	6	99788
20	Tankless Cover Plate (Rectangular) Gasket (Steam) (EC(T) Models)	1	90547
21	Cover Plate (Rectangular) w/ Gasket & Hardware	1	90140
22	Tankless Heater (Rectangular) (Optional Steam)	1	90546
23	3/8"-16 x 3/4" Hex Hd. Cap, (Local Hdwr Supply)	8	99788
	Side Cleanout Plate Kit, includes insulation & hardware (03 section)	1	50721
	Side Cleanout Plate Kit, Includes insulation & hardware (04 section)	1	50722
24			50721
24	Side Cleanout Plate Kit, includes insulation & hardware (05 section)	2	
	Side Cleanout Plate Kit, includes insulation & hardware (06 section)	1 each	50721, 50722
25	Side Cleanout Plate Kit, includes insulation & hardware (06 section)           Clean Out Insulation Board, 1/2 X 2-3/8 X 14", (1) per Plate	1 each 1	50721, 50722 50800
25 26	Side Cleanout Plate Kit, includes insulation & hardware (06 section)         Clean Out Insulation Board, 1/2 X 2-3/8 X 14", (1) per Plate         5/16"-18 x 1-3/4" Carriage, (2) ea. (Local Hdwr Supply)	1 each 1 2 per flue	50721, 50722 50800 93997
25 26 27	Side Cleanout Plate Kit, includes insulation & hardware (06 section)         Clean Out Insulation Board, 1/2 X 2-3/8 X 14", (1) per Plate         5/16"-18 x 1-3/4" Carriage, (2) ea. (Local Hdwr Supply)         Machine Screw, Truss Hd., 1/4-20 x 3/8" Lg. (jacket to Block)	1 each 1 2 per flue 2	50721, 50722 50800 93997 91590
25 26	Side Cleanout Plate Kit, includes insulation & hardware (06 section)         Clean Out Insulation Board, 1/2 X 2-3/8 X 14", (1) per Plate         5/16"-18 x 1-3/4" Carriage, (2) ea. (Local Hdwr Supply)         Machine Screw, Truss Hd., 1/4-20 x 3/8" Lg. (jacket to Block)         Screw, #10 x 1/2" Lg., SMS	1 each 1 2 per flue 2 18	50721, 50722 50800 93997 91590 99992
25 26 27	Side Cleanout Plate Kit, includes insulation & hardware (06 section)         Clean Out Insulation Board, 1/2 X 2-3/8 X 14", (1) per Plate         5/16"-18 x 1-3/4" Carriage, (2) ea. (Local Hdwr Supply)         Machine Screw, Truss Hd., 1/4-20 x 3/8" Lg. (jacket to Block)         Screw, #10 x 1/2" Lg., SMS         Jacket Panel Assembly, EC-03 / EC(T)-e-03	1 each 1 2 per flue 2 18 1	50721, 50722 50800 93997 91590 99992 90861
25 26 27	Side Cleanout Plate Kit, includes insulation & hardware (06 section)         Clean Out Insulation Board, 1/2 X 2-3/8 X 14", (1) per Plate         5/16"-18 x 1-3/4" Carriage, (2) ea. (Local Hdwr Supply)         Machine Screw, Truss Hd., 1/4-20 x 3/8" Lg. (jacket to Block)         Screw, #10 x 1/2" Lg., SMS	1 each 1 2 per flue 2 18	50721, 50722 50800 93997 91590 99992



Peerless® Series EC™

**Blank Page** 

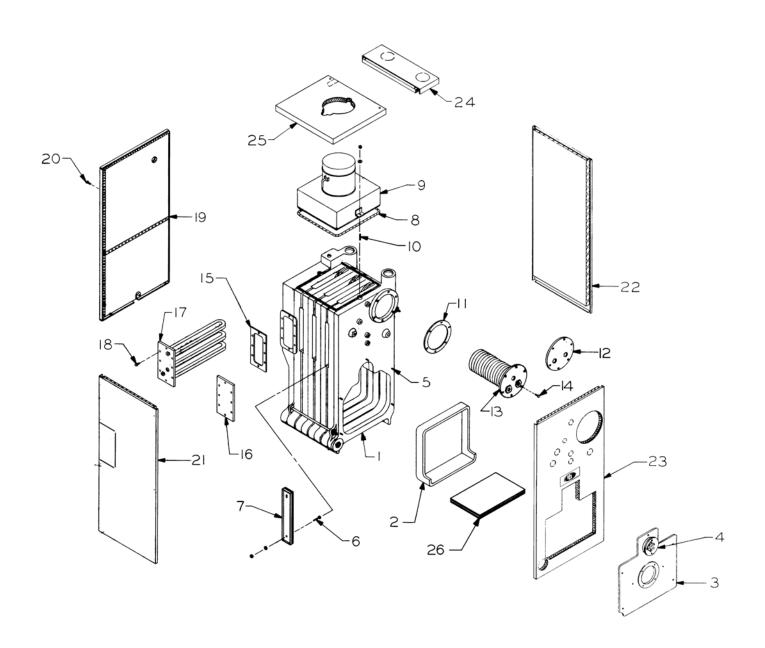


Peerless<sup>®</sup> Series EC<sup>™</sup>

	Description	Quantity Required	Stock Code	
	Water Trim			
N/S	3250, Oil I Reset & Lwco, Hydrolevel	¢	50343	
N/S	Sensor Assy, Hydrostat Surface Mt. 12", 48-103 Hydrostat	¢	54522	
N/S	3/4" NPT Well, 48-202 Hydrostat	¢	50792	
N/S	3/4" Safety Relief Valve, 30PSI	1	50501	
N/S	Temperature Pressure Gauge	1	51324	
N/S	Drain Valve, 3/4" NPT	1	50764	
N/S	Harness Limit Control to Burner - Packaged Water boilers	¢	54511	
N/S	Harness, Limit Control to Jbox/Burner - Knowckdown Water Boilers		54554	
N/S	Harness, Circulator - Package Water Boilers	¢	X7083	
	Steam Trim			
N/S	Pressuretrol, Honeywell, PA404A1009 Standard	1	50549	
N/S	Aquastat Limit Honeywell L4006A1058 w/ 3/4" well Optional	1	50535	
N/S	Siphon 1/4" NPT, 90 Degree Brass - Probe LWCO Boilers	1	6667	
N/S	Siphon 1/4" NPT, 180 Degree Brass - Float LWCO Boilers	1	6666	
N/S	7-1/4" Gauge Glass, w/ Valves & Rods		50513	
N/S	LWCO Hydrolevele CG450 - Probe Boilers	1	29041	
N/S	LWCO, McDonnell & Miller 67PE-2 - Float Boiler	1	29003	
N/S	Safety Relief Valve, 3/4" NPT, 15 PSIG	1	50510	
N/S	Pressure Gauge	1	51325	
N/S	Drain Valve, 3/4" NPT	1	50764	
N/S	Harness, Probe to Junction Box - Packaged Boilers	1	X7085	
N/S	Harness, Probe to Limit Control - Packaged Boilers		EC7021	
N/S	Harness, Float to Limit Control & Junction Box - Packaged Boiler	1	EC7026	
N/S	Harness w/ 4-pin Connector (Mates w/ burner harness at junction box) - KD Steam Boilers	1	EC7025	
N/S	KIT Steam Piping EC/ECT-03	-	63913	









### Peerless<sup>®</sup> Series SC<sup>™</sup>

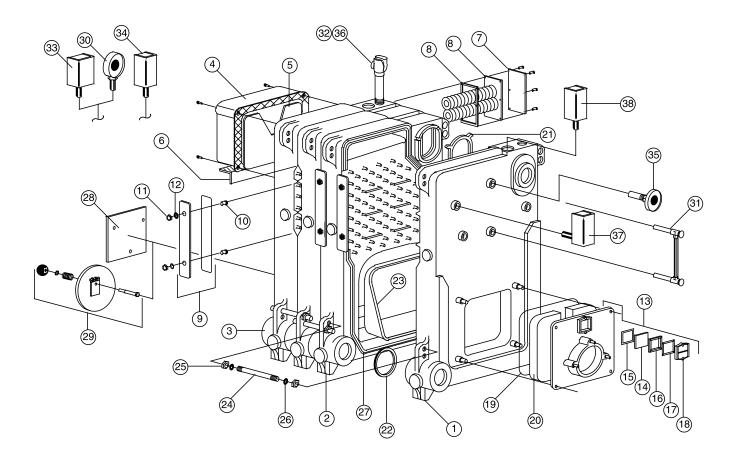
All repair parts orders - no minimum charges. Please order with code number. All prices quoted are in U.S. dollars. All prices subject to change without notice. All prices F.O.B. Bally, PA

	Description	Quantity Required	Stock Code		Description	Quantity Required	Stock Code	
	Block Asmbly SC/SC-e-05 Models X-1099	1	90239	13	Tankless Coil (Opt. Water Only) 3 to 8.0 GPM X1020	1	90534	
1	Block Asmbly SC/SC-e-06 Models X-1100	1	90758		Tankless Coil (Opt. Water Only) 6.5 to 20.0 GPM X1022	1	90539	
	Block Asmbly SC(T)/SC(T)-e-05 Models X-1 099	1	90242	14	3/8"-16 x 3/4" Hex Hd. Cap, (Local Hdwr Supply)	6	99788	
	Block Asmbly SC(T)/SC(T)-e-06 Models X-1 100	1	90755	15	Rubber Gasket (SCT Models Rectangular)	1	90547	
	Front Split Block Asmbly SC/SC-e models -1 018	-	90677	16	Cover Plate Kit (SCT Models Rectangular)	1	90140	
	Front Split Block Asmbly SC/SC-e models-1018-1	-	90678	17	Tankless Heater (Optional SC(T)/-e Models)	1	90546	
	Back Split Block Asmbly SC/SC-e models-1 019	-	90679	18	Rectangular, X1082 3/8"-16 x 3/4" Hex Hd. Cap, (Local Hdwr Supply)	8	99788	
	Back Split Block Asmbly SC/SC-e models-1 01 9-1	-	90680	26	Ceramic Blanket Liner –14"x14x18"	1	50846	
	Back Split Block Asmbly SC/SC-e models-1 019-2	-	90673	19	Back Jacket Panel (for reference only)	-	-	
	Back Split Block Asmbly SC(T)/SC(T)-e Models SC-1 02	-	90681	20	1/4"-20 x 3/8" Mach. Screws	_	_	
	Back Split Block Asmbly SC(T)/SC(T)-e SC-1 021-1	-	90682	20	Left Side Jacket Panel (for reference only)	_	_	
	Back Split Block Asmbly SC(T)/SC(T)-e Models	-	90683	22	Right Side Jacket Panel (for reference only)	_		
N/S	SC-1021- Front Section w/ 2-1/2" Tap	1	90007	22	Front Jacket Panel (for reference only)	_		
N/S	Front Section w/ 2" Tap	1	90006	23	Right Top Jacket Panel (for reference only)	_		
N/S	Standard Intermediate Section	-	90000	24	Right Left Jacket Panel (for reference only)	_		
N/S	Tapped Intermediate Section	_		90047 *Complete Assembly Jackets				
N/S	Tapped Interm. Section w/ LWCO Tap					90240		
N/S		-	90002				90240	
	Standard Back Section w/ 2-1/2" Tap	-		_	SC/SC(T)-06	1	90306	
N/S	Standard Back Section w/ 2" Tap	-	90015	-	SC/SC(T)-07	1		
N/S	Tan kless Back Section w/ 2-1/2" Tap	1	90039	-	SC/SC(T)-08	1	90308	
N/S	Tan kless Back Section w/ 2" Tap	1	90038	-	SC/SC(T)-09	1	90309	
N/S	Large Push Nipple 1/Section #64	1	51546	-	SC/SC(T)-10	1	90310	
N/S	Small Push Nipple 1/Section #12	1	51543	-	SC/SC(T)-e-05	1	41500	
N/S	Draw Up Washer (large)	2	51163	-	SC/SC(T)-e-06	1	41600	
N/S	Draw Up Washer (small)	2	51165	-	SC/SC(T)-e-07	1	41700	
N/S	Draw Up Clamp Body	2	51146	-	SC/SC(T)-e-08	1	41800	
N/S	Draw Up Clamp Jaw	2	51148	-	SC/SC(T)-e-09	1	41900	
2	Target Wall X-3019	1	50768	-	SC/SC(T)-e-10	1	41100	
3	4-11/16", Burner Mtg Plate, Beckett, Carlin	1	90605	-	Baffle Plates - SC-e/SC(T)-e, 1 per Flue Way	1	51591	
	6-1/2", Burner Mtg Plate, Carlin Gas	1	90526	-	Flue Rod Baffle Set 05 SC(T)	-	91760	
	6-1/2", Burner Mtg Plate, Midco RE650/ LNB	1	90898	-	Flue Rod Baffle Set 06 SC(T)	-	91761	
Ŭ	6-1/2", Burner Mtg Plate, PF JR15A	4	00004	-	Flue Rod Baffle Set 07 SC(T)	-	91762	
	& JR30A	1	90604	-	Flue Rod Baffle Set 08 SC(T)	-	91763	
	7 1/2", Burner Mtg Plate, PF C1,Webster JB1	1	90243	-	Flue Rod Baffle Set 09 SC(T)	2	91760	
N/S	Combustion Chamber Plate Insulation	1	50765			1	91760	
N/S	Insulation Hardware required for Combustion Chamber Cover & Insul.	1	95016	-	Flue Rod Baffle Set 10 SC(T)	1	91761	
4	Flame Observation Assembly	1	90754 Assembly Kit – Box 6					
5	5-16" - 18 x 2-1/4" Stud, (Local Hdwr Supply)	4	51747					
6	5/16"-18 x 1-3/4" Carriage Bolt w/Nut	2	_	D	raw Rods – (3 per set)			
7	Side Cleanout Cover Plate, (1) per joint	1	51772	-	-07 models	2	90718	
7a	Clean Out Insulation Board, 1/2 X 2-3/8 X 14", (1)	1	50800	-	-08 models	2	90719	
7a	per Plate	1	50600	-	-09 models	2	90720	
8	Flue Seal, High Temp. Rope 1/2" Diameter ** Price Per Foot **	7. ft	51211	-	-10 models	2	90721	
	Flue Collector and Damper Asmbly -05 model	1	90241	Т	rim – Water, SC/SC(T) models only	LI		
	Flue Collector and Damper Asmbly -06 model	1	99540	-	SC/SC(T)-05 thru SC/SC(T)-07	1	94046	
	Flue Collector and Damper Asmbly -07 model	1	99541	-	SC/SC(T)-08 thru SC/SC(T)-10	1	94047	
9	Flue Collector and Damper Asmbly -08 model	1	99542	_	rim – Steam			
	Flue Collector and Damper Asmbly -09 model	1	99543	-	-05/-06 models	1	94049	
	Flue Collector and Damper Asmbly -10 model	1	99544	-	-07 models	1	94050	
9a	7" Damper Assembly	1	_	-	-08 thru -10 models	1	94051	
9a	9" Damper Assembly	1	_	Controls				
9a	10" Damper Assembly	1	_	- SC/SC(T)-05 thru SC/SC(T)-10 – Water 1 90675				
-	3/8"-16 x 2-1/4" Stud with Nuts & Washer, (Local	2	51751	-	-05 thru -10 models – Steam Standard	1	90845	
10	Hdwr Supply)		51751	-	-05 thru -10 models – Steam Optional	1	90388	
11	Rubber Gasket (Round)	1	51800			•		
12	Cover Plate (Round)	1	91477					

Unless otherwise noted, parts are for both the Series SC/SC(T) and Series SC/SC(T)-e boilers.



Peerless<sup>®</sup> Series CC<sup>™</sup>



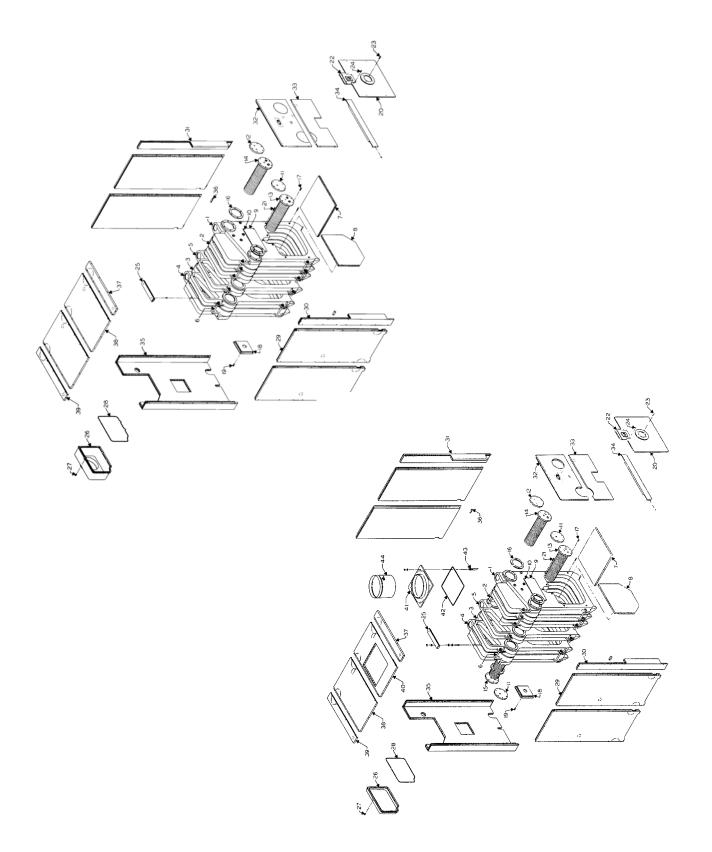


#### Peerless<sup>®</sup> Series CC<sup>™</sup>

	Description	Quantity Required	Stock Code
1	Front Section	1	69101
	Front Section, Inspection Tapp, (3) 1-1/2 per section	\	69102
	Intermediate Section	1	69103
2	Intermediate Section, Inspection Tapp, (3) 1-1/2 per section	¢	69104
2	Intermediate Heater Section	Ċ.	69105
	Intermediate Heater Section, Inspection Tapp, (3) 1-1/2 per section	₿. Ø	69106
0	Back Section	1	69109
3	Back Section, Inspection Tapp, (3) 1-1/2 per section	1	69110
	7" Flue Box Assembly, Hood, Slide Damper, Angle Bracket, and Hardware	1	69303
	8" Flue Box Assembly, Hood, Slide Damper, Angle Bracket, and Hardware	1	69305
4	9" Flue Box Assembly, Hood, Slide Damper, Angle Bracket, and Hardware	1	69307
	10" Flue Box Assembly, Hood, Slide Damper, Angle Bracket, and Hardware	1	69308
4a	Flue Outlet Adapter 10" to 12" CC-11/12	1	69311
5	Slide Damper Only	1	92050
6	Angle Bracket Only	1	92051
7	Tankless Cover Plate Assembly (includes hardware and gasket)	1	92052
8	Tankless Coil (includes hardware and gasket)	1	69361
8a	Tankless Cover Plate Gasket	1	92053
9	Clean Out Cover Plate assembly includes: Clean Out Plate, Insulation and rope	1	92054
10, 11, 12	Clean Out Cover Plate Hardware Kit (2 Sections)	1	92055
10, 11, 12	Burner Mounting Plate Assembly Includes: Burner Plate, with Observation Glass assembly	1	02000
	Burner Mounting Plate Assembly 6-1/2" Opening (Beck G/O, Carlin)	1	69351
13	Burner Mounting Plate Assembly 7-3/4" Opening (Beck G/O,PF J&C)	1	69352
	Burner Mounting Plate Assembly 9-1/8" Opening (Deck O/c), 1 640)	1	69353
13a	Burner Mounting Plate Hardware	1	7653
14	Observation Glass	1	7648
15	Observation Glass Gasket	1	7650
16	Observation Glass Gasket	1	7649
10	Observation Glass Holder	1	7651
17	Observation Cover Plate	1	7677
10	Rope Seal 1/4" x 4.75ft. ** Price Per Foot **	5 ft	92056
19	Burner Door Insulation CC-03 though 06 (Beckett Burner)	1	69330
20	Burner Door Insulation CC-03 though 12	1	69331
20a	Burner Door Insulation Hardware	1	92057
20a 21	Upper Port Gasket (Viton) 1 per Section	1	92058
21	Lower Port gasket (Viton) 1 per Section	1	92059
22	Target Wall CC-03 through 06 only	1	69340
23	Draw Rod 5/8" x 9" (4 Rods per Section)	1	92060
24		1	51567
25	Hex Nut 5/8" (2 per Rod)	1	7289
20	Washer 5/8" (1 per Rod)	10.5'	92061
27	Rope 3/8" 10' 4" per section Rear Observation Cover Plate CC-03 through 06	10.5	92062
20	Rear Observation Cover Plate CC-05 through 12	1	92062
		I	92003
Steam Ti		1	02064
30	3-1/2" Steam Gage w/internal siphon	1	92064
31	Gage Glass Set 92065	1	92065
20	1" Safety Relief Valve 15 PSI (CC-03 through 05)	1	92066
32	1-1/4" Safety Relief Valve 15 PSI (CC-06 through 10)		92067
22	1-1/2" Safety Relief Valve 15 PSI (CC-11/12)	1	92068
33	PA 404A Operating Control 50549	1	50549
34 Watar Tr	L4079B Limit Control 50681	1	50681
Water Tr		4	00000
35	3-1/2" Pressure/Temperature Gage	1	92069
~~	3/4" 40 PSI Relief Valve CC-03 through 08	1	92070
36	1" 40 PSI Relief Valve CC-09 through 11	1	92071
	1-1/4" 40 PSI Relief Valve CC-12	1	92072
37	L4006A Operating Control	1	51702
38	L4006E Hi Limit Control w/ Manual Reset	1	50570



# Peerless<sup>®</sup> Series LC/LCE<sup>™</sup>





# Peerless<sup>®</sup> Series LC/LCE<sup>™</sup>

All repair parts orders - no minimum charges. Please order with code number. All prices quoted are in U.S. dollars. All prices subject to change without notice. All prices F.O.B. Bally, PA

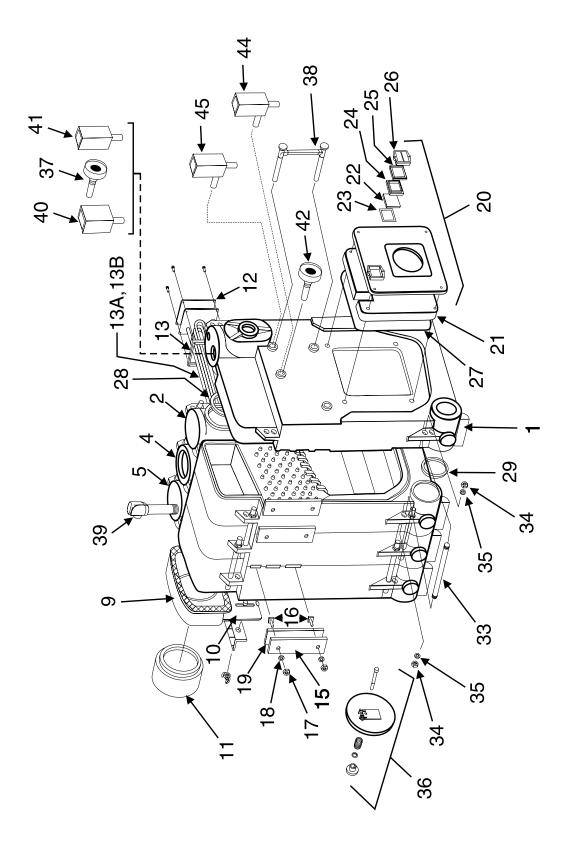
	Description	Quantity Required	Stock Code
1	Front Section #50	1	86010
2	Intermediate Section w/ 1" Tapping #50	-	86005
3	Intermediate Section Plain #50	-	86004
4	Back Section #50	1	86018
5	3" Tapped Intermediate Section #50	-	86008
-	Intermediate Section w/ (2) 1-1/2" Inspection Tappings #5	-	86014
-	Tankless Back Section	1	86026
-	Top Outlet Intermediate Section	-	86100
-	Upper Flow Port Gasket	2	51671
-	Lower Flow Port Gasket	1	51672
6	Tie Rod w/Hardware	4	90090
-	5/8" Diameter High Temp Rope ** Price Per Foot **	13. ft	55723
7	Ceramic Fiber Base Liner – Models LC-04 thru LC-12	1	50862
8	Ceramic Fiber Target Wall	1	50854
9	Front Cleanout Plate (C.I.)	1	90921
_	Observation Glass	1	51681
- 1	Observation Gasket	1	90091
11	Steel Cover Plate w/ Gasket & Screws	_	91477
13	Tankless Heater Location 1 (specify heater model number) See TPS Book	_	-
14	Tankless Heater Location 2 (not used on steam) See TPS Book	_	_
15	Tankless Heater Location 3 (specify heater model number)See TPS Book	_	_
16	Rubber Gasket (specify qty.)	1	51800
18	Rear Observation Assembly	1	90923
20	Burner Mounting Plate (see ComponetsBook charts)	1	_
-	Combustion Cover Plate Insulation	1	50798
-	Hardware Mounting Kit	1	90964
22	Flame Observation Assembly (Front)	1	90922
25	Cleanout Cover Plate (Steel)	1	51772
-	Cleanout Cover Plate Insulation	_	50800
	Rear Flue Box w/ 9" Flue Outlet – Models LC-04, LC-05	1	86040
	Rear Flue Box w/ 10" Flue Outlet – Models LC-06 thru LC-08"	1	86041
26	Rear Flue Box w/ 12" Flue Outlet – Models LC-09 thru LC-12"	1	86042
	Rear Flue Box w/ 14" Flue Outlet	1	86043
	Rear Flue Box w/ 16" Flue Outlet	1	86044
28	Rear Flue Box Hi Temp Rope, 1/4" Diameter x 65" Long * Price per ft *	6.ft	51209
	Side Jacket Panel – LC-6000 – Models LC-04, LC-08	-	_
	Side Jacket Panel – LC-6001 – Models LC-05, LC-08 thru LC-10	-	_
29	Side Jacket Panel – LC-6002 – Models LC-06, LC-10 thru LC-12	-	_
	Side Jacket Panel – LC-6003 – Models LC-07, LC-12	-	_
-	Rear Flue Cover Plate – LCE-5005	-	51131
-	Top Flue Outlet Plate 14" – LCE-5006	-	51132
-	Top Flue Outlet Plate 16" – LCE-5006-1	_	51133
-	Silicone Sealer (2.8 oz.) – GE108RTVG	1	7605
30	Left Front Jacket Corner Panel – LC-6011	_	86030

	Description	Quantity Required	Stock Code	
31	Right Front Jacket Corner Panel – LC-6010	1	86030	
32	Upper Front Jacket Panel – LC-6007	-	-	
33	Middle Front Jacket Panel – LC-6008	-	-	
34	Lower Front Jacket Rail – LC-6009	-	_	
35	Back Jacket Panel – LC-6012	-	-	
36	Side Jacket Panel Support Angle – LC-6014	-	86031	
37	Front Top Jacket Panel – LC-6005	-	86030	
	Top Jacket Panel – LC-6004 – Models LC-04, LC-0	-	86032	
	Top Jacket Panel – LC-6004-1 – Models LC-05, LC-08 thru LC-1	-	86033	
38	Top Jacket Panel – LC-6004-2 – Models LC-06, LC-10 thru LC-1	_	86034	
	Top Jacket Panel – LC-6004-3 –	_	86094	
20	Models LC-07, LC-1			
39	Rear Top Jacket Panel – LC-6006	-	86030	
- I	ssembly Kit Section Assy. Kit, A Carton, 3 Section	1	86050	
-	Section Assy. Kit, A Carton, 3 Section Section Assy. Kit, B Carton, 4 Section	1	86050	
	Section Assy. Kit, B Carton, 4 Section Section Assy. Kit, C Carton, 5 Section	1	86051	
$\vdash$	Section Assy. Kit, D Carton, 6 Section	1	86052	
	Section Assy. Kit, E Carton, 7 Section	1	86053	
F	lue Baffles	1		
	LC1023 – LC-04	_	LC1023	
	LC1023-1 – LC-05	_	LC1023-1	
	LC1 023-2 – LC-06	_	LC1023-2	
	LC1 023-3 – LC-07	_	LC1023-3	
	LC1 023-4 – LC-08	_	LC1023-4	
	LC1 023-5 – LC-09	_	LC1023-5	
	LC1023-6 – LC-10	_	LC1023-6	
	LC1 023-7 – LC-1 1	_	LC1023-7	
	LC1023-8 – LC-12	_	LC1023-8	
С	hannel Rails			
-	LC-1030 – LC-04	1	90160	
-	LC-1030-1 – LC-05	1	90161	
-	LC-1030-2 – LC-06	1	90162	
-	LC-1030-3 – LC-07	1	90163	
-	LC-1030-4 – LC-08	1	90164	
_	LC-1030-5 – LC-09	1	90165	
_	LC-1030-6 – LC-10	1	90166	
_	LC-1030-7 – LC-11	1	90167	
_	LC-1030-8 – LC-12	1	90168	
T	rim – Steam	1		
	A – LC-1025, LC-04-08	1	87000	
_	B – LC-1025-1, LC-09-12	1	87001	
-	C – LCE-1058, , LCE-13-16	1	87002	
-	D – LCE-1058-1, LCE-17-22	1	87003	
-	E – LCE-1058-2, LCE-13-24	1	87004	
T	rim – Water			
-	A – LC-1006, LC-04-06	1	87030	
-	B – LC-1006-1, LC-07-08	1	87031	
-	C – LC-1006-2, LC-09-12	1	87032	
	D – LCE-1057, LCE-14-18	1	87033	
-	E – LCE-1057-1, LCE-19-24	1	87034	
	ontrols		00540	
-	Water – LC-1075	1	88510	
-	Steam – LC-1033 – L404A	1	88511	
<u> </u>	Steam – LC-1032 – PA404A	1	88512	
Damper Assembly				
<b>—</b>				
-	A – 14" – S5007-3 B – 16" – S5007-4	1	90523 90524	

Parts To Your Door Repair Parts Trade Price List (R-23) – Effective June 1, 2023



Peerless<sup>®</sup> Series TCI/™





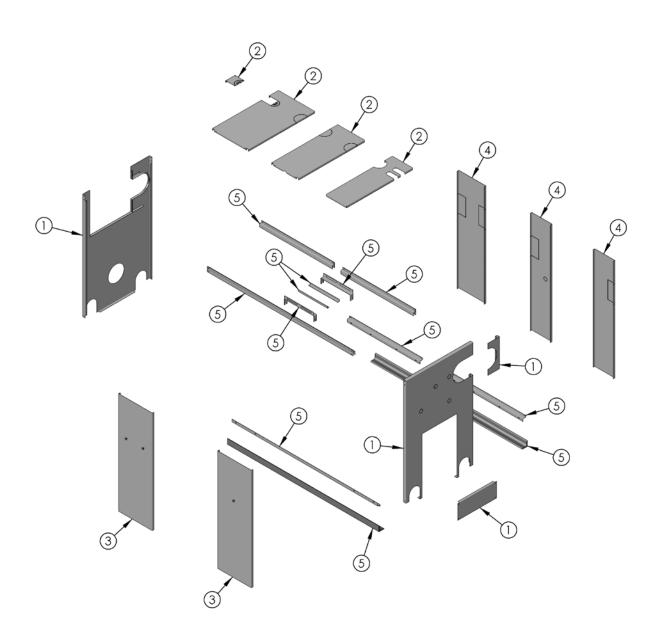
# Peerless<sup>®</sup> Series TCI/

Description         Quantity Required         Stock Code           1         Front Section         1         76014           -         Intermediate Section         -         76002           2         Intermediate Section w/ Heater Connection         -         76003           5         Back Section w/ Supply Connection         1         76015           Flue Collector Assembly includes: Flue Collector, Slide Damper and Angle Bracket         76060           9         Flue Collector Assembly (4-6 section)         1         76061           Flue Collector Assembly (9-13 section)         1         76061           Flue Collector Assembly (9-13 section)         1         76061           10         Slide Damper Only - OBSOLETE         -         N/A           11         16" to 18" Increaser (17-18 section)         1         76075           13         Tankless Coil Cover Plate Assembly         -         76075           13         Tankless Coil Cover Plate Assembly         -         76075           13         Tankless Coil (8 GPM)         -         76075           14         Cleanout Cover Plate Assembly         -         CF           15         Cleanout Cover Plate Masher         -         CF           16	_			
Intermediate Section         -         76002           2         Intermediate Section w/ Heater Connection         -         76003           3         Back Section w/ Supply Connection         -         76003           5         Back Section         1         76015           Flue Collector Assembly includes: Flue Collector, Slide Damper and Angle Bracket           9         Flue Collector Assembly (4-6 section)         1         76061           Flue Collector Assembly (7-8 section)         1         76063           10         Slide Damper Only - OBSOLETE         -         N/A           11         16" to 18" Increaser (17-18 section)         1         76064           12         Tankless Coil Cover Plate Assembly         -         76075           13         Tankless Coil Cover Plate Assembly         -         76073           Cleanout Cover Plate Assembly           15         Cleanout Cover Plate Assembly         -         76073           16         Cleanout Cover Plate Assembly         -         CF           17         Cleanout Cover Plate Assembly         -         CF           18         Cleanout Cover Plate Assembly - Must Order 20 to 27: Burner Mounting Plate, Observation Port Glass and Cover           18         <		Description	-	
Intermediate Section w/ Heater         -         76004           2         Intermediate Section w/ Supply Connection         -         76003           5         Back Section         1         76015           Flue Collector Assembly includes: Flue Collector, Slide Damper and Angle Bracket           9         Flue Collector Assembly (4-6 section)         1         76061           9         Flue Collector Assembly (7-8 section)         1         76063           10         Slide Damper Only - OBSOLETE         -         N/A           11         16" to 18" Increaser (17-18 section)         1         76064           12         Tankless Coil Cover Plate Assembly         -         76075           13         Tankless Coil Cover Plate Gasket         -         74019           13A         Tankless Coil (6 GPM)         -         76073           15         Cleanout Cover Plate Assembly         -         07777           16         Cleanout Cover Plate Assembly -         0777           18         Cleanout Cover Plate Nather         -         CF           17         Cleanout Cover Plate Masher         -         CF           18         Cleanout Cover Plate Assembly - Must Order 20 to 27:         Burner Mounting Plate - 7-3/4" <td< td=""><td>1</td><td>Front Section</td><td>1</td><td>76014</td></td<>	1	Front Section	1	76014
2         Connection         -         76004           4         Intermediate Section w/ Supply Connection         -         76003           5         Back Section         1         76015           Flue Collector Assembly includes: Flue Collector Assembly (4-6 section)         1         76060           9         Flue Collector Assembly (7-8 section)         1         76061           Flue Collector Assembly (14-18 section)         1         76063           10         Slide Damper Only - OBSOLETE         -         N/A           11         16" to 18" Increaser (17-18 section)         1         76063           12         Tankless Coil Cover Plate Assembly         -         76075           13         Tankless Coil Cover Plate Assembly         -         76073           Cleanout Cover Plate Assembly         -         76073           Cleanout Cover Plate Assembly         -         CF           17         Cleanout Cover Plate Assembly         -         CF           18         Cleanout Cover Plate Assembly         -         CF           18         Cleanout Cover Plate Assembly - Must Order 20 to 27:         Burner Mounting Plate - 7-3/4"         -         76023           20         Burner Mounting Plate - 8-1/2"         -	_	Intermediate Section	_	76002
4         Connection         1         76003           5         Back Section         1         76015           Flue Collector Assembly includes: Flue Collector, Slide Damper and Angle Bracket         1         76060           9         Flue Collector Assembly (7-8 section)         1         76061           Flue Collector Assembly (9-13 section)         1         76062           Flue Collector Assembly (14-18 section)         1         76063           10         Slide Damper Only - OBSOLETE         -         N/A           11         16" to 18" Increaser (17-18 section)         1         76064           12         Tankless Coil Cover Plate Assembly         -         76075           13         Tankless Coil Cover Plate Assembly         -         76073           Cleanout Cover Plate Assembly           15         Cleanout Cover Plate Assembly         -         76073           16         Cleanout Cover Plate Assembly         -         CF           17         Cleanout Cover Plate Assembly         -         CF           18         Cleanout Cover Plate Masher         -         CF           18         Cleanout Cover Plate Assembly - Must Order 20 to 27:         Burner Mounting Plate - 0'Se         Burner Mounting Plate - 7:3/4"	2		_	76004
IntervalIntervalFlue Collector Assembly includes: Flue Collector Assembly (4-6 section)1760709Flue Collector Assembly (4-6 section)176060Flue Collector Assembly (7-8 section)176061Flue Collector Assembly (9-13 section)176062Flue Collector Assembly (14-18 section)17606310Slide Damper Only - OBSOLETE-N/A1116" to 18" Increaser (17-18 section)17607513Tankless Coil Cover Plate Assembly-7607513Tankless Coil Cover Plate Assembly-76073Cleanout Cover Plate Assembly-76073Cleanout Cover Plate Assembly-76073Cleanout Cover Plate Assembly-9077716Cleanout Cover Plate Masher-CFBurner Mounting Plate Assembly - Must Order 20 to 27: Burner Mounting Plate Assembly - Must Order 20 to 27: Burner Mounting Plate - 7-3/4"-76028Burner Mounting Plate - 7-3/4"-76022	4		-	76003
Flue Collector, Silde Damper and Angle Bracket           9         Flue Collector Assembly (4-6 section)         1         76060           Flue Collector Assembly (7-8 section)         1         76061           Flue Collector Assembly (9-13 section)         1         76062           Flue Collector Assembly (9-13 section)         1         76063           10         Slide Damper Only - OBSOLETE         -         N/A           11         16" to 18" Increaser (17-18 section)         1         76064           12         Tankless Coil Cover Plate Assembly         -         76075           13         Tankless Coil Cover Plate Gasket         -         74019           13A         Tankless Coil (8 GPM)         -         76073           Cleanout Cover Plate Assembly           15         Cleanout Cover Plate Assembly         -         90777           16         Cleanout Cover Plate Mater         -         CF           17         Cleanout Cover Plate Mater         -         CF           18         Cleanout Cover Plate Masher         -         CF           18         Cleanout Cover Plate Assembly - Must Order 20 to 27:         Burner Mounting Plate - 7-3/4"         -         76023           20         Burner	5	Back Section	1	76015
PFlue Collector Assembly (7-8 section)176061Flue Collector Assembly (9-13 section)176062Flue Collector Assembly (14-18 section)17606310Slide Damper Only - OBSOLETE-N/A1116" to 18" Increaser (17-18 section)17606412Tankless Coil Cover Plate Assembly-7607513Tankless Coil Cover Plate Gasket-7401913ATankless Coil (8 GPM)-76073Cleanout Cover Plate Assembly15Cleanout Cover Plate Assembly-16Cleanout Cover Plate Assembly-077716Cleanout Cover Plate Nut-CF17Cleanout Cover Plate Nut-CF18Cleanout Cover Plate Assembly - Must Order 20 to 27: Burner Mounting Plate , Observation Port Glass and Cover20Burner Mounting Plate – 7-3/4"-7602320Burner Mounting Plate – 9"-7602321Burner Mounting Plate – 12-1/2"-76025Burner Mounting Plate – 10-1/4" (STD)-76022-Burner Mounting Plate – 12-1/2"-76022-Burner Insulating Block17602-Burner Insulating Block Hardware19071722Observation Glass Gasket1765024Observation Glass Gasket1765126Observation Glass Gasket1765126Observation Cover Plate17651 <td></td> <td></td> <td>Bracket</td> <td></td>			Bracket	
9         Flue Collector Assembly (9-13 section)         1         76062           Flue Collector Assembly (14-18 section)         1         76063           10         Slide Damper Only - OBSOLETE         -         N/A           11         16" to 18" Increaser (17-18 section)         1         76064           12         Tankless Coil Cover Plate Assembly         -         76075           13         Tankless Coil Cover Plate Assembly         -         76073           Cleanout Cover Plate Assembly         -         76073           Cleanout Cover Plate Assembly         -         76073           15         Cleanout Cover Plate Assembly         -         90777           16         Cleanout Cover Plate Assembly         -         CF           17         Cleanout Cover Plate Nut         -         CF           18         Cleanout Cover Plate Washer         -         CF           18         Cleanout Cover Plate Observation Port Glass and Cover         -         76028           Burner Mounting Plate - 7-3/4"         -         76028         -           Burner Mounting Plate - 9"         -         76027         -           Burner Mounting Plate - 12-1/2"         -         760225         -         Burner Mounting		Flue Collector Assembly (4-6 section)	1	76060
Flue Collector Assembly (9-13 section)         1         76062           Flue Collector Assembly (14-18 section)         1         76063           10         Slide Damper Only - OBSOLETE         -         N/A           11         16" to 18" Increaser (17-18 section)         1         76064           12         Tankless Coil Cover Plate Assembly         -         76075           13         Tankless Coil Cover Plate Assembly         -         76073           Cleanout Cover Plate Assembly           15         Cleanout Cover Plate Assembly         -         90777           16         Cleanout Cover Plate Nat         -         CF           17         Cleanout Cover Plate Nat         -         CF           18         Cleanout Cover Plate Nat         -         CF           18         Cleanout Cover Plate Masher         -         CF           18         Cleanout Cover Plate Assembly - Must Order 20 to 27:         Burner Mounting Plate, Observation Port Glass and Cover           18         Burner Mounting Plate - 7-3/4"         -         76023           20         Burner Mounting Plate - 10-1/4" (STD)         -         76027           Burner Mounting Plate - 12-1/2"         -         76022         -           <		Flue Collector Assembly (7-8 section)	1	76061
10         Slide Damper Only - OBSOLETE         -         N/A           11         16" to 18" Increaser (17-18 section)         1         76064           12         Tankless Coil Cover Plate Assembly         -         76075           13         Tankless Coil Cover Plate Gasket         -         74019           13A         Tankless Coil (8 GPM)         -         76073           Cleanout Cover Plate Assembly           15         Cleanout Cover Plate Assembly         -         90777           16         Cleanout Cover Plate Masembly         -         CF           17         Cleanout Cover Plate Maser         -         CF           18         Cleanout Cover Plate Washer         -         CF           18         Cleanout Cover Plate Assembly - Must Order 20 to 27: Burner Mounting Plate, Observation Port Glass and Cover         -           20         Burner Mounting Plate - 7-3/4"         -         76023           20         Burner Mounting Plate - 9"         -         76023           20         Burner Mounting Plate - 12-1/2"         -         76022           -         Burner Mounting Plate - 12-1/2"         -         76022           -         Burner Mounting Plate Hardware         1         90712 <td>9</td> <td>Flue Collector Assembly (9-13 section)</td> <td>1</td> <td>76062</td>	9	Flue Collector Assembly (9-13 section)	1	76062
Instruction         Increaser (17-18 section)         1         76064           11         16" to 18" Increaser (17-18 section)         1         76075           13         Tankless Coil Cover Plate Assembly         -         76075           13         Tankless Coil Cover Plate Assembly         -         76073           Cleanout Cover Plate Assembly         -         76073           Cleanout Cover Plate Assembly         -         76073           15         Cleanout Cover Plate Assembly         -         90777           16         Cleanout Cover Plate Bolts         -         CF           17         Cleanout Cover Plate Nut         -         CF           18         Cleanout Cover Plate Nut         -         CF           18         Cleanout Cover Plate Assembly - Must Order 20 to 27: Burner Mounting Plate, Observation Port Glass and Cover         P           8         Burner Mounting Plate - 7-3/4"         -         76028           8         Burner Mounting Plate - 9"         -         76027           8         Burner Mounting Plate - 10-1/4" (STD)         -         76022           9         Burner Mounting Plate Hardware         1         90712           21         Burner Insulating Block         1         7602		Flue Collector Assembly (14-18 section)	1	76063
12         Tankless Coil Cover Plate Assembly         -         76075           13         Tankless Coil Cover Plate Gasket         -         74019           13A         Tankless Coil (8 GPM)         -         76073           Cleanout Cover Plate Assembly           15         Cleanout Cover Plate Assembly         -         90777           16         Cleanout Cover Plate Bolts         -         CF           17         Cleanout Cover Plate Nut         -         CF           18         Cleanout Cover Plate Nut         -         CF           18         Cleanout Cover Plate Masher         -         CF           18         Cleanout Cover Plate Masher         -         CF           18         Cleanout Cover Plate Masher         -         CF           18         Cleanout Cover Plate Assembly - Must Order 20 to 27: Burner Mounting Plate, Observation Port Glass and Cover         76023           20         Burner Mounting Plate - 7-3/4"         -         76023           20         Burner Mounting Plate - 9"         -         76025           Burner Mounting Plate - 10-1/4" (STD)         -         76022           1         Burner Mounting Plate Hardware         1         90712           21	10	Slide Damper Only - OBSOLETE	_	N/A
13Tankless Coil Cover Plate Gasket-7401913ATankless Coil (8 GPM)-76073Cleanout Cover Plate Assembly15Cleanout Cover Plate Assembly w/ rope seal and hardware-9077716Cleanout Cover Plate Bolts-CF17Cleanout Cover Plate Nut-CF18Cleanout Cover Plate Washer-CF18Cleanout Cover Plate Washer-CF18Cleanout Cover Plate, Observation Port Glass and CoverBurner Mounting Plate, Observation Port Glass and Cover20Burner Mounting Plate - 7-3/4"-7602320Burner Mounting Plate - 8-1/2"-7602320Burner Mounting Plate - 9"-76027Burner Mounting Plate - 10-1/4" (STD)-76022-Burner Mounting Plate - 12-1/2"-76022-Burner Insulating Block176029-Burner Insulating Block Hardware19071722Observation Glass Gasket1765024Observation Glass Gasket1765025Observation Glass Retainer1765126Observation Cover Plate17677	11	16" to 18" Increaser (17-18 section)	1	76064
13ATankless Coil (8 GPM)–76073Cleanout Cover Plate Assembly15Cleanout Cover Plate Assembly w/ rope seal and hardware–9077716Cleanout Cover Plate Bolts–CF17Cleanout Cover Plate Nut–CF18Cleanout Cover Plate Washer–CF18Cleanout Cover Plate Washer–CF18Cleanout Cover Plate Assembly – Must Order 20 to 27: Burner Mounting Plate, Observation Port Glass and Cover20Burner Mounting Plate – 7-3/4"–21Burner Mounting Plate – 8-1/2"–22Burner Mounting Plate – 10-1/4" (STD)–23Burner Mounting Plate – 12-1/2"–24Burner Insulating Block125Observation Glass Gasket126Observation Glass Retainer127Observation Cover Plate126Observation Cover Plate1	12	Tankless Coil Cover Plate Assembly	_	76075
Cleanout Cover Plate Assembly15Cleanout Cover Plate Assembly w/ rope seal and hardware–9077716Cleanout Cover Plate Bolts–CF17Cleanout Cover Plate Nut–CF18Cleanout Cover Plate Washer–CF18Cleanout Cover Plate Washer–CFBurner Mounting Plate Assembly – Must Order 20 to 27: Burner Mounting Plate, Observation Port Glass and Cover20Burner Mounting Plate – 7-3/4"–7602320Burner Mounting Plate – 8-1/2"–7602320Burner Mounting Plate – 9"–76027Burner Mounting Plate – 10-1/4" (STD)–76025Burner Mounting Plate – 12-1/2"–76022-Burner Mounting Plate Hardware19071221Burner Insulating Block176029-Burner Insulating Block Hardware19071722Observation Glass Gasket1764823Observation Glass Gasket1764925Observation Glass Retainer1765126Observation Cover Plate17677	13	Tankless Coil Cover Plate Gasket	_	74019
15Cleanout Cover Plate Assembly w/ rope seal and hardware-9077716Cleanout Cover Plate Bolts-CF17Cleanout Cover Plate Nut-CF18Cleanout Cover Plate Washer-CFBurner Mounting Plate Assembly - Must Order 20 to 27: Burner Mounting Plate, Observation Port Glass and Cover20Burner Mounting Plate - 7-3/4"-7602320Burner Mounting Plate - 8-1/2"-7602320Burner Mounting Plate - 9"-76025Burner Mounting Plate - 10-1/4" (STD)-76025Burner Mounting Plate - 12-1/2"-76022-Burner Mounting Plate Hardware19071221Burner Insulating Block176029-Burner Insulating Block Hardware19071722Observation Glass Gasket1764823Observation Glass Gasket1764925Observation Glass Retainer1765126Observation Cover Plate17677	13A	Tankless Coil (8 GPM)	_	76073
15w/ rope seal and hardware-9077716Cleanout Cover Plate Bolts-CF17Cleanout Cover Plate Nut-CF18Cleanout Cover Plate Washer-CF18Cleanout Cover Plate Washer-CFBurner Mounting Plate Assembly – Must Order 20 to 27: Burner Mounting Plate, Observation Port Glass and Cover20Burner Mounting Plate – 7-3/4"-76028Burner Mounting Plate – 8-1/2"-7602320Burner Mounting Plate – 9"-76027Burner Mounting Plate – 10-1/4" (STD)-76025Burner Mounting Plate – 12-1/2"-76022-Burner Mounting Plate Hardware19071221Burner Insulating Block176029-Burner Insulating Block Hardware19071722Observation Glass Gasket1764823Observation Glass Gasket1764925Observation Glass Retainer1765126Observation Cover Plate17677	С	leanout Cover Plate Assembly		
17Cleanout Cover Plate Nut-CF18Cleanout Cover Plate Nut-CF18Cleanout Cover Plate Washer-CFBurner Mounting Plate Assembly – Must Order 20 to 27: Burner Mounting Plate, Observation Port Glass and CoveraBurner Mounting Plate, Observation Port Glass and CoveraBurner Mounting Plate – 7-3/4"-a76028Burner Mounting Plate – 8-1/2"-burner Mounting Plate – 9"-burner Mounting Plate – 9"-Burner Mounting Plate – 10-1/4" (STD)-burner Mounting Plate – 12-1/2"-burner Mounting Plate – 12-1/2"-burner Mounting Plate Hardware19071290712cBurner Insulating Block1cObservation Glass Only1cObservation Glass Gasket1c0bservation Glass Retainer1cObservation Glass Retainer1cObservation Cover Plate1	15		_	90777
18Cleanout Cover Plate Washer-CFBurner Mounting Plate Assembly – Must Order 20 to 27: Burner Mounting Plate, Observation Port Glass and Cover8Burner Mounting Plate, Observation Port Glass and Cover8Burner Mounting Plate – 7-3/4"-760289Burner Mounting Plate – 8-1/2"-7602320Burner Mounting Plate – 9"-76027Burner Mounting Plate – 9"-76025Burner Mounting Plate – 10-1/4" (STD)-76025Burner Mounting Plate – 12-1/2"-76022-Burner Mounting Plate Hardware19071221Burner Insulating Block176029-Burner Insulating Block Hardware19071722Observation Glass Only1764823Observation Glass Gasket1765024Observation Glass Retainer1765126Observation Cover Plate17677	16	Cleanout Cover Plate Bolts	_	CF
Burner Mounting Plate Assembly – Must Order 20 to 27: Burner Mounting Plate, Observation Port Glass and Cover8Burner Mounting Plate, Observation Port Glass and Cover9Burner Mounting Plate – 7-3/4" – 7602320Burner Mounting Plate – 8-1/2" – 760279Burner Mounting Plate – 9" – 760259Burner Mounting Plate – 10-1/4" (STD) – 760259Burner Mounting Plate – 12-1/2" – 760229Burner Mounting Plate – 12-1/2" – 760229Burner Mounting Plate Hardware19071221Burner Insulating Block1760299Burner Insulating Block Hardware19071722Observation Glass Only23Observation Glass Gasket24Observation Glass Gasket25Observation Glass Retainer26Observation Cover Plate17677	17	Cleanout Cover Plate Nut	-	CF
Burner Mounting Plate, Observation Port Glass and CoverBurner Mounting Plate – 7-3/4"–76028Burner Mounting Plate – 8-1/2"–76023Burner Mounting Plate – 9"–76027Burner Mounting Plate – 9"–76025Burner Mounting Plate – 10-1/4" (STD)–76025Burner Mounting Plate – 12-1/2"–76022-Burner Mounting Plate Hardware19071221Burner Insulating Block176029-Burner Insulating Block Hardware19071722Observation Glass Only1764823Observation Glass Gasket1765024Observation Glass Retainer1765126Observation Cover Plate17677	18	Cleanout Cover Plate Washer	_	CF
Burner Mounting Plate – 8-1/2"         –         76023           20         Burner Mounting Plate – 9"         –         76027           Burner Mounting Plate – 10-1/4" (STD)         –         76025           Burner Mounting Plate – 10-1/4" (STD)         –         76022           Burner Mounting Plate – 12-1/2"         –         76022           Burner Mounting Plate Hardware         1         90712           21         Burner Insulating Block         1         76029           Burner Insulating Block         1         7648           23         Observation Glass Only         1         7648           23         Observation Glass Gasket         1         7649           25         Observation Glass Retainer         1         7651           26         Observation Cover Plate         1         7677				
20Burner Mounting Plate – 9"–76027Burner Mounting Plate – 10-1/4" (STD)–76025Burner Mounting Plate – 12-1/2"–76022-Burner Mounting Plate Hardware19071221Burner Insulating Block176029-Burner Insulating Block Hardware19071722Observation Glass Only1764823Observation Glass Gasket1765024Observation Glass Retainer1765126Observation Cover Plate17677		Burner Mounting Plate – 7-3/4"	_	76028
Burner Mounting Plate – 10-1/4" (STD)-76025Burner Mounting Plate – 12-1/2"-76022-Burner Mounting Plate Hardware19071221Burner Insulating Block176029-Burner Insulating Block Hardware19071722Observation Glass Only1764823Observation Glass Gasket1765024Observation Glass Retainer1765126Observation Cover Plate17677		Burner Mounting Plate – 8-1/2"	_	76023
Burner Mounting Plate – 12-1/2"–76022-Burner Mounting Plate Hardware19071221Burner Insulating Block176029-Burner Insulating Block Hardware19071722Observation Glass Only1764823Observation Glass Gasket1765024Observation Glass Retainer1764925Observation Cover Plate17677	20	Burner Mounting Plate – 9"	_	76027
-Burner Mounting Plate Hardware19071221Burner Insulating Block176029-Burner Insulating Block Hardware19071722Observation Glass Only1764823Observation Glass Gasket1765024Observation Glass Gasket1764925Observation Glass Retainer1765126Observation Cover Plate17677		Burner Mounting Plate – 10-1/4" (STD)	_	76025
21Burner Insulating Block176029-Burner Insulating Block Hardware19071722Observation Glass Only1764823Observation Glass Gasket1765024Observation Glass Gasket1764925Observation Glass Retainer1765126Observation Cover Plate17677		Burner Mounting Plate – 12-1/2"	_	76022
-Burner Insulating Block Hardware19071722Observation Glass Only1764823Observation Glass Gasket1765024Observation Glass Gasket1764925Observation Glass Retainer1765126Observation Cover Plate17677	-	Burner Mounting Plate Hardware	1	90712
22Observation Glass Only1764823Observation Glass Gasket1765024Observation Glass Gasket1764925Observation Glass Retainer1765126Observation Cover Plate17677	21	Burner Insulating Block	1	76029
23Observation Glass Gasket1765024Observation Glass Gasket1764925Observation Glass Retainer1765126Observation Cover Plate17677	-	Burner Insulating Block Hardware	1	90717
24Observation Glass Gasket1764925Observation Glass Retainer1765126Observation Cover Plate17677	22	Observation Glass Only	1	7648
25Observation Glass Retainer1765126Observation Cover Plate17677	23	Observation Glass Gasket	1	7650
26   Observation Cover Plate   1   7677	24	Observation Glass Gasket	1	7649
	25	Observation Glass Retainer	1	7651
27 Rope Seal (3/8" x 7' long) 7 ft 55521	26	Observation Cover Plate	1	7677
	27	Rope Seal (3/8" x 7' long)	7 ft	55521

	Description	Quantity Required	Stock Code
	Graphite Port Connector A (Single set)	1	7655
28	Graphite Port Connector A (3 sets)	1	76053
& 29	Graphite Port Connector B (4 sets)	1	76054
	Graphite Port Connector C (5 sets)	1	76055
-	Rope Seal (1/2" x 12-1/2' long) Between Sections	12.5 ft	7964
33	5/8" x 11" Draw Rod	4	7621
34	5/8" Hex Nuts	8	51567
35	5/8" Washer	8	7289
-	Spray Adhesive	1	55485
36	Rear Observation Port Assembly	1	7632
s	team Trim and Controls		
37	3-1/2" Steam Gauge w/ Internal Siphon	1	51769
38	11" Gauge Glass Set	1	50521
	1-1/4" Safety Relief Valve 15 PSI (4-5 Section)	1	50508
	1-1/2" Safety Relief Valve 15 PSI (6-7 Section)	1	50509
39	2"Safety Relief Valve 15 PSI (8-10 Section)	1	50503
55	2-1/2" Safety Relief Valve 15 PSI (11-13 Section)	1	50504
	3"Safety Relief Valve 15 PSI (14-16 Section)	1	50505
	2-1/2" Safety Relief Valve 15 PSI (17-18 Section)	1	50511
40	PA404A Operating Control	1	50549
41	L404C Limit Control	1	50681
v	later Trim and Controls		
42	Pressure/Temperature Gauge	1	55737
-	3/4" – 30 PSI Water Relief Valve (4 Section)	1	51300
39	1"– 30 PSI Water Relief Valve (4-6 Section)	1	51301
-	1-1/4" – 30 PSI Water Relief Valve (7-10 Section)	1	51302
-	1-1/2" – 30 PSI Water Relief Valve (11-14 Section)	1	51303
_	1-1/2"– 40 PSI Water Relief Valve (15-18 Section)	1	6899
44	L4006A Operating Control	1	51702
45	L4006E Limit Control	1	50570
_	Balanced Temperature Return Cover Plate (Steam	1	76091
A	ssembly Kit		
-	Assembly Kit A 4 Section	1	76156
-	Assembly Kit B 5 Section	1	76157
-	Assembly Kit C 6 Section	1	76158



Peerless<sup>®</sup> Series TCI/™



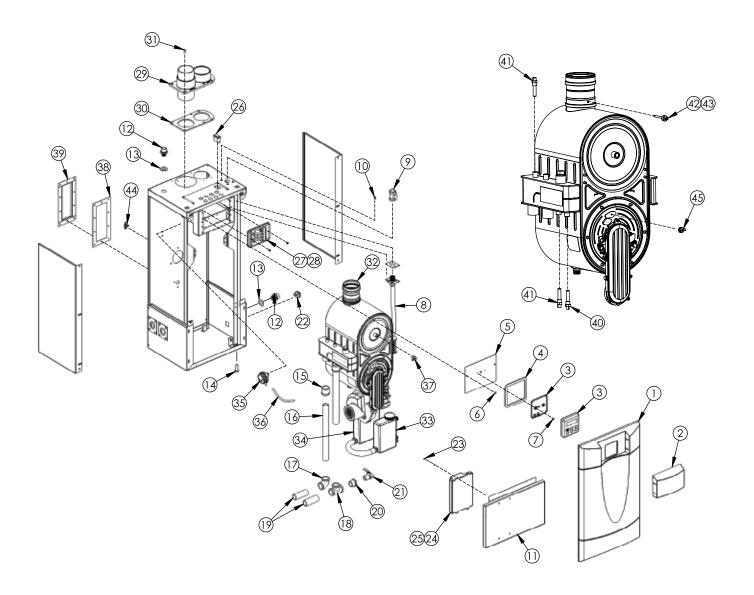




	Description	Quantity Required	Stock Code
1	Front/Rear panel – All Sizes	-	76100
2	CTN Top Panels – TCII-04	-	76104
2	CTN Top Panels – TCII-05	-	76105
2	CTN Top Panels – TCII-06	-	76106
2	CTN Top Panels – TCII-07	-	76107
2	CTN Top Panels – TCII-08	-	76108
2	CTN Top Panels – TCII-09	-	76109
2	CTN Top Panels – TCII-10	-	76110
2	CTN Top Panels – TCII-1 1	-	76111
2	CTN Top Panels – TCII-12	-	76112
2	CTN Top Panels – TCII-13	-	76113
2	CTN Top Panels – TCII-14	-	76114
2	CTN Top Panels – TCII-15	-	76115
2	CTN Top Panels – TCII-16	-	76116
2	CTN Top Panels – TCII-17	_	76117
2	CTN Top Panels – TCII-18	_	76118
3 & 4	Left/Right Panels – TCII-04	_	76119
3 & 4	Left/Right Panels – TCII-05	_	76120
3 & 4	Left/Right Panels – TCII-06	_	76121
3 & 4	Left/Right Panels – TCII-07	_	76122
3 & 4	Left/Right Panels – TCII-08	_	76123
3 & 4	Left/Right Panels – TCII-09	_	76124
3 & 4	Left/Right Panels – TCII-10	_	76125
3 & 4	Left/Right Panels – TCII-11	_	76126
3 & 4	Left/Right Panels – TCII-12	_	76127
3	Left Side Panels – TCII-13	_	76128
3	Left Side Panels – TCII-14	_	76129
3	Left Side Panels – TCII-15	_	76130
3	Left Side Panels – TCII-16	_	76131
3	Left Side Panels – TCII-17	_	76132
3	Left Side Panels – TCII-18	_	76133
4	Right Side Panels – TCII-13	_	76134
4	Right Side Panels – TCII-14	_	76135
4	Right Side Panels – TCII-15	_	76136
4	Right Side Panels – TCII-16	_	76137
4	Right Side Panels – TCII-17	_	76138
4	Right Side Panels – TCII-18	_	76139
5	Jacket Channel Rails – TCII-04	_	76163
5	Jacket Channel Rails – TCII-05	_	76165
5	Jacket Channel Rails – TCII-06	_	76166
5	Jacket Channel Rails – TCII-07	_	76160
5	Jacket Channel Rails – TCII-08	_	76168
5	Jacket Channel Rails – TCII-09	_	76169
5	Jacket Channel Rails – TCII-10		76170
5	Jacket Channel Rails – TCII-1 1	_	76171
5	Jacket Channel Rails – TCII-12	_	76172
5	Jacket Channel Rails – TCII-13	_	76172
5	Jacket Channel Rails – TCII-14	_	76173
5	Jacket Channel Rails – TCII-15		76175
5	Jacket Channel Rails – TCII-16		76176
5	Jacket Channel Rails – TCII-17	_	76177
5	Jacket Channel Rails – TCII-17	-	76177
5		_	δ1101











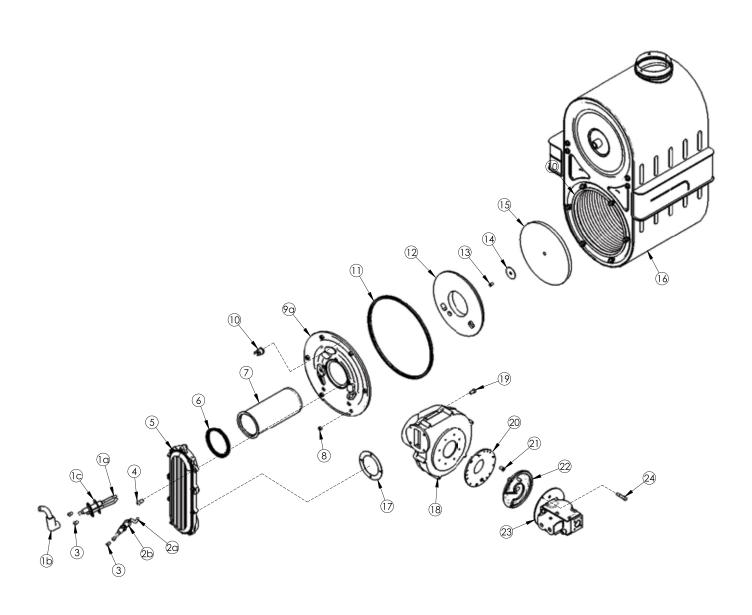
	Description	Quantity Required	Stock Code
1	Panel, Jacket Front Door, with Ball Studs	1	54256
2	Lens for Jacket Front Door	1	-
3	Display Module, 852RC 4 Wire, PFW200, See kit item 24	1	54646
3	Display Module, 852RC 4 Wire, PFW300, See kit item 24	1	54646
4	Gasket for Display Bracket	1	54513
5	Bracket for Display Module	1	PF2007-1
6	Hex Nut, #6-32 with Lock washer, (Local Hdwr Supply)	2	-
7	Screw, #6-32 x 1/2" LG Phillips Head, (Local Hdwr Supply)	2	-
8	Flexible Gas Line – 3/4" – PF-210 Low Pressure Kit	1	54497
	Flexible Gas Line – 3/4" – PF-399	1	54262
N/L	Gasket for Gas Line	1	-
9	Manual Shut-off Valve, 3/4" NPT , Full Port	1	54142
10	Screw, #10 x 1/2" LG Hex. Hd., (Local Hdwr Supply)	1	51805
11	Jacket, Lower Front Panel	2	-
12	Bulk Head Fitting for Condensate Hose	1	54140
N/L	Jacket Side Panel – PF-210	1	54244
	Jacket Side Panel – PF-399	1	54245
13	Gasket for Bulk Head Fitting	1	54134
14	Leg Leveler	4	5429
45	Coupling, 1" NPT Brass, (Local Hdwr Supply) – PF-200- 210	2	5534
15	Coupling, 1-1/2" NPT Brass, (Local Hdwr Supply) – PF-300-399	2	5551
16	Nipple, 1" NPT x 14" LG Brass , (Local Hdwr Supply) – PF-200- 210	2	5557
10	Nipple, 1-1/2" NPT x 14" LG Brass, (Local Hdwr Supply) – PF-300-399	2	5550
17	Elbow, 1" NPT Brass, (Local Hdwr Supply) – PF-200- 210	1	5558
17	Elbow, 1-1/2" NPT Brass, (Local Hdwr Supply) – PF-300-399	1	5553
18	Tee, 1" NPT Brass, (Local Hdwr Supply) – PF-200- 210	1	5537
10	Tee, 1-1/2" NPT Brass, (Local Hdwr Supply) – PF-300-399	1	5554
19	Nipple, 1" NPT x 3" Brass, (Local Hdwr Supply) – PF-200- 210	2	5559
10	Nipple, 1-1/2" NPT x 3" Brass, (Local Hdwr Supply) – PF-300-399	2	5552
20	Reducing Bushing, 1" x 3/4" NPT Brass, (Local Hdwr Supply) – PF-200- 210	1	_
20	Reducing Bushing, 1-1/2" x 3/4" NPT Brass, (Local Hdwr Supply) – PF-300-399	1	-
21	Shut-off Valve, 3/4" NPT Brass, (Local Hdwr Supply)	1	50764
N/L	Nipple, 3/4" NPT x 16" LG Brass, Replaced by 3/4 plug (BRS)	1	_
22	Convenience Outlet, (Local Hdwr Supply)	1	-
23	Hex. Nut, #8-32 with Lockwasher, (Local Hdwr Supply)	4	-
24	Display Module & Control Module Kit, 852MN – PF-200	1	54713
24	Display Module & Control Module Kit, 852MN – PF-300	1	54715
25	3.15A. 250V 5x20mm Slow-Blow Glass Fuse, (Local Hdwr Supply)	1	-
	Rocker Switch (20A,, 120 VAC, (Local	1	5701

	Description	Quantity Required	Stock Code
	Relay RIBMU1C, Obsolete	1	54549
	Pump Isolation Relay Module, RIBMU2C Obsolete	1	_
28	Pump Isolation Relay Module, Obsolete	1	-
	Pump Isolation Relay Module Kit, Includes harness	1	54610
N/S	10-Amp 125V 5x20mm Slow Blow Fuse, (Local Hdwr Supply)	4	-
29	Vent / Air Stub Adapter, 3" – PF-210	1	54293
	Vent / Air Stub Adapter, 4" – PF-399 Gasket, Vent Adapter, 3" – PF-50/210	1	54294 54133
30	Gasket, Vent Adapter, 3 – PF-30/210 Gasket, Vent Adapter, 4" – PF-399	1	54133
24	Screw, #10 x 3/4" LG Phillips Pan Hd.	-	
31	Type A Zinc, (Local Hdwr Supply) Heat Exchanger Outlet Collar, 3" –	6	5611
32	PF-210 Heat Exchanger Outlet Collar, 4" –	1	5531 5532
	PF-399	-	
33	Condensate Neutralizer Assembly	1	54204
34	Condensate Receiver Assembly Blocked Vent Switch Kit includes items	1	54259
35	36 & 37 1/4" ID Tubing x 12" Long, (Local Hdwr	1	54260
36	Supply) 90° Barbed Elbow Polyethylene	1	5697
37	Adapter Fitting,1/4 NPT X 1/4 Barb	1	5698
38	Gasket for Thermal Temperature	1	5698
39	Cover Plate for Thermal Temperature Limit	1	5532
40	Hi Limit Switch Tasseron TSDS950	1	54419
41	Supply/Return Sensor, 12kOhm Tasseron TSD00BS	2	54418
42	Grommet for Flue Sensor	1	54291
43	Flue Sensor, 12kOhm Tasseron TSDZ0B0	1	54209
44	Thermal Temperature Limit, 605 F	1	54475
N/S	Wiring Harness, Power (Right Terminal Block)	1	PF7022
N/S	Wiring Harness, Power (Right Terminal Block) used w/ 4 pole relay	1	54629
N/S	Wiring Harness, Control (Left Terminal Block)	1	PF7021
N/S	Wiring Harness, Gas Valve & Flame Sensor	1	PF7023
N/S	Wiring Harness, Ground Wire	1	PF7024
N/S	Push-on Terminal Block (Field Wiring) 10-pole	2	5450
N/S	Push-on Terminal Block (Field Wiring) 6-pole	2	5547
N/S	125 PSI Relief Valve Standard, (Local Hdwr Supply)	1	54274
N/S	Harness PF210/399 Split Sensor / Limit Adapter	1	54421
N/S	DHW Sensor, Optional ( PP Partner) 12kOhm Tasseron TSK1 0BH	1	54157
N/S	System Sensor, 12kOhm Tasseron TSA00BC	1	54156
	ptional items		
N/S	PFA-1 Interface Board Kit Consisting of: Adapter Interface Board PFA-1 ARGUS	1	54271
N/S	852IF-3R-0	1	54270
N/S	Low Voltage Stub Harness	1	PF7027
N/S	Line Voltage Stub Harness Analog Input Stub Harness	1	PF7028
N/S	(Rev 0 & 1) Obs 4/10	1	PF7031
N/S	ModBus Stub Harness iscellaneous	1	PF7030
		-	54040
N/S	4" 304 Stainless Steel Vent Screen	2	54213
	4" 304 Stainless Steel Vent Screen 0-200PSI/70-320°F 2-1/2 Round Gauge, Howe	2	54213 54275

Parts To Your Door Repair Parts Trade Price List (R-23) – Effective June 1, 2023



Peerless<sup>®</sup> PFW<sup>™</sup> Series





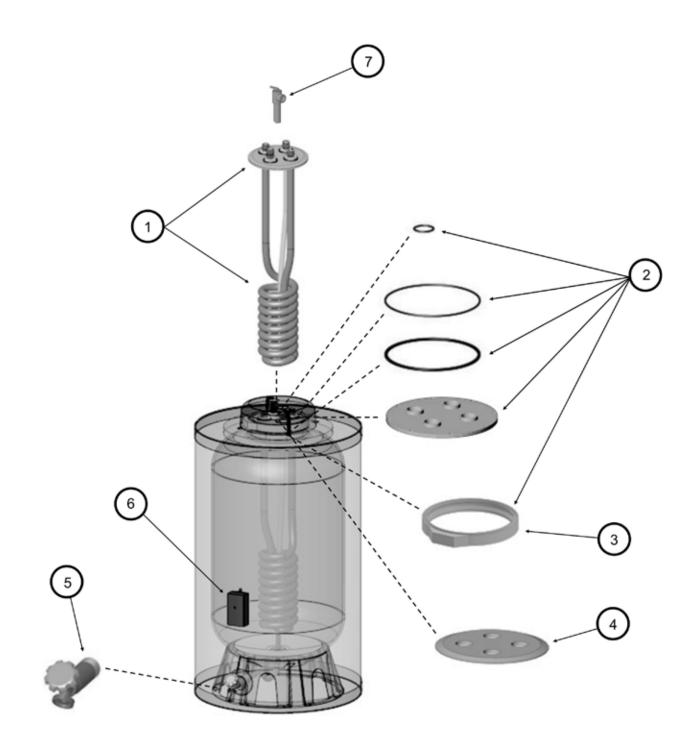


	Description	Quantity Required	Stock Code
1	Kit Igniter & Cable w/ Hardware, PF50/80/110/140	1	54246
1a	Igniter Only In Item 1	1	
1b	Igniter Cable In Item 1	1	
1c	Igniter Gasket In Item 1	1	
2	Flame Sensor w/ Gasket & Hardware	1	54247
2a	Flame Sensor Only In Item 2	1	
2b	Flame Sensor Gasket In item 2	1	
3	Screw, M4 x8mm, (Local Hew Supply)	4	_
4	Screw, M5.5 x 14mm, (Local Hew Supply)	5	_
6	Gasket, Channel to Burner	1	54186
	Burner – PF-210	1	54263
7	Burner – PF-399	1	54264
8	Nut, M6, 10MM Hex, (Local Hdwr Supply)	6	_
9	200 / 210 Combustion Chamber Cover Plate Kit, Current ,includes items # 8,10, 11& 12 w/ Hardware	1	54206
9a	Combustion Chamber Cover PF	1	54183
10	Thermal Tempeture Limit, 435F – Burner Plate	1	50045
N/L	Gasket, Glass Rope, (Must use Cover Plate Kit)	1	_
11	Gasket, Rubber	1	54187
12	Insulation, Combustion Chamber Cover Plate	1	54255
13	M4 X 8 MM SS Screw Target Wall, (Local Hdwr Supply)	1	_
14	Washer, M4, (Local Hdwr Supply)	1	-
15	Insulation, Target Wall	1	54185
16	Heat Exchanger – PF-200 - 210 (For Credit Referance Only)	1	5529
10	Heat Exchanger – PF-300 - PF-399 (For Credit Referance Only)	1	5530
17	Gasket, Blower to Channel	1	54122
10	Blower Kit, PF-200 - 210 w/ Restrictor	1	54258
18	Blower Kit, PF-300 - 399 w/ Restrictor	1	54257
19	M5-0.80 X 12MM Screw, (Local Hdwr Supply)	4	_
	Blower Adapter Plate – PF-210	1	5421
20	Blower Adapter Plate – PF-399	1	5610
21	M4 x 10mm Screw, (Local Hdwr Supply)	3	_
00	Swirl Plate – PF-210, Grey	1	54251
22	Swirl Plate – PF-399, Black	1	54252
00	Gas Valve – PF-210, includes item #22	1	54253
23	Gas Valve – PF-399, includes item #22	1	54254
24	Screw, M4 x 25mm,T20 Torx, PF-200 - 210 (Local Hdwr Supply)	3	_
25	Screw, M4 x 30mm, T20 Torx, PF-300, 399 (Local Hdwr Supply)	3	-

	Description	Quantity Required	Stock Code
3	DSPY PFW-200/399, Specify Unit Size	1	54646
N/S	SWITCH FLOW IFS01BR-1 , (Local Supplier)	1	29017
N/S	SENSOR IMMERSION 12K TSK10BH	1	54157
23	SRV CONBRACO 10-604-25 , (Local Supplier)	1	54274
N/S	GAGE T-P HOWE 0-200PSI/70-320F , (Local Supplier)	1	54275
6	NIPPLE 1 X 6 SCH40 BRS, PFW-200 , (Local Supplier)	2	5533
0	NIPPLE 1-1/2 NPT X 6 SCH40 BRS, PFW-399 , (Local Supplier)	2	5793
18	TEE 1 BRS, PFW-200 , (Local Supplier)	1	5537
10	TEE 1-1/2 BRS, PFW-399 , (Local Supplier)	1	5554
N/S	UNION THRD 1 NPT BRS, PFW-200 , (Local Supplier)	1	5565
11/5	UNION THRD 1-1/2 NPT BRS, PFW-399 , (Local Supplier)	1	5792
20	BUSHING HEX 1-1/2 NPT X 1 NPT, PFW-399 , (Local Supplier)	1	5791



Peerless<sup>®</sup> Partner<sup>®</sup> PV



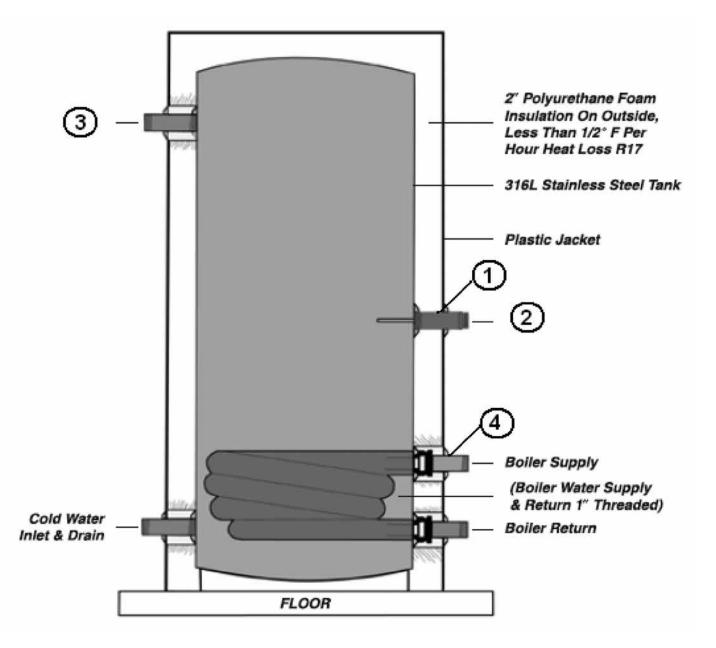


Peerless<sup>®</sup> Partner<sup>®</sup> PV

	Description	Quantity Required	Stock Code
	Coil Kit Partner PV40/60	1	51374
1	Coil Kit Partner PV80	1	51375
	Coil Kit Partner PV120	1	51376
2	Gasket Kit Partner PV40/60	1	51377
2	Gasket Kit Partner PV80/120	1	51378
3	V-Clamp Partner PV	1	51382
4	Coil Plate Partner PV 8.15" OD	1	51379
5	Drain Valve Partner PV 3/4" Nylon	1	51381
6	Electronic Temp CTRL Partner PV	1	51380
N/A	SRV Partner PV40/60 Watts 3/4 100XL-8 120210 0066110	1	N/A
N/A	SRV Partner PV80/120 Watts 3/4 40XL-8 150210 0156731	1	N/A
N/S	Sensor Kit with Instructions	1	51383



Peerless<sup>®</sup> Partner<sup>®</sup> PP





Peerless<sup>®</sup> Partner<sup>®</sup> PP

	Description	Quantity Required	Stock Code
1	Stainless Steel Well 1/2", Lg Shank, w/ 3/4" Bush. (obs2015), now welded	1	PMW3SENP
2	Limit Control (120°F-160°F, 15°F Diff)	1	51292
2	Limit Control (120°F-160°F, 15°F Diff)	1	51294
2a	Limit Control (80°F-180°F, 8°F Diff - 160°F Stop), Commercial Limit	1	51961
2b	DHW Sensor, Optional (PP Partner) 12kOhm Tasseron TSK1 0BH	1	54157
3	Temp. / Press. Relief Valve (100 MBH, 8" Element), (Local Supplier)	1	-
5	Temp. / Press. Relief Valve (200 MBH, 8" Element), (Local Supplier)	1	-
4	Domestic In / Out 3/4" X 3" Brass Nipple , (Local Supplier)	1	-

# Parts are available from your local PB Heat, LLC distributor or from Parts To Your Door

WWW.PARTSTOYOURDOOR.COM 610-916-5380 (PHONE) 610-916-8458 (FAX) SALES@PARTSTOYOURDOOR.COM



R-23 R0 Printed in U.S.A. ©2023 Parts To Your Door. All rights reserved.